

# **Basic Needs Security Among Washington College Students**

Washington Student Experience Survey: Findings Report January 2023





## **Washington Student Experience Survey: Findings Report**

#### **Contents:**

| Project Overview Survey Development Survey Administration Measuring Insecurity                                      |   |
|---|---|
|   | 1 |
| Participant Information Participating Institutions Population Demographics Respondent Characteristics               | + |
| Survey Findings Basic Needs Insecurity Rates Overall Rates Rates by Sector and Region Pates by Student Demographics | j |
| Rates by Student Demographics Other Basic Needs Childcare Access Healthcare Access Technology Access                |   |
| Resource Utilization 15   | 5 |
| Conclusion 17   | 7 |
| Appendix A: Full Survey Instrument  | 8 |
| Appendix B: Aggregate and Disaggregated Response Counts Basic Needs Items Demographic Items                         | 5 |

#### **About:**

The administration of the Washington Student Experience Survey and the development of this report were completed by staff at Western Washington University on behalf of the Washington Student Achievement Council. Questions about the survey or this report can be directed to <a href="mailto:amim@wsac.wa.gov">amim@wsac.wa.gov</a>.

**Lead Researcher, Lead Report Writer**: Matt Bryant, Western Washington University **Project Manager, Supporting Report Writer**: Ami Magisos, Washington Student Achievement Council

Suggested citation: Washington Student Achievement Council. (2023) Basic Needs Security Among Washington College Students. https://wsac.wa.gov/sites/default/files/2023.BasicNeedsReport

## **Basic Needs Security Among Washington College Students**

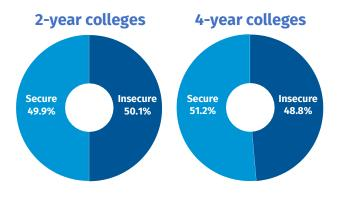
Washington Student Experience Survey: Executive Summary

In Fall 2022, students at **39 colleges and universities** across Washington State participated in a survey administered by Western Washington University in partnership with the Washington Student Achievement Council.

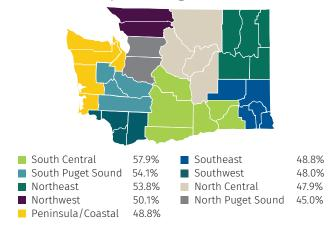
Over **9,700 students** responded to the survey, with broad representation: **45.3% students of color, 39.5% low-income students, and 51.8% first-generation students**. Responding students shared their experience.

## Nearly half of students (49.4%) experienced basic needs insecurity

Students at two-year and four-year colleges had **similar insecurity rates**, with 1 in 2 experiencing food and/or housing insecurity.



Students experienced high rates of basic needs insecurity **in all regions** of the state.



**Less than half** of students experiencing insecurity accessed basic needs support resources in the last 6 months:

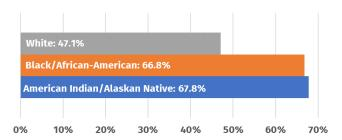
- 48.9% accessed public resources
- 33.77% accessed campus resources

Washington students struggled with **food and housing insecurity** at high rates:

- 4 out of 10 students (38.3%)
   experienced food insecurity in the last 30
   days
- 3 out of 10 students (34.2%) experienced housing insecurity in the last 12 months
- 1 out of 10 students (11.3%)
   experienced homelessness the last
   12 months

Some students experienced basic needs insecurity at higher rates than their peers:

 American Indian/Alaska Native and Black/African American students experienced significantly higher rates of insecurity than White students.



- Former foster youth had the highest rates of basic needs insecurity among all subpopulations:
  - 67.5% experienced food insecurity
  - 58.9% experienced housing insecurity
  - 23.7% experienced homelessness

## **Washington Student Experience Survey: Project Overview**

#### **Survey Development**

Why basic needs data? Sufficient food, safe and adequate housing, access to childcare and healthcare, and other basic needs are foundational for postsecondary students' stability, as well as success in their educational goals – yet unmet basic needs represent an increasing barrier to students' success and Washington's state goal of 70% postsecondary attainment. Recent research from The Hope Center at Temple University¹ shows that basic needs barriers are exacerbated by our current economic and public health crises and are impacting a growing population of students, particularly students of color and students with low incomes.

Washington has made some strides in recent years toward increasing awareness and state support of students' basic needs but has lacked state and regional information to drive larger-scale policies, programs, and investments to address the attainment barriers associated with basic needs insecurity. State and regional data on unmet basic needs can help Washington more effectively tackle basic needs barriers to postsecondary attainment by:

- Increasing awareness of the true scale of basic needs insecurity, particularly in communities and education sectors where it may be "invisible" or counter to popular perception.
- Pointing to disparate impacts in particular student populations through the lenses of student status, race/ethnicity, veteran, or employment status, etc.
- Serving as an advocacy tool for data-driven solutions on campus, regional, and state levels.

**To address this information gap**, in 2021 a statewide Basic Needs Data Work Group<sup>2</sup> proposed a coordinated basic needs survey across Washington higher education institutions. Facilitated by Washington Student Achievement Council, and with representatives from multiple community/technical colleges and baccalaureate institutions from across the state, the work group built consensus that critical basic needs data can drive change in institutions, regions, and the state.

Building on existing campus assessment efforts and national best practices, the Basic Needs Data Work Group spent over a year creating and piloting a data collection instrument and developing a plan for statewide implementation. The instrument, known as the Washington Student Experience Survey (WSES), was informed by The Hope Center #RealCollege survey and was designed to serve as a common survey for use across Washington state. The work group agreed on a limited set of questions focused on food security, housing security and homelessness, childcare access, healthcare access, technology access, and use of public and campus basic needs support resources. Additionally, demographics questions were included to be able to understand the prevalence of basic needs insecurity across different student populations, to better understand disparate impacts on specific student populations, and to see trends in basic needs insecurity over time. (See Appendix A for the full WSES instrument.)

https://hope.temple.edu/sites/hope/files/media/document/HopeSurveyReport2021.pdf

<sup>&</sup>lt;sup>1</sup> The Hope Center Survey 2021:

<sup>&</sup>lt;sup>2</sup> For more information about the Basic Needs Data Work Group:

#### **Survey Administration**

WSAC partnered with Western Washington University (WWU) to serve as Lead Partner Institution for administration, analysis, and reporting for the WSES. In addition to WWU, 38 colleges and universities across the state agreed to serve as participating institutions in the WSES (see Participating Institutions, page 4). WWU received IRB approval for administering the survey, analyzing the data, and reporting on the findings.

WWU administered the WSES instrument using the Qualtrics survey platform. The instrument was open for responses from 09/09/2022 until 11/30/2022. The survey was distributed via email using anonymous weblinks to current students enrolled in credit-bearing courses at the 39 participating institutions, including WWU (for more information see Participant Information, pages 4-5).

## **Measuring Insecurity**

**Food security**: Food security was assessed using the items from the 6-item Household Food Security Survey Module from the U.S. Department of Agriculture (USDA)<sup>3</sup>. These items assess access to food, quality of food available, and frequency of experiencing hunger (Appendix A, items 1-6). Food security for each respondent is assessed based on affirmative responses to these items: 0 affirmative responses indicate "high" food security, 1 affirmative response indicates "marginal" food security, 2-4 affirmative responses indicate "low" food security, and 5-6 affirmative responses indicate "very low" food security. Those with "low" and "very low" food security are considered to be "food insecure" (as per USDA guidance for the module). This rate has been calculated for respondents who answered all food insecurity items.

**Housing security:** Housing security was assessed using a modified item recommended by The Hope Center, which was adapted from the national Survey of Income and Program Participation (SIPP) Adult Well-Being Module<sup>4</sup>. This item assesses access and ability to pay for safe and reliable housing (Appendix A, item 8). Respondents who provided an affirmative response to parts 1-8 of this item are considered to be "housing insecure" (as per Hope Center guidance). This rate has been calculated for respondents who answered both housing items.

Homelessness: Homelessness was assessed using a modified item recommended by The Hope Center, which was developed based on the definition of homelessness in the McKinney Vento Homeless Assistance Act<sup>4</sup>. This item assesses where an individual has slept due to loss of housing, economic hardship, or similar reasons (Appendix A, item 9). Respondents who provided an affirmative response to parts 1-9 of this item are considered to be "homeless" (as per Hope Center guidance). This rate has been calculated for respondents who answered both housing items.

**Other basic needs:** Other areas of basic needs were assessed using items developed by the Basic Needs Data Work Group (see Appendix A for all items), including childcare access (item 22), healthcare access (items 10 and 11), and technology access (items 12 and 13).

3

<sup>&</sup>lt;sup>3</sup> For more information about the USDA module: <a href="https://www.ers.usda.gov/media/8282/short2012.pdf">https://www.ers.usda.gov/media/8282/short2012.pdf</a>

<sup>&</sup>lt;sup>4</sup> Guide to Assessing Basic Needs Insecurity in Higher Education: https://drive.google.com/file/d/1Zqm4P\_tPEUtKlGcZAGIIgHJj29kuNoOv/

## **Washington Student Experience Survey: Participant Information**

#### **Participating Institutions**

39 colleges and universities from across Washington state participated in the WSES, including all public baccalaureate institutions, the majority of community/technical colleges, and one independent institution. Participating institutions included:

Bellevue College

Bellingham Technical College Big Bend Community College

Cascadia College

**Central Washington University** 

Columbia Basin College

Eastern Washington University

**Everett Community College** 

Grays Harbor College

Green River College

Highline College

Lake Washington Institute of Technology

Lower Columbia College

North Seattle College

Olympic College

Peninsula College

Pierce College

Renton Technical College

Seattle Central College

Seattle University

**Shoreline Community College** 

South Puget Sound Community College

South Seattle College

Spokane Community College

Spokane Falls Community College

Tacoma Community College

The Evergreen State College

University of Washington - Bothell

University of Washington - Seattle

University of Washington - Tacoma

Walla Walla Community College

Washington State University - Everett

Washington State University - Global

Washington State University - Pullman

Washington State University - Spokane

Washington State University - Tri-Cities

Washington State University - Vancouver Western Washington University

Whatcom Community College

#### **Population Demographics**

Institutions solicited participation from all students enrolled in credit-bearing courses during Fall 2022<sup>5</sup>. In total, 246,409 students received an invitation to participate, including 121,474 students at two-year institutions and 124,935 students at four-year institutions. This group of students represents the population for this study. The demographic categories rates for this population are presented in Table 1 below (which excludes unknown categories).

|          |           |           |        | Table ' | 1. Popu      | lation R                   | ates by                           | Demogr | aphic Ca           | ategory                              |       |                                   |                  |                              |
|----------|-----------|-----------|--------|---------|--------------|----------------------------|-----------------------------------|--------|--------------------|--------------------------------------|-------|-----------------------------------|------------------|------------------------------|
| CATEGORY | Full-time | Part-time | Female | Male    | Other Gender | African American/<br>Black | American Indian/<br>Alaska Native | Asian  | Hispanic or Latinx | Pacific Islander/<br>Native Hawaiian | White | Two or more races/<br>ethnicities | First-generation | Pell-eligible/<br>low-income |
| RATE     | 69.3%     | 29.8%     | 55.5%  | 41.4%   | 3.1%         | 5.3%                       | 0.8%                              | 13.7%  | 11.6%              | 0.5%                                 | 45.4% | 11.1%                             | 30.8%            | 20.3%                        |

<sup>&</sup>lt;sup>5</sup> Excluding currently incarcerated students who were excluded from the IRB approval for this study.

#### **Respondent Characteristics**

In total, 9,771 students provided valid responses to the survey. This included 4,855 students at two-year institutions and 4,916 students at four-year institutions. This group of respondents represents the sample for this study. The demographic category rates for this sample are presented in Table 2 below (which excludes unknown categories).

|          |           |           |        | Tabl  | e 2. Sar     | nple Rat                   | tes by D                          | emograp | ohic Cat           | egory                                |       |                                   |                  |                              |
|----------|-----------|-----------|--------|-------|--------------|----------------------------|-----------------------------------|---------|--------------------|--------------------------------------|-------|-----------------------------------|------------------|------------------------------|
| CATEGORY | Full-time | Part-time | Female | Male  | Other Gender | African American/<br>Black | American Indian/<br>Alaska Native | Asian   | Hispanic or Latinx | Pacific Islander/<br>Native Hawaiian | White | Two or more races/<br>ethnicities | First-generation | Pell-eligible/<br>low-income |
| RATE     | 76.0%     | 23.9%     | 63.2%  | 29.7% | 5.8%         | 5.7%                       | 1.3%                              | 11.8%   | 10.3%              | 0.8%                                 | 54.7% | 9.0%                              | 51.8%            | 39.5%                        |

With 9,771 of 246,409 students responding to the survey, this provided an overall response rate of 3.97%. While seemingly low, this response rate is not atypical of this type of an opt-in survey administered without incentives. The opt-in survey style was selected by the Basic Needs Data Work Group in order to maximize the total number of responses and to ensure all current students had an opportunity to respond. While an opt-in survey does not allow for calculating a margin of error? for generalizing findings to the overall population, with such a large survey population, even a low response rate yields a robust sample. Additionally, efforts were made to minimize self-selection bias, including avoiding references to basic needs in the survey title and solicitation, avoiding the use of incentives, and ensuring consistent administration procedures. It is also worth noting that the rates of basic needs insecurity identified among WSES respondents are consistent with the most recent report from The Hope Center (the leading source for national higher education basic needs data), providing evidence for the accuracy of WSES findings (this is discussed further in the conclusion of this report). Nevertheless, readers are encouraged to use discretion in generalizing WSES findings, noting the differences in the composition of the sample relative to the overall population (as detailed in Tables 1 and 2 above).

<sup>&</sup>lt;sup>6</sup> Incentives were not provided for this survey for consistency of administration across institutions and to avoid potential response bias. The Hope Center notes, "Without providing incentives to students, such as a gift card, you should anticipate low response rates, from 5% to 10%." *Guide to Assessing Basic Needs Insecurity in Higher Education*, page 6: https://drive.google.com/file/d/1Zgm4P\_tPEUtKlGcZAGIlgHJi29kuNoOv/

<sup>&</sup>lt;sup>7</sup> Margin of error is a measure specific to probability sampling; opt-in surveying use non-probability sampling.

## **Washington Student Experience Survey: Survey Findings**

## **Basic Needs Insecurity Rates**

Using the measures for food security, housing security, and homelessness described in the Project Overview section, the responses to the Washington Student Experience Survey (WSES) were analyzed to determine rates for basic needs insecurity. Rates for the overall population are highlighted below, followed by rates by sector and region, and rates by student population. These rates are presented in detail in Tables 3 and 4 on Page 10.

#### **Rates Overall**

Across the state, students responding to the WSES reported significant levels of basic needs insecurity:

- One in every two students experienced basic needs insecurity. Overall, 49.4% of respondents experienced either food insecurity or housing insecurity.
- One in every three students experienced food insecurity. Overall, 38.3% of respondents experienced food insecurity in the last 30 days.
- One in every three students experienced housing insecurity. Overall, 34.2% of respondents experienced housing insecurity in the last 12 months.
- One in every four students experienced both food insecurity and housing insecurity. Overall, 23.5% of respondents experienced both food insecurity and housing insecurity.
- One in every ten students experienced homelessness. Overall, 11.3% of respondents experienced homelessness in the last 12 months.

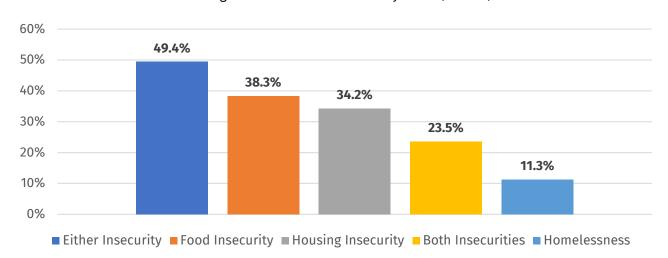


Figure 1. Basic Needs Insecurity Rates (Overall)

#### **Rates by Sector and Region**

Basic needs insecurity rates reported by WSES respondents were similar in both two-year and four-year institutions and in all regions across the state<sup>8</sup>.

• Students at two-year and four-year colleges experienced similar basic needs insecurity rates. Overall, 50.1% of respondents at two-year colleges and 48.8% of respondents at four-year colleges experienced either food insecurity or housing insecurity.

Figure 2. Basic Needs Insecurity Rates by Sector

#### Students at 2-year colleges:


# Secure 49.9% Insecure 50.1%

#### Students at 4-year colleges:



- Rates of food insecurity were comparable for students at two-year and four-year colleges.
   Overall, 39.1% of respondents at two-year colleges and 37.6% of respondents at four-year colleges experienced food insecurity.
- Students at two-year colleges experienced housing insecurity and homelessness at greater rates than students at four-year colleges. Overall, 37.6% of respondents at two-year colleges and experienced housing insecurity compared to 31.0% of respondents at four-year colleges; and 13.1% of respondents at two-year colleges experienced homelessness compared to 9.6% of respondents at four-year colleges.
- Students experienced high rates of basic needs insecurity in every region across the state. Though respondents from the South Central region had the highest insecurity rate at 57.9%, even respondents from the region with the lowest rate, North Puget Sound, still had an insecurity rate of 45.0%.

Figure 3. Basic Needs Insecurity Rates by Region



<sup>&</sup>lt;sup>8</sup> Basic Needs Insecurity Rates by Sector and Region are presented in detail in Table 3 on page 10.

#### **Rates by Student Demographics**

Significant disparities in basic needs security were present for WSES respondents based on gender, race/ethnicity, parental education, income, and other demographic characteristics.

- **Disparities by gender:** Male respondents experienced basic needs insecurity at a rate of 45.7%, female respondents experienced basic needs insecurity at a rate of 51.3%, and respondents who indicated other genders experienced basic needs insecurity at a rate of 56.4%.
- Disparities by race/ethnicity: American Indian/Alaskan Native and Black/African-American respondents experienced the highest rates of basic needs insecurity based on respondent race/ethnicity.

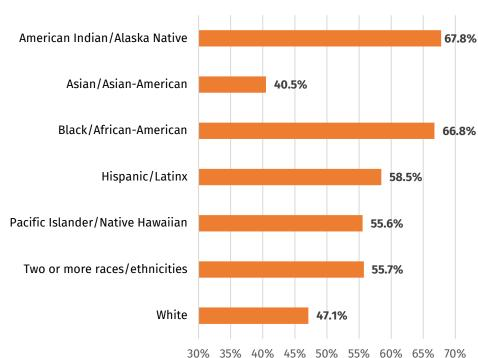


Figure 4. Basic Needs Insecurity Rates by Respondent Race/Ethnicity

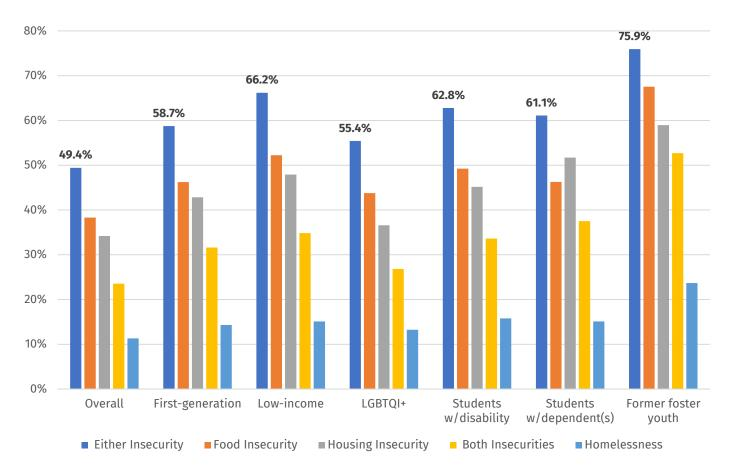
- **Disparities by parental education:** Respondents who reported being first-generation students (neither of their parents/guardians earned a bachelor's degree) experienced basic needs insecurity at a rate of 58.7%, which is 9.3 percentage points higher than the overall population.
- **Disparities by income:** Respondents who reported being eligible for need-based financial (an indicator of low-income status) experienced basic needs insecurity at a rate of 66.2%, which is 16.8 percentage points higher than the overall population.

<sup>&</sup>lt;sup>9</sup> Basic Needs Insecurity Rates by Student Demographics are presented in detail in Table 4 on page 10.

#### • Other demographic disparities:

- Students who reported belonging to the LGBTQI+ community experienced basic needs insecurity at a rate of 55.4%, which is 6.0 percentage points higher than the overall population.
- Students who reported being the parent or guardian of a dependent experienced basic needs insecurity at a rate of 61.1%, which is 11.7 percentage points higher than the overall population.
- Students who reported living with a disability experienced basic needs insecurity at a rate of 62.8%, which is 13.4 percentage points higher than the overall population.
- Students who reported being former foster youth experienced the highest rates of basic needs insecurity among all demographic groups at a rate of 75.9%, which is 26.5 percentage points higher than the overall population.
  - 67.5% experienced food insecurity
  - 58.9% experienced housing insecurity
  - 52.7% experienced both food and housing insecurity
  - 23.7% experienced homelessness

Figure 5. Basic Needs Insecurity Rates by Other Respondent Demographics



# **Basic Needs Insecurity Rate Tables**

|                           | Ta      | ble 3. B        | asic Ne         | eds Inse             | curity R                 | ates by          | Sector           | and Reg          | ion                  |                          |                  |                  |
|---------------------------|---------|-----------------|-----------------|----------------------|--------------------------|------------------|------------------|------------------|----------------------|--------------------------|------------------|------------------|
| RATES BY<br>SECTOR/REGION | Overall | 2-year colleges | 4-year colleges | North Central region | North Puget Sound region | Northeast region | Northwest region | Peninsula region | South Central region | South Puget Sound region | Southeast region | Southwest region |
| Food Insecurity           | 38.3%   | 39.1%           | 37.6%           | 37.0%                | 33.9%                    | 42.9%            | 38.0%            | 38.5%            | 48.6%                | 41.9%                    | 40.6%            | 36.0%            |
| Housing Insecurity        | 34.2%   | 37.6%           | 31.0%           | 33.1%                | 31.6%                    | 38.1%            | 33.3%            | 35.8%            | 36.9%                | 39.7%                    | 23.4%            | 37.0%            |
| Homelessness              | 11.3%   | 13.1%           | 9.6%            | 8.9%                 | 10.1%                    | 12.2%            | 11.2%            | 12.7%            | 12.2%                | 14.8%                    | 5.7%             | 11.0%            |
| Any Insecurity            | 49.4%   | 50.1%           | 48.8%           | 47.9%                | 45.0%                    | 53.8%            | 50.1%            | 48.8%            | 57.9%                | 54.1%                    | 48.8%            | 48.0%            |
| Both Insecurities         | 23.5%   | 27.2%           | 20.4%           | 21.9%                | 20.6%                    | 28.7%            | 21.7%            | 27.1%            | 29.1%                | 27.5%                    | 16.3%            | 23.3%            |

| Table                            | 4. Basic Needs Ir  | security by Stu       | dent Demographic | CS                |                      |
|----------------------------------|--------------------|-----------------------|------------------|-------------------|----------------------|
| RATES BY STUDENT<br>DEMOGRAPHICS | Food<br>Insecurity | Housing<br>Insecurity | Homelessness     | Any<br>Insecurity | Both<br>Insecurities |
| Overall                          | 38.3%              | 34.2%                 | 11.3%            | 49.4%             | 23.5%                |
| Female gender                    | 38.7%              | 35.8%                 | 10.7%            | 51.3%             | 24.2%                |
| Male gender                      | 34.9%              | 30.1%                 | 11.7%            | 45.7%             | 20.1%                |
| Other gender                     | 45.7%              | 38.1%                 | 14.4%            | 56.4%             | 28.5%                |
| American Indian/Alaska Native    | 52.2%              | 59.6%                 | 17.0%            | 67.8%             | 43.5%                |
| Asian/Asian-American             | 29.7%              | 26.7%                 | 7.6%             | 40.5%             | 16.3%                |
| Black/African-American           | 56.0%              | 48.0%                 | 19.9%            | 66.8%             | 38.6%                |
| Hispanic/Latinx                  | 46.5%              | 38.8%                 | 10.7%            | 58.5%             | 27.4%                |
| Pacific Islander/Native Hawaiian | 48.1%              | 33.3%                 | 15.0%            | 55.6%             | 25.5%                |
| Two or more races/ethnicities    | 44.7%              | 35.5%                 | 14.0%            | 55.7%             | 26.5%                |
| White                            | 34.8%              | 32.7%                 | 10.4%            | 47.1%             | 21.4%                |
| First-generation                 | 46.2%              | 42.8%                 | 14.3%            | 58.7%             | 31.6%                |
| Eligible for need-based funding  | 52.2%              | 47.9%                 | 15.1%            | 66.2%             | 34.8%                |
| LGBTQI+                          | 43.8%              | 36.6%                 | 13.2%            | 55.4%             | 26.8%                |
| Students with dependent(s)       | 46.3%              | 51.7%                 | 15.1%            | 61.1%             | 37.5%                |
| Students with disability         | 49.2%              | 45.2%                 | 15.8%            | 62.8%             | 33.6%                |
| Former foster youth              | 67.5%              | 58.9%                 | 23.7%            | 75.9%             | 52.7%                |

#### **Other Basic Needs**

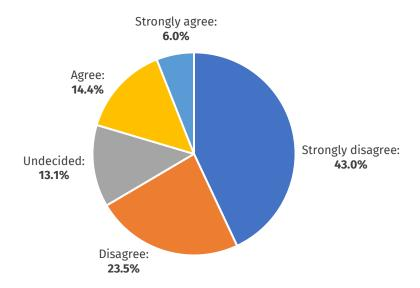
In addition to food security, housing security, and homelessness, WSES responses were also analyzed to assess other basic needs, including childcare access, healthcare access, and technology access. Rates for each of these areas are highlighted below<sup>10</sup>.

#### **Childcare Access**

- One in every five students reported caring for a dependent. Overall, 18.7% of respondents reported being the parent, primary caregiver, or guardian of a dependent(s), including 26.2% of respondents at two-year colleges and 11.5% of respondents at four-year colleges. Of those respondents, 30.2% reported needing to use childcare during the academic year.
- Of those needing to use childcare, two out of three students are unable to afford it. Of those respondents who reported caring for a dependent and needing to use childcare, 66.5% disagreed with the statement: "I can afford to pay for childcare."

Figure 6. Ability to Afford Childcare (Overall)

To what extent do you agree with the following statement: I can afford to pay for childcare.



• Inability to afford childcare was high across sectors and regions. Of those needing to use childcare, 71.1% of respondents at two-year colleges and 57.3% of respondents at four-year colleges reported being unable to afford childcare. Likewise, 83.3% of respondents from the North Central and Southwest regions<sup>11</sup> (the regions with the highest rates) and 56.5% of respondents from the North Puget Sound region (the region with the lowest rate) reported being unable to afford childcare.

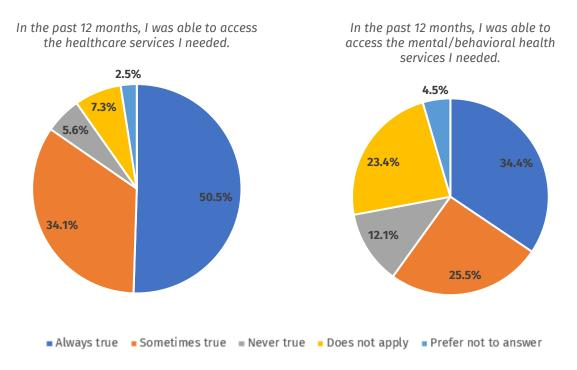
<sup>&</sup>lt;sup>10</sup> Rates for childcare and healthcare access are presented in detail in Tables 5 and 6 on Page 14.

<sup>&</sup>lt;sup>11</sup> The North Central and Southwest regions had the highest rates of respondents unable to afford childcare; however, it is worth noting that the sample sizes for these specific observations were relatively small (6 and 12 individuals, respectively). See Appendix B (item 22) for exact counts of responses by region.

#### **Healthcare Access**

- Only half of students reported having reliable access to needed healthcare services. Overall, only 50.5% of respondents indicated that they were always able to access the healthcare services they needed in the past 12 months.
- Only one-third of students reported having reliable access to needed mental/behavioral health services. Overall, 34.4% of respondents indicated that they were always able to access the mental/behavioral health services they needed in the past 12 months.

Figure 7. Healthcare Access Rates Overall



- Among students who reported limited access to health services, top barriers included:
  - Healthcare
    - "I have health insurance, but it still costs too much" (27.0%)
    - "I wasn't able to find a care provider" (24.2%)
    - "I was lacking information" (15.5%)
    - "I don't have health insurance" (9.9%)
  - Mental/behavioral health services
    - "I had difficulty finding an available appointment" (23.9%)
    - "I wasn't able to find a care provider" (20.4%)
    - "I wasn't sure where to go" (20.8%)
    - "I have health insurance, but it still costs too much" (20.4%)

- There were significant gender, demographic, and regional disparities among students with limited access to mental/behavioral health services.
  - Disparities by gender: Among survey respondents, 29.2% of males, 39.2% of females, and 61.7% of other gender students reported inadequate access to mental/behavioral health services.
  - Disparities by orientation and ability: Among survey respondents, 55.0% of LGBTQI+ students and 53.7% of students with disability reported inadequate access to mental/behavioral health services, compared to 37.6% of students overall. These rates represent a 17.5 percentage point disparity for LGBTQI+ respondents and a 16.1 percentage point disparity for respondents with disability.
  - Disparities by region: Respondents from the Northwest region reported the highest rates of inadequate access to mental/behavioral health services at 44.9%.
     Respondents from the North Central region reported the lowest rates of inadequate access to mental/behavioral health services at 29.0%.

#### **Technology Access**<sup>12</sup>:

- Most students had regular access to a computer. Overall, 93.5% of respondents indicated that they had regular access to a computer for their coursework in the past 30 days.
- **About 1/10 of students did not have sufficient internet access.** Overall, 10.0% of respondents indicated that they did not have sufficient internet access to complete their coursework in the past 30 days.
- There were significant race/ethnicity and regional disparities among students with insufficient internet access.
  - Disparities by race/ethnicity: Insufficient internet access was reported by 19.8% of Black/African-American respondents (the race/ethnicity with the highest rate), compared to 8.0% of Asian/Asian-American respondents (the race/ethnicity with the lowest rate).
  - Disparities by region: Insufficient internet access was reported by 18.5% of respondents from the Southeast region (the region with the highest rate), compared to 8.3% of respondents from the North Puget Sound region (the region with the lowest rate).

<sup>&</sup>lt;sup>12</sup> Responses for technology access items are presented in detail in Appendix B (see items 12 and 13).

## **Childcare and Healthcare Needs Rate Tables**

|   | Table   | 5. Child        | care an         | d Health      | icare Ac          | cess by   | Sector a  | and Reg   | ion           |                   |           |           |
|---|---------|-----------------|-----------------|---------------|-------------------|-----------|-----------|-----------|---------------|-------------------|-----------|-----------|
| ACCESS BY<br>SECTOR/REGION                | Overall | 2-year colleges | 4-year colleges | North Central | North Puget Sound | Northeast | Northwest | Peninsula | South Central | South Puget Sound | Southeast | Southwest |
| CHILDCARE ACCESS                          |         |                 |                 |               |                   |           |           |           |               |                   |           |           |
| Parent/guardian status<br>(Q22)           | 18.7%   | 26.2%           | 11.5%           | 19.5%         | 16.2%             | 22.8%     | 8.3%      | 33.3%     | 21.4%         | 26.0%             | 4.5%      | 24.6%     |
| Childcare need<br>(Q22B)                  | 30.2%   | 29.5%           | 31.7%           | 26.1%         | 31.7%             | 29.2%     | 28.1%     | 26.2%     | 30.5%         | 30.4%             | 33.3%     | 30.0%     |
| Inability to afford childcare (Q22C)      | 66.5%   | 71.1%           | 57.3%           | 83.3%         | 56.5%             | 74.0%     | 66.7%     | 65.4%     | 78.0%         | 70.2%             | 66.7%     | 83.3%     |
| HEALTHCARE ACCESS                         |         |                 |                 |               |                   |           |           |           |               |                   |           |           |
| Inadequate healthcare access (Q10)        | 39.8%   | 37.5%           | 41.9%           | 29.0%         | 38.8%             | 37.3%     | 46.5%     | 33.5%     | 41.1%         | 40.7%             | 39.3%     | 48.6%     |
| Inadequate mental healthcare access (Q11) | 37.6%   | 35.5%           | 39.6%           | 29.0%         | 36.8%             | 36.6%     | 44.9%     | 33.8%     | 37.0%         | 38.9%             | 38.6%     | 32.6%     |

| Table 6.                         | Childcare and I                     | Healthcare A                | ccess by Student P                         | opulation                                |   |
|----------------------------------|-------------------------------------|-----------------------------|--|--|---|
|                                  | C                                   | HILDCARE AC                 | CCESS                                      | HEALTI                                   | HCARE ACCESS                                    |
| ACCESS BY STUDENT POPULATION     | Parent/<br>guardian<br>status (Q22) | Childcare<br>need<br>(Q22B) | Inability to<br>afford childcare<br>(Q22C) | Inadequate<br>healthcare<br>access (Q10) | Inadequate mental<br>healthcare<br>access (Q11) |
| Overall                          | 18.7%                               | 30.2%                       | 66.5%                                      | 39.8%                                    | 37.6%   |
| Female gender                    | 22.3%                               | 31.9%                       | 67.4%                                      | 38.9%                                    | 39.2%   |
| Male gender                      | 13.9%                               | 23.4%                       | 63.6%                                      | 36.0%                                    | 29.2%   |
| Other gender                     | 6.0%                                | 38.7%                       | 66.7%                                      | 62.5%                                    | 61.7%   |
| American Indian/Alaska Native    | 33.3%                               | 21.2%                       | 71.4%                                      | 30.0%                                    | 34.0%   |
| Asian/Asian-American             | 14.9%                               | 26.1%                       | 38.9%                                      | 32.3%                                    | 29.0%   |
| Black/African-American           | 33.0%                               | 34.9%                       | 69.2%                                      | 39.0%                                    | 31.9%   |
| Hispanic/Latinx                  | 23.0%                               | 32.6%                       | 70.0%                                      | 39.5%                                    | 39.4%   |
| Pacific Islander/Native Hawaiian | 34.4%                               | 13.6%                       | 100.0%                                     | 34.4%                                    | 28.1%   |
| Two or more races/ethnicities    | 14.3%                               | 41.7%                       | 86.0%                                      | 41.0%                                    | 43.4%   |
| White                            | 17.3%                               | 28.6%                       | 66.2%                                      | 41.1%                                    | 39.9%   |
| First-generation                 | 25.9%                               | 29.9%                       | 71.5%                                      | 42.3%                                    | 39.5%   |
| Eligible for need-based funding  | 24.7%                               | 35.4%                       | 76.0%                                      | 45.9%                                    | 42.6%   |
| LGBTQI+                          | 9.0%                                | 30.2%                       | 62.5%                                      | 51.4%                                    | 55.0%   |
| Students with dependent(s)       |                                     |                             |  | 39.8%                                    | 35.3%   |
| Students with disability         | 18.0%                               | 27.4%                       | 73.9%                                      | 51.4%                                    | 53.7%   |
| Former foster youth              | 37.0%                               | 38.5%                       | 76.7%                                      | 46.0%                                    | 47.9%   |

#### **Resource Utilization**

The WSES instrument also included items to assess the use of basic needs support resources, including both community and public resources (item 14) and campus resources (item 15)<sup>13</sup>.

- Only half of students experiencing basic needs insecurity used support resources. Overall, 48.9% of respondents experiencing basic needs insecurity accessed public basic needs support resources, and 33.7% accessed campus basic needs support resources.
- Students from different sectors, regions, genders, ethnicities, and demographics used basic needs support resources at significantly different rates.
  - Utilization by sector: Respondents from two-year colleges reported a higher utilization of public resources (60.0%) compared to those in four-year colleges (46.7%). Conversely, respondents from two-year colleges reported a lower utilization of campus resources (21.2%) compared to those in four-year colleges (44.9%).
  - Utilization by region: Use of public resources by respondents spanned from 45.4% in the Southeast region to 70.7% in the Peninsula/Coastal region. The reverse was true for use of campus resources: the lowest level was reported by respondents from the Peninsula/Coastal region (18.5%) and the highest level was reported by respondents from the Southeast region (69.5%)
  - Utilization by gender: Among survey respondents, 49.8% of males, 55.3% of females, and 59.1% of other gender students reported utilizing public resources. Likewise, 31.8% of males, 30.6% of females, and 52.6% of other gender students reported using campus resources.
  - Utilization by race/ethnicity: Among race/ethnicity groups, Asian/Asian-American respondents utilized public resources at the lowest rate (36.3%) and American Indian/Alaska Native respondents utilized public resources at the highest rate (78.9%). Conversely, American Indian/Alaska Native respondents utilized campus resources at the lowest rate (29.2%) and Asian/Asian-American respondents utilized campus resources at the highest rate (42.2%).
  - Utilization by other demographics: Among other student populations, of note are the low rates of campus resource use by online students (16.4%), students with dependents (21.2%), and first-generation students (29.0%).

<sup>&</sup>lt;sup>13</sup> Rates for resource utilization are presented in detail in Tables 7 and 8 on Page 16. Responses by resource type are presented in detail in Appendix B (see items 14 and 15).

## **Resource Utilization Rate Tables**

|                                 |         | Tabl            | e 7. Res        | ource Ut      | ilizatior         | by Sect   | tor and I | Region    |               |                   |           |           |
|---------------------------------|---------|-----------------|-----------------|---------------|-------------------|-----------|-----------|-----------|---------------|-------------------|-----------|-----------|
| UTILIZATION BY<br>SECTOR/REGION | Overall | 2-year colleges | 4-year colleges | North Central | North Puget Sound | Northeast | Northwest | Peninsula | South Central | South Puget Sound | Southeast | Southwest |
| Public resources                | 53.3%   | 60.0%           | 46.7%           | 54.3%         | 47.0%             | 61.9%     | 45.7%     | 70.7%     | 58.4%         | 61.6%             | 45.4%     | 64.9%     |
| Campus resources                | 37.8%   | 21.2%           | 44.9%           | 23.2%         | 31.1%             | 29.2%     | 49.0%     | 18.5%     | 34.5%         | 24.9%             | 69.5%     | 30.5%     |

| Table 8. Resource Utilizatio      | on by Student Popul | ation            |
|-----------------------------------|---------------------|------------------|
| UTILIZATION BY STUDENT POPULATION | Public resources    | Campus resources |
| Overall                           | 53.3%               | 37.8%            |
| Female gender                     | 55.3%               | 30.6%            |
| Male gender                       | 49.8%               | 31.8%            |
| Other gender                      | 59.1%               | 52.6%            |
| American Indian/Alaska Native     | 78.9%               | 29.2%            |
| Asian/Asian-American              | 36.3%               | 42.2%            |
| Black/African-American            | 61.8%               | 32.1%            |
| Hispanic/Latinx                   | 57.1%               | 29.9%            |
| Pacific Islander/Native Hawaiian  | 59.1%               | 36.6%            |
| Two or more races/ethnicities     | 57.1%               | 35.3%            |
| White                             | 54.6%               | 30.9%            |
| First-generation                  | 65.0%               | 29.0%            |
| Eligible for need-based funding   | 72.4%               | 32.8%            |
| LGBTQI+                           | 55.8%               | 43.1%            |
| Students with disability          | 66.4%               | 36.0%            |
| Students with dependent(s)        | 76.7%               | 21.2%            |
| Former foster youth               | 84.9%               | 30.6%            |
| Attending fully online            | 62.5%               | 16.4%            |

## **Washington Student Experience Survey: Conclusion**

As the findings in the previous section demonstrate, the Washington Student Experience survey identified considerable levels of basic needs insecurity among college students across the state. In addition, the survey highlighted significant disparities for certain student groups, especially American Indian/Alaska Native students, Black/African-American students, low-income students, students with disability, students with dependents, and former foster youth.

The WSES findings are consistent with the most recent report from The Hope Center (the leading source for national higher education basic needs data), *The Hope Center Survey 2021*<sup>14</sup> (HCS). Where the WSES found an overall basic needs insecurity rate of 49% (for respondents in Washington), the HCS found an overall basic needs insecurity rate of 58% (for respondents nationally). Likewise, where the WSES found an overall food insecurity rate of 38%, the HCS found an overall food insecurity rate of 34%. Worth noting is that while the WSES found a housing insecurity rate of 34% and a homelessness rate of 11%, the HCS found a housing insecurity rate of 48% and a homelessness rate of 14%. Worth noting here is that the HCS was administered in fall 2020 and the WSES was administered in fall 2022, a full two years later. The differing circumstances of these times, and particularly the differing impacts of the Covid-19 pandemic, likely account for some of the differences observed in these rates. Nonetheless, the WSES findings build on the HCS findings, confirming that basic needs insecurity is an ongoing issue for college students across the state<sup>15</sup>.

The WSES findings provide insight into how to better support Washington college students, an important step towards the state goal for postsecondary attainment. Supporting these students, as The Hope Center suggests, "means implementing policies and practices that put the focus on their humanity, through direct service, institutionally based policies and programs, and government regulations ... any change in, or development of, support for students must be forward thinking, long-term, and grounded in sound, evidence-based research." The WSES now represents a source of sound, evidence-based research to support the development of policies, programs, and investments to address the attainment barriers associated with basic needs insecurity for college students across Washington state.

https://hope.temple.edu/sites/hope/files/media/document/HopeSurveyReport2021.pdf

<sup>&</sup>lt;sup>14</sup> The Hope Center Survey 2021, page 26:

<sup>&</sup>lt;sup>15</sup> The dataset generated by the WSES also provides opportunities for additional analyses. Areas for further study may include analysis of qualitative responses, weighting of quantitative responses based on respondent characteristics (and the generation of corresponding confidence intervals), and regional and institution-level analyses.

<sup>&</sup>lt;sup>16</sup> The Hope Center Survey 2021, page 55:

## **Washington Student Experience Survey: Appendix A**

## **Washington Student Experience Survey (Full Instrument)**

#### **INSTRUCTIONS TO STUDENTS**

We are asking you to be in a research study. Participation is voluntary. The purpose of this form is to give you the information you will need to help you decide whether to participate. Please read the form carefully. You may ask questions about anything that is not clear. When we have answered all of your questions, you can decide if you want to be in the study or not. This process is called "informed consent."

**DESCRIPTION OF THE SURVEY** Colleges in Washington want to learn about the best ways to help students succeed and are working with the Washington Student Achievement Council (<a href="https://wsac.wa.gov/">https://wsac.wa.gov/</a>) to better understand challenges faced by students. Help them by sharing your real life experiences during college by participating in this survey (you were invited to participate simply because you are currently enrolled at a participating college in Washington). The survey questions will address your basic needs (food, housing, etc.) and services available to you to meet those needs. Your responses will help colleges to improve services for students and will be summarized in a report to state lawmakers to help them better understand the support needs of college students.

<u>WHAT WILL MY PARTICIPATION INVOLVE?</u> This one-time survey should take less than 10 minutes to complete but will make a big difference in colleges' ability to understand and help students.

**ARE THERE ANY BENEFITS TO ME?** There are no direct benefits or compensation for participating in this survey, however your participation in this survey may inform the development of new support services which will benefit students in need at your college or university.

**ARE THERE ANY RISKS TO ME?** You may find some questions uncomfortable; remember you can reply "prefer not to answer" to any questions. While the survey does not collect any personally-identifiable information, there is a remote possibility that through a combination of demographic variables your responses could be identified by researchers at your institution. However, individual-level responses will be kept confidential (data will be saved on secure servers and accessible only to approved researchers at participating colleges) and will not be included in any analyses or reports of survey results. (Note: Data collected through this survey may be used for future studies on student needs without your additional informed consent, but only by approved researchers at participating colleges.)

<u>WHO SHOULD I CONTACT IF I HAVE QUESTIONS ABOUT THE SURVEY?</u> Questions about the survey can be directed to the Lead Partner Institution (Western Washington University) at <u>ssi@www.edu</u>. If you have questions about your rights as a research participant, you can contact the Western Washington University Office of Research and Sponsored Programs (RSP) at compliance@www.edu or (360) 650-2146.

AGREEMENT TO PARTICIPATE IN THIS SURVEY Your participation in this survey is completely voluntary. You may stop the survey at any time. By participating in the survey you acknowledge you are currently enrolled in a participating college and you consent to your responses being included in the survey dataset for analysis and reporting purposes. You may print this page for your records.

Do you agree to participate?

- a. Yes
- b. No

What college or university do you attend? (drop-down menu)

#### Module 1: Food security

First we will ask questions related to food.

- 1. In the last 30 days, the food that I bought just didn't last, and I didn't have money to get more.
  - a. Often true
  - b. Sometimes true
  - c. Never true
  - d. I prefer not to answer
- 2. In the last 30 days, I couldn't afford to eat balanced meals.
  - a. Often true
  - b. Sometimes true
  - c. Never true
  - d. I prefer not to answer
  - ➤ If 'Often true' or 'Sometimes true' to question 1 or 2, ask:
- 3. In the last 30 days, did you ever cut the size of your meals or skip meals because there wasn't enough money for food?
  - a. Yes
  - b. No
  - c. I prefer not to answer
  - > If 'Yes' to question 3, ask:
- 4. In the last 30 days, how many days did this happen?
  - a. Once
  - b. Twice
  - c. Three times
  - d. Four times
  - e. Five times
  - f. More than five times
  - g. I prefer not to answer
- 5. In the last 30 days, did you ever eat less than you felt you should because there wasn't enough money for food?
  - a. Yes
  - b. No
  - c. I prefer not to answer
- 6. In the last 30 days, were you ever hungry but didn't eat because there wasn't enough money for food?
  - a. Yes
  - b. No
  - c. I prefer not to answer

#### Module 2: Housing security

Next we will ask questions about housing.

- 7. Do you currently live in college housing?
  - a. Yes
  - b. No
  - c. I prefer not to answer

- 8. In the past 12 months, which of the following have you experienced (check all that apply):
  - a. I had a rent or mortgage increase that made it difficult to pay
  - b. I was unable to pay or underpaid my rent or mortgage
  - c. I was unable to pay or underpaid a utility bill (electricity, gas, water, etc.)
  - d. I had an account default or go into collections
  - e. I moved in with other people because of financial problems
  - f. I lived with others beyond the expected capacity of a house or apartment
  - g. I had to leave my household because I felt unsafe
  - h. I moved three or more times
  - i. None of the above, none of these apply to me.
  - j. I prefer not to answer
- 9. In the past 12 months, have you slept in any of the following places due to loss of housing, economic hardship, or a similar reason (check all that apply)?
  - a. Temporarily staying with relative, friend or couch surfing until I find other housing
  - b. In a camper or RV without a permanent home to return to
  - c. Temporarily at a hotel or motel without a permanent home to return to
  - d. In closed area/space with roof not meant for human habitation (such as abandoned building; car, truck, or van; encampment or tent; unconverted garage, attic, or basement; etc.)
  - e. At outdoor location (such as street, sidewalk or alley; bus or train stop; campground or woods, park, beach, or riverbed; under bridge or overpass)
  - f. At a treatment center (such as detox, hospital, etc.)
  - g. In transitional housing or independent living program
  - h. At an overnight shelter
  - i. At a group home such as halfway house or residential program for mental health or substance abuse
  - j. None of the above.
  - k. I prefer not to answer.
  - > If affirmative to question 7, and responded #8 a-h, ask

9B. Did you sleep in this place/these places because you had no access to campus housing between academic terms?

- a. Yes
- b. No
- c. I prefer not to answer

#### If you have questions about resources for food or housing, please contact (insert campus contact information).

#### Module 3: Healthcare access

#### Next we will ask questions about healthcare.

- 10. In the past 12 months, I was able to access the healthcare services I needed.
  - a. Always true
  - b. Sometimes true
  - c. Never true
  - d. Does not apply
  - e. I prefer not to answer
  - ➤ If sometimes/never to question 10, ask:

10B. What prevented you from accessing the healthcare services you needed? (Select all that apply)

- a. I don't have health insurance.
- b. I have health insurance, but it still costs too much.
- c. I wasn't able to find a care provider.
- d. I was lacking information.
- e. Other/write in.
- f. I prefer not to answer

- 11. In the past 12 months, I was able to access the mental / behavioral health services I needed.
  - a. Always true
  - b. Sometimes true
  - c. Never true
  - d. Does not apply
  - e. I prefer not to answer
  - ➤ <u>If sometimes/never to question 11, ask</u>:
  - 11B. What prevented you from accessing the mental health services you needed? (Select all that apply)
    - a. Financial reasons I don't have health insurance.
    - b. I have health insurance, but it still costs too much.
    - c. I wasn't able to find a care provider.
    - d. I had difficulty finding an available appointment.
    - e. I wasn't sure where to go.
    - f. Other/write in option
    - g. I prefer not to answer

#### Module 4: Technology access

#### Next we will ask you about technology and internet access.

- 12. In the last 30 days, have you had regular access to a suitable computer to use for your coursework?
  - a. Yes
  - b. No
  - c. Does not apply
  - d. I prefer not to answer
- 13. In the last 30 days, have you had sufficient internet access to complete your coursework?
  - a. Yes
  - b. No
  - c. Does not apply
  - d. I prefer not to answer

#### Module 5: Resource utilization

#### Next we will ask you about resources you may have used.

- 14. In the past 6 months, which of the following community and public resources have you used (check all that apply):
  - a. Tax refunds (including EITC)
  - b. Basic Food / SNAP (food benefits)
  - c. Medicaid or public health insurance
  - d. Any utility assistance programs (e.g.: help paying for heat or water)
  - e. Any community housing assistance programs
  - f. Any community transportation assistance programs
  - g. Veterans benefits
  - h. SSDI (social security disability income)
  - i. Childcare assistance
  - j. SSI (Supplemental Security Income)
  - k. Unemployment compensation or insurance
  - l. TANF (public cash assistance, formerly called ADC or ADFC)
  - m. Other / write in
  - n. I prefer not to answer

- 15. In the past 6 months, have you used any campus services or resources for basic needs? (check all that apply)
  a. Food resources
  b. Housing resources
  c. Healthcare
  d. Mental/behavioral healthcare
  e. Childcare
  f. Navigation / case management
  - 16. Please share any additional comments related to your experiences: (text box)

#### Student demographics questions

g.

h.

17. In what year were you born? (drop-down menu)

Other / write in

I prefer not to answer

- 18. How do you usually describe your race and/or ethnicity?
  - a. White
  - b. African, African American or Black
  - c. Hispanic or Latinx
  - d. American Indian or Alaska Native or Indigenous
  - e. Middle Eastern or North African or Arab or Arab American
  - f. Southeast Asian
  - g. Pacific Islander or Native Hawaiian
  - h. Asian or Asian-American
  - i. 2 or more races/ethnicities
  - j. Not listed
  - k. I prefer not to answer
- 19. With which gender do you most identify?
  - a. Woman
  - b. Man
  - c. Non-Binary
  - d. Not listed
  - e. I prefer not to answer
- 20. Do you identify as a member of the LGBTQI+ community?
  - a. Yes
  - b. No
  - c. I prefer not to answer
- 21. Are you living with a physical, mental/emotional or learning disability?
  - a. Yes
  - b. No
  - c. I prefer not to answer
- 22. Are you the parent, primary caregiver, or guardian (legal or informal) of any dependents?
  - a. Yes
  - b. No
  - c. I prefer not to answer
  - > If yes for dependents, ask:
  - 22B. Do you need, use, or plan to use childcare this academic year?
    - a. Yes
    - b. No
    - c. I prefer not to answer

- > If yes for use of childcare, ask:
- 22C. To what extent do you agree with the following statement: I can afford to pay for childcare.
  - a. Strongly disagree
  - b. Disagree
  - c. Undecided
  - d. Agree
  - e. Strongly Agree
  - f. I prefer not to answer
- 23. Have you ever served, or are you currently serving, in the U.S. Armed Forces, Military Reserves, or National Guard?
  - a. Yes
  - b. No
  - c. I prefer not to answer
- 24. Have you ever been in foster care?
  - a. Yes
  - b. No
  - c. I prefer not to answer
  - ➤ If yes, ask:

24B. Were you in foster care after your 1st birthday?

- a. Yes
- b. No
- c. I prefer not to answer
- ▶ If yes, ask:

24C. Did you "age out" of foster care?

- a. Yes
- b. No
- c. I prefer not to answer
- 25. Which of the following best describes your academic program?
  - a. Pre-college or basic education classes
  - b. Certificate
  - c. Apprenticeship
  - d. College general education requirements
  - e. Associate degree
  - f. Bachelor's Degree
  - g. Graduate Degree
  - h. Doctoral or professional degree
  - i. I am not pursuing a degree or certificate
  - j. I prefer not to answer
- 26. What is the highest level of education completed by any of your parents and/or guardians?
  - a. Eighth grade or lower
  - b. Between 9th and 12th grade (but no high school diploma)
  - c. High school diploma
  - d. GED
  - e. Some college (but no college degree)
  - f. College certificate or diploma
  - g. Associate's degree
  - h. Bachelor's degree
  - i. Graduate degree
  - j. Don't know
  - k. I prefer not to answer

- 27. As of today, are you attending college full-time or part-time?
  - a. Full-time (at least 12 credits)
  - b. Part-time (less than 12 credits)
  - c. I prefer not to answer
- 28. Are you attending classes fully online?
  - a. Yes
  - b. No
  - c. I prefer not to answer
- 29. Are you currently receiving income-based financial aid for your education (for example: Pell grant, Washington College Grant, need-based scholarships, etc.)?
  - a. Yes
  - b. No
  - c. Don't know
  - d. I prefer not to answer
- 30. What is your current employment status?
  - a. Employed full-time
  - b. Employed part-time
  - c. Working multiple part-time jobs
  - d. Currently seeking employment
  - e. Not currently seeking employment
  - f. Other
  - g. I prefer not to answer
  - > If graduate degree (g) for item 25, and responded a-c:
  - 30B. Do you receive university funding for a graduate assistantship, or other university funding?
  - a. Yes
  - b. No
  - c. I prefer not to answer

# **Washington Student Experience Survey: Appendix B**

# **Response Counts: Basic Needs Items**

## Items 1-6 (Food Security):

| Item  | Overall   | Female gender  | Male gender                          | Other gender                            | American Indian/Alaska Native             | Asian/Asian-American                     | - Black/African-American | Hispanic/Latinx                  | Pacific Islander/Native Hawaiian | Two or more races/ethnicities    | White                       | First-generation                      | Eligible for need-based funding | LGBTQ/+            | Students with disability | Students with dependent(s) | Former foster youth | Attending fully online | 2-year colleges | 4-year colleges | North Central | North Puget Sound  | Northeast  | Northwest  | Peninsula | South Central | South Puget Sound | Southeast  | Southwest      |
|---|---|--|--------------------------------------|---|---|--|--------------------------|----------------------------------|----------------------------------|----------------------------------|-----------------------------|---------------------------------------|---------------------------------|--------------------|--------------------------|----------------------------|---------------------|------------------------|-----------------|-----------------|---------------|--------------------|------------|------------|-----------|---------------|-------------------|------------|----------------|
| Q1 - In the last 30 days,   | tne roc   | od tna   | tibo                                 | ugnt                                    | just                                      | alan                                     | t las                    | t, and                           | I al                             | an't                             | nave                        | mone                                  | y to g                          | et mo              | re.                      |                            |                     |                        |                 |                 |               |                    |            |            |           |               |                   |            |                |
| 06  |   | 400  | 207                                  |   | 40  |  | 00                       | 407                              | _                                | 70                               | 2/4                         |                                       | 422                             | 222                | 272                      | 245                        |                     | 207                    | 500             |                 | - 44          | 220                | 404        | 7,         |           | 440           | 47.               | 25         | 47             |
| Often true  | 910   | 490  | 207                                  | 55                                      |   | 68                                       |                          | 107                              | 5                                | 70                               | 341<br>999                  | 474                                   | 422                             | 232                | 372                      | 215                        | 53                  | 297                    | 508             | 402             | 11            | 338                | 101        | 74         | 40        | 110           | 174               | 35         | 17             |
| Sometimes true<br>Never true  | 2469<br>5753                                    | 1300   | 562                                  | _                                       |   | 194                                      |                          | 250<br>407                       | 26<br>29                         | 211                              | 2878                        | 1096<br>1940                          | 953                             | 679                | 870<br>1448              | 461<br>741                 | 84                  | 557<br>1043            | 1253            | 1216<br>3124    | 32            |                    | 251        | 236        | 91        | 302<br>455    | 439               | 140<br>289 | 49<br>121      |
| Prefer not to answer  | 639   | 3044<br>251  | 1489                                 | 304                                     | 48  | 610                                      |                          | 63                               | 4                                | 401                              |                             | 1940                                  | 1397                            | 1385               |                          | 83                         | 67<br>9             |                        | 2629<br>465     | 174             | 82<br>10      | 2570<br>319        | 489<br>59  | 573        |           |               | 889               |            |                |
| Total   |   | 5085   | 131                                  | _                                       | 100                                       | 68                                       | 27<br>454                | 827                              |                                  | 40                               | 160                         | 3510                                  | 124                             | 2202               | 120<br>2810              |                            | -                   | 127                    | 4855            | 4916            |               |                    | 900        | 32<br>915  | 35<br>367 | 43<br>910     | 111               | /75        | 13<br>200      |
| TOtal   | 9771  | 5005   | 2389                                 | 514                                     | 100                                       | 940                                      | 454                      | 02/                              | 64                               | 722                              | 4378                        | 35 10                                 | 2896                            | 2382               | 2010                     | 1500                       | 213                 | 2024                   | 4000            | 4910            | 135           | 4136               | 900        | 915        | 307       | 910           | 1613              | 475        | 200            |
| Q2 - In the last 30 days  | Locula  | nit a  | ford *                               | 0.07                                    | hal-                                      | ncod                                     | mar                      | ıle                              |                                  |                                  |                             |                                       |                                 |                    |                          |                            |                     |                        |                 |                 |               |                    |            |            | Ш         |               |                   |            |                |
| ∠∠ - III tile tast 30 days  | , r could                                       | call   | Jiu ti                               | J Edi                                   | . Date                                    | ceu                                      | mea                      |                                  |                                  |                                  |                             |                                       |                                 |                    |                          |                            |                     |                        |                 |                 |               |                    |            |            |           |               |                   |            |                |
| Often true  | 1383  | 725  | 309                                  | 112                                     | 26  | 101                                      | 96                       | 141                              | 8                                | 109                              | 584                         | 661                                   | 582                             | 425                | 587                      | 264                        | 58                  | 297                    | 670             | 713             | 17            | 481                | 158        | 132        | 49        | 176           | 256               | 76         | 26             |
| Sometimes true  | 2686  | 1406   | 600                                  |   | _   | 207                                      | 149                      | 259                              | 24                               | 226                              | 1141                        | 1134                                  | 1028                            | 725                | 917                      | 463                        | 85                  | 557                    | 1318            | 1368            | 38            | 1070               | 260        | 264        | 100       | 273           | 474               | 132        | 55             |
| Never true  | 5239  | 2776   | 1383                                 |   |   | 588                                      |                          | 383                              | 26                               | 357                              | 2547                        | 1715                                  | 1207                            | 1167               | 1223                     | 719                        | 62                  | 1043                   | 2532            | 2707            | 74            | 2354               | 442        | 495        | 193       | 432           | 797               | 258        | 111            |
| Prefer not to answer  | 463   | 178  | 97                                   | 0                                       |   | 44                                       | 31                       | 44                               | 6                                | 30                               | 106                         | 0                                     | 79                              | 65                 | 83                       | 54                         | 8                   | 127                    | 335             | 128             | 6             | 231                | 40         | 24         | 25        | 29            | 86                | 9          | 8              |
| Total   | 9771  | 5085   | 2389                                 | 514                                     | _   | 940                                      |                          | 827                              | 64                               | 722                              | 4378                        | 3510                                  | 2896                            | 2382               | 2810                     | 1500                       | 213                 | 2024                   | 4855            | 4916            | 135           | 4136               | 900        | 915        | 367       | 910           | 1613              |            | 200            |
| Total   | ,,,,  | 5005   | 2007                                 | 014                                     | 100                                       | 740                                      | 101                      | OL,                              | -                                | ,                                | 4070                        | 0010                                  | 2070                            | 2002               | 2010                     | 1500                       | 210                 | LULT                   | 4000            | 4210            | 100           | 4100               | ,,,,       | 710        | 007       | 710           | 1010              | 47.0       | 200            |
| Q3 - In the last 30 days  | did yo  | u ever   | cut t                                | he si                                   | ze of                                     | you                                      | mea                      | als or                           | skip                             | mea                              | ls be                       | cause                                 | there                           | wasn               | 't end                   | ough i                     | mone                | ey for                 | food?           |                 |               |                    |            |            |           |               |                   |            |                |
|   |   |  |                                      |   |   |  |                          |                                  | Ì                                |                                  |                             |                                       |                                 |                    |                          |                            |                     |                        |                 |                 |               |                    |            |            |           |               |                   |            |                |
| Yes   | 2638  | 1378   | 616                                  | 181                                     | 40  | 191                                      | 182                      | 252                              | 20                               | 233                              | 1114                        | 1210                                  | 1099                            | 766                | 1036                     | 506                        | 112                 | 563                    | 1268            | 1370            | 31            | 992                | 260        | 260        | 102       | 314           | 459               | 149        | 49             |
| No  | 1560  | 849  | 333                                  | 104                                     | 12  | 140                                      | 90                       | 171                              | 13                               | 115                              | 651                         | 653                                   | 572                             | 420                | 481                      | 231                        | 33                  | 324                    | 776             | 784             | 23            | 611                | 170        | 148        | 50        | 160           | 276               | 71         | 35             |
| Prefer not to answer  | 286   | 135  | 65                                   | 11                                      | 5   | 23                                       | 15                       | 32                               | 4                                | 26                               | 86                          | 97                                    | 84                              | 67                 | 93                       | 60                         | 7                   | 59                     | 169             | 117             | 3             | 126                | 22         | 24         | 14        | 30            | 53                | 9          | 3              |
| Total   | 4484  | 2362   | 1014                                 | 296                                     | 57  | 354                                      | 287                      | 455                              | 37                               | 374                              | 1851                        | 1960                                  | 1755                            | 1253               | 1610                     | 797                        | 152                 | 946                    | 2213            | 2271            | 57            | 1729               | 452        | 432        | 166       | 504           | 788               | 229        | 87             |
|   |   |  |                                      |   |   |  |                          |                                  |                                  |                                  |                             |                                       |                                 |                    |                          |                            |                     |                        |                 |                 |               |                    |            |            |           |               |                   |            |                |
| Q4 - In the last 30 days  | , how m   | any d  | ays di                               | d th                                    | is ha                                     | ppen                                     | ?                        |                                  |                                  |                                  |                             |                                       |                                 |                    |                          |                            |                     |                        |                 |                 |               |                    |            |            |           |               |                   |            |                |
|   |   |  |                                      |   |   |  |                          |                                  |                                  |                                  |                             |                                       |                                 |                    |                          |                            |                     |                        |                 |                 |               |                    |            |            |           |               |                   |            |                |
| Once  | 73  | 36   | 15                                   | 3                                       |   | 7  |                          | 11                               | 1                                | 9                                | 18                          | 27                                    | 26                              | 14                 | 14                       | 12                         | 3                   | 15                     | 34              | 39              | 0             |                    | 6          | 10         | 2         | 8             | 8                 | 6          | 1              |
| Twice   | 354   | 189  | 78                                   |   | _   | 25                                       |                          | 39                               | 2                                | 31                               | 130                         | 156                                   | 145                             | 93                 | 114                      | 67                         | 8                   | 76                     | 183             | 171             | 3             | 146                | 34         | 31         | 9         | 41            | 63                | 17         | 8              |
| Three times   | 468   | 264  | 97                                   | 19                                      | _   | 38                                       |                          | 47                               | 1                                | 37                               | 204                         | 219                                   | 193                             | 131                | 161                      | 79                         | 23                  | 101                    | 220             | 248             | 8             |                    | 41         | 56         | 13        | 55            | 75                | 23         | 9              |
| Four times  | 383   | 190  | 105                                  | 32                                      |   | 24                                       | 30                       | 34                               | 3                                | 25                               | 182                         | 169                                   | 172                             | 118                | 156                      |                            | 19                  | 72                     | 163             | 220             | 6             | 133                | 42         | 34         | 17        | 49            | 63                | 30         | 8              |
| Five times  | 273   | 146  | 66                                   | _                                       |   | 17                                       | 17                       | 34                               | 1                                | 24                               | 120                         | 139                                   | 116                             | 79                 | 103                      | 56                         | 11                  | 58                     | 116             | 157             | 4             | 108                | 28         | 25         | 11        | 36            | 41                | 13         | 4              |
| More than five times  | 866   | 463  | 213                                  | _                                       |   | 65                                       | 63                       | 73                               | 9                                | 83                               | 386                         | 435                                   | 382                             | 268                | 409                      | 199                        | 44                  | 197                    | 425             | 441             | 8             | 309                | 92         | 78         | 34        | 104           | 168               | 50         | 14             |
| Prefer not to answer  | 199   | 90   | 42                                   | 17                                      | 1   | 15                                       | 12                       | 14                               | 3                                | 24                               | 74                          | 65                                    | 65                              | 63                 | 79                       | 28                         | 4                   | 44                     | 117             | 82              | 2             | 73                 | 16         | 24         | 16        | 18            | 36                | 8          | 4              |
| Total   | 2616  | 1378   | 616                                  | 181                                     | 40  | 191                                      | 182                      | 252                              | 20                               | 233                              | 1114                        | 1210                                  | 1099                            | 766                | 1036                     | 506                        | 112                 | 563                    | 1258            | 1358            | 31            | 984                | 259        | 258        | 102       | 311           | 454               | 147        | 48             |
|   | did vo  | LOVOR  | oat k                                | occ t                                   | hanı                                      | f  | \<br>\  <b>+</b> \//     | u che                            | uld                              | hoc                              | uco t                       | horo                                  | vaen!                           | onoi               | ıdh m                    | onov                       | for f               | ood2                   |                 |                 |               |                    |            |            |           |               |                   |            |                |
| 05 - In the last 30 days  | , ala yo  | u ever   | eat II                               | ess t                                   | nan )                                     | ,ou it                                   | ou ye                    | u SHC                            | ulu                              | Seco                             | use l                       |                                       | rasii l                         | . enot             | ·gu III                  | Jiley                      | 1011                | Jour                   |                 |                 |               |                    |            |            |           |               |                   |            |                |
| Q5 - In the last 30 days  |   | 45.00  | 662                                  | 193                                     | 46  | 223                                      | 189                      | 275                              | 19                               | 254                              | 1180                        | 1280                                  | 1133                            | 819                | 1082                     | 515                        | 114                 | 610                    | 1323            | 1430            | 37            | 1056               | 259        | 268        | 101       | 320           | 479               | 166        | 43             |
|   | 2753  | 1503   | 1 502                                | _                                       |   |  | 240                      |                                  |                                  |                                  | 3038                        |                                       |                                 | 1469               | 1610                     |                            | 90                  |                        | 3005            | 3127            |               | 2669               | 565        |            |           | 523           | 977               | 277        |                |
| Yes   | 2753<br>6132                                    | 1503<br>3358   | 1620                                 | בער. ו                                  |   |  |                          | 48                               | 7                                | 32                               | 160                         | 86                                    | 133                             | 94                 | 118                      | 101                        | 9                   | 133                    | 331             | 183             | 3             | 239                | 45         | 33         |           | 32            | 101               | 15         | 8              |
| Yes<br>No   | 6132  | 3358   |                                      |   |   |  | 25                       |                                  |                                  |                                  |                             |                                       |                                 |                    |                          |                            | 213                 |                        |                 |                 |               |                    | 70         | - 55       |           |               | .01               | 10         |                |
| Yes<br>No<br>Prefer not to answer   | 6132<br>514                                     | 3358<br>224  | 107                                  | 18                                      | 7   | 54                                       |                          |                                  | 64                               |                                  |                             |                                       |                                 | 2382               | 2810                     | 15000                      |                     | 1()14                  | 40591           | 4740            | 130           | 3964               | 869        | 879        | 357       | 875           | 1557              | 458        |                |
| Yes<br>No   | 6132  | 3358<br>224  | 107                                  | 18                                      | 7   |  |                          | 827                              | 64                               | 722                              | 4378                        |                                       | 2896                            | 2382               | 2810                     | 1500                       | 213                 | 2024                   | 4659            | 4740            | 130           | 3964               | 869        | 879        | 357       | 875           | 1557              | 458        | 194            |
| Yes<br>No<br>Prefer not to answer   | 6132<br>514<br>9399                             | 3358<br>224<br>5085  | 107<br>2389                          | <b>18</b> 514                           | <b>7</b><br>100                           | 54<br>940                                | 454                      | 827                              |                                  | 722                              | 4378                        | 3510                                  | 2896                            |                    |                          |                            | 213                 | 2024                   | 4059            | 4740            | 130           | 3964               | 869        | 879        | 357       | 875           | 1557              | 458        | 194            |
| Yes<br>No<br>Prefer not to answer<br>Total                                    | 6132<br>514<br>9399                             | 3358<br>224<br>5085  | 107<br>2389                          | <b>18</b> 514                           | <b>7</b><br>100                           | 54<br>940                                | 454                      | 827                              |                                  | 722                              | 4378                        | 3510                                  | 2896                            |                    |                          |                            | 213                 | 2024                   | 4059            | 4740            | 130           | 3964               | 869        | 879        | 357       | 875           | 1557              | 458        | 174            |
| Yes<br>No<br>Prefer not to answer<br>Total                                    | 6132<br>514<br>9399                             | 3358<br>224<br>5085  | 107<br>2389                          | 18<br>514<br>ngry                       | 7<br>100<br><b>but</b> 6                  | 54<br>940<br><b>didn't</b>               | 454                      | 827<br>becau                     |                                  | 722                              | 4378                        | 3510<br>I't end                       | 2896                            |                    |                          | ood?                       |                     | 486                    | 1071            | 1106            |               |                    | 228        |            |           |               | 1557<br>394       | 458<br>116 | 42             |
| Yes<br>No<br>Prefer not to answer<br>Total<br><b>Q6 - In the last 30 days</b> | 6132<br>514<br>9399<br>, were y                 | 3358<br>224<br>5085<br>ou eve                              | 107<br>2389<br>er hui<br>535         | 18<br>514<br>1 <b>gry</b>               | 7<br>100<br><b>but</b> 6                  | 54<br>940<br><b>didn't</b>               | 454<br>eat<br>152        | 827<br><b>beca</b> u<br>223      | 1 <b>se t</b>                    | 722<br>here                      | 4378<br>wasn<br>941         | 3510<br>I't end                       | 2896<br>ough i                  | none               | , for f                  | ood?<br>418                | 100                 |                        | 1071            |                 | 28            | 810                |            | 210        | 88        | 242           |                   |            | 42             |
| Yes No Prefer not to answer Total  Q6 - In the last 30 days Yes               | 6132<br>514<br>9399<br>, were y                 | 3358<br>224<br>5085<br>ou even                             | 107<br>2389<br>er hui<br>535         | 18<br>514<br>1 <b>gry</b><br>151<br>349 | 7<br>100<br><b>but c</b><br>36<br>55      | 54<br>940<br><b>didn't</b><br>165        | 454<br>eat<br>152<br>272 | 827<br><b>beca</b><br>223        | 1 <b>se t</b>                    | 722<br><b>here</b><br>198<br>488 | 4378<br>wasn<br>941         | 3510<br>' <b>t enc</b>                | 2896<br>ough 1                  | <b>mone</b><br>651 | <b>y for f</b><br>900    | ood?<br>418                | 100                 | 486                    | 1071            | 1106            | 28            | 810                | 228        | 210        | 88        | 242           | 394               | 116        | 42             |
| Yes No Prefer not to answer Total  Q6 - In the last 30 days Yes No            | 6132<br>514<br>9399<br>, were y<br>2177<br>6681 | 3358<br>224<br>5085<br><b>ou ev</b><br>1169<br>3672<br>244 | 107<br>2389<br>er hur<br>535<br>1740 | 18<br>514<br>1877<br>151<br>349<br>14   | 7<br>100<br><b>but c</b><br>36<br>55<br>9 | 54<br>940<br><b>didn't</b><br>165<br>721 | 152<br>272<br>30         | 827<br><b>beca</b><br>223<br>556 | 14<br>43                         | 722<br><b>here</b><br>198<br>488 | 4378<br>wasn<br>941<br>3280 | 3510<br>1't end<br>1044<br>2369<br>97 | 2896<br>ough 1<br>901<br>1851   | 651<br>1634        | 900<br>1773              | food?<br>418<br>980        | 100<br>102          | 486<br>1403            | 1071<br>3241    | 1106<br>3440    | 28            | 810<br>2889<br>265 | 228<br>593 | 210<br>640 | 88<br>241 | 242<br>592    | 394<br>1065       | 116<br>329 | 42<br>145<br>7 |

## Items 7-8 (Housing Security):

| Item  Q7 - Do you currently li   | o overall                 | Female gender   | Male gender        | Other gender    | American Indian/Alaska Native | Asian/Asian-American | Black/African-American | Hispanic/Latinx | Pacific Islander/Native Hawaiian | Two or more races/ethnicities | o White           | First-generation | Eligible for need-based funding | Vour       | Students with disability | Students with dependent(s) | Former foster youth  | Attending fully online | 2-year colleges    | 4-year colleges    | North Central | North Puget Sound  | Northeast         | Northwest       | Peninsula        | South Central | South Puget Sound | Southeast        | Southwest       |
|--|---------------------------|-----------------|--------------------|-----------------|-------------------------------|----------------------|------------------------|-----------------|----------------------------------|-------------------------------|-------------------|------------------|---------------------------------|------------|--------------------------|----------------------------|----------------------|------------------------|--------------------|--------------------|---------------|--------------------|-------------------|-----------------|------------------|---------------|-------------------|------------------|-----------------|
| ,  |                           | Ĭ               |                    |                 |                               |                      |                        |                 | Ė                                |                               |                   |                  | ĺ                               | ĺ          |                          |                            |                      |                        |                    |                    |               |                    |                   |                 |                  |               |                   |                  | $\neg$          |
| Yes  | 1369                      | 723             | 390                | 133             | 16                            | 200                  | 43                     | 119             | 10                               | 125                           | 672               | 428              | 496                             | 527        | 419                      | 46                         | 19                   | 56                     | 174                | 1195               | 9             | 522                | 86                | 236             | 4                | 169           | 105               | 238              | 0               |
| No   | 7448                      | 4338            | 1974               | 377             | 82                            | 728                  | 402                    | 704             | 53                               | 590                           | 3695              | 3070             | 2388                            | 1845       | 2380                     | 1445                       | 193                  | 1950                   | 4147               | 3301               | 118           | 3161               | 729               | 612             | 330              | 657           | 1352              | 194              | 182             |
| Prefer not to answer   | 85                        | 24              | 25                 | 4               | 2                             | 12                   | 9                      | 4               | 1                                | 7                             | 11                | 12               | 12                              | 10         | 11                       | 9                          | 1                    | 18                     | 62                 | 23                 | 0             | 51                 | 8                 | 3               | 4                | 1             | 16                | 0                | 1               |
| Total  | 8902                      | 5085            | 2389               | 514             | 100                           | 940                  | 454                    | 827             | 64                               | 722                           | 4378              | 3510             | 2896                            | 2382       | 2810                     | 1500                       | 213                  | 2024                   | 4383               | 4519               | 127           | 3734               | 823               | 851             | 338              | 827           | 1473              | 432              | 183             |
|  |                           | <u> </u>        |                    |                 | Щ                             |                      |                        |                 |                                  |                               |                   |                  |                                 | <u> </u>   |                          |                            |                      |                        |                    |                    |               |                    |                   |                 |                  |               |                   |                  | $\blacksquare$  |
| Q8 - In the past 12 mon  | ths, wh                   | ich of          | the fo             | ollow           | ing l                         | nave y               | you e                  | experi          | ence                             | ed (c                         | heck              | all tha          | t app                           | ly):       |                          |                            |                      |                        |                    |                    |               |                    |                   |                 |                  |               |                   |                  | _               |
| I had a rent or mortgage increase that made it difficult to pay I was unable to pay or underpaid my rent or mortgage I was unable to pay or underpaid a utility bill (electricity, gas, water, etc.) I had an account default or go into collections I moved in with other | 1560<br>743<br>880<br>533 | 453<br>585      |                    | 44<br>51        | 17                            | 134<br>42<br>39      | 93<br>97               | 88              | 14 5                             | 72<br>86                      | 317<br>396        | 460<br>548       | 400                             | 199        | 341                      | 264<br>367                 | 57<br>46<br>60<br>49 |                        | 478<br>573         | 265                | 8 16          | 273                | 159<br>67<br>90   | 144<br>41<br>57 | 40<br>55         | 96            | 285<br>168<br>203 | 20               | 22              |
| people because of<br>financial problems<br>I lived with others<br>beyond the expected<br>capacity of a house or<br>apartment<br>I had to leave my  | 870<br>452                | 473<br>244      |                    |                 |                               | 77<br>29             |                        |                 | 7 5                              | 73                            |                   |                  |                                 |            |                          |                            |                      | 217                    | 413<br>248         |                    | 7             |                    | 102               | 88<br>56        |                  | 71<br>34      | 166               |                  |                 |
| household because I<br>felt unsafe<br>I moved three or more<br>times<br>None of the above  | 333<br>284                | 174<br>140      | 77<br>80           |                 |                               | 21<br>26             |                        |                 | 3                                |                               | 176<br>152        | 155<br>131       | 149<br>118                      |            |                          | 56<br>37                   | 20<br>8              | 89<br>62               | 168<br>125         | 165<br>159         | 3             |                    | 40<br>26          | 44<br>43        | 10               | 31<br>28      | 62<br>56          |                  |                 |
| apply to me  | 5579                      | 3147            | 1586               | 319             | 40                            | 634                  | 212                    | 482             | 41                               | 453                           | 2883              | 2023             | 1450                            | 1468       | 1492                     | 699                        | 86                   | 1117                   | 2563               | 3016               | 84            | 2395               | 488               | 546             | 210              | 505           | 852               | 321              | 111             |
| Prefer not to answer<br>Total  | <b>405</b><br>10759       | <b>178</b> 6682 | <b>102</b><br>3063 | <b>0</b><br>720 | -                             | <b>69</b><br>1094    | <b>33</b><br>718       | 43<br>1119      | <b>3</b><br>92                   | <b>23</b><br>987              | <b>88</b><br>5640 | <b>8</b> 5124    | <b>93</b><br>4285               | 66<br>3226 | <b>86</b><br>4132        | <b>58</b><br>2398          | <b>3</b><br>382      | <b>97</b><br>2940      | <b>272</b><br>6025 | <b>133</b><br>5614 | 3<br>166      | <b>220</b><br>4727 | <b>32</b><br>1103 | 26<br>1073      | <b>10</b><br>453 | 28<br>1126    | <b>62</b><br>2084 | <b>14</b><br>495 | <b>7</b><br>257 |

## Item 9 (Homelessness):

| ltem  | Overall              | Female gender | Male gender         | Other gender | American Indian/Alaska Native | Asian/Asian-American | Black/African-American | Hispanic/Latinx  | Pacific Islander/Native Hawaiian | Two or more races/ethnicities | White               | First-generation    | Eligible for need-based funding | LGBTQI+             | Students with disability | Students with dependent(s) | Former foster youth | Attending fully online | 2-year colleges     | 4-year colleges | North Central | North Puget Sound   | Northeast         | Northwest         | Peninsula        | South Central     | South Puget Sound | Southeast         | Southwest            |
|---|----------------------|---------------|---------------------|--------------|-------------------------------|----------------------|------------------------|------------------|----------------------------------|-------------------------------|---------------------|---------------------|---------------------------------|---------------------|--------------------------|----------------------------|---------------------|------------------------|---------------------|-----------------|---------------|---------------------|-------------------|-------------------|------------------|-------------------|-------------------|-------------------|----------------------|
| Q9 - In the past 12 mon   | ths, hav             | ve you        | slept               | in a         | ny o                          | fthe                 | follo                  | wing             | place                            | es du                         | e to l              | oss of              | fhous                           | ing, e              | cono                     | mic h                      | ardsi               | hip, o                 | r a sin             | nilar r         | easo          | n (che              | eck al            | l that            | арр              | ly):              |                   |                   |                      |
| Temporarily staying<br>with relative, friend or<br>couch surfing until I<br>find other housing  | 780                  | 437           | 211                 | 61           | 14                            | 55                   | 68                     | 68               | 7                                | 89                            | 358                 | 404                 | 347                             | 254                 | 347                      | 171                        | 37                  | 212                    | 426                 | 354             | 8             | 290                 | 79                | 77                | 28               | 78                | 171               | 20                | 15                   |
| In a camper or RV<br>without a permanent<br>home to return to   | 103                  | 45            | 31                  | 17           | 3                             | 1                    | 3                      | 5                | 0                                | 7                             | 69                  | 59                  | 52                              | 39                  | 63                       | 31                         | 8                   | 30                     | 69                  | 34              | 1             | 25                  | 15                | 5                 | 9                | 12                | 30                | 2                 | 4                    |
| Temporarily at a hotel or motel without a permanent home to return to   | 140                  |               |                     |              |                               |                      |                        | 8                |                                  |                               | 58                  |                     |                                 |                     |                          | 37                         |                     |                        | 82                  |                 |               |                     | 14                | 11                |                  | 14                | 32                |                   | 3                    |
| In closed area/space with roof not meant for human habitation (such as abandoned building; car, truck, or van; encampment or tent; unconverted garage, attic, or basement; etc.) At outdoor location (such as street, | 114                  |               |                     |              |                               |                      |                        | 13               |                                  |                               | 54                  | 64                  | 56                              |                     |                          |                            |                     |                        |                     |                 |               | 24                  | 18                |                   |                  |                   |                   |                   | 4                    |
| sidewalk or alley; bus<br>or train stop;<br>campground or<br>woods, park, beach, or<br>riverbed; under bridge<br>or overpass)<br>At a treatment center<br>(such as detox.   | 49                   | 18            | 18                  | 5            | 1                             | 4                    | 3                      | 3                | 2                                | 6                             | 19                  | 25                  | 21                              | 15                  | 28                       | 18                         | 13                  | 17                     | 30                  | 19              | 1             | 16                  | 4                 | 4                 | 4                | 3                 | 14                | 1                 | 1                    |
| hospital, etc.)   | 45                   | 22            | 12                  | 4            | 0                             | 3                    | 0                      | 2                | 1                                | 10                            | 20                  | 27                  | 19                              | 20                  | 34                       | 6                          | 7                   | 6                      | 30                  | 15              | 0             | 18                  | 4                 | 5                 | 3                | 2                 | 11                | 0                 | 2                    |
| or independent living<br>program  | 63                   | 29            | 23                  | 3            | 0                             | 3                    | 5                      | 9                | 0                                | 2                             | 32                  | 42                  | 31                              | 16                  | 30                       | 27                         | 9                   | 21                     | 51                  | 12              | 1             | 25                  | 6                 | 4                 | 5                | 9                 | 11                | 0                 | 2                    |
| At an overnight shelter<br>At a group home such<br>as halfway house or<br>residential program<br>for mental health or   | 31                   | 10            | 12                  | 2            | 0                             | 1                    | 2                      | 1                | 1                                | 2                             | 13                  | 17                  | 8                               | 6                   | 15                       | 10                         | 7                   | 12                     | 27                  | 4               | 0             | 12                  | 6                 | 0                 | 1                | 3                 | 8                 | 0                 | 1                    |
| substance abuse None of the above apply to me Prefer not to answer Total  | 7608<br>392<br>8362  | 4436<br>155   |                     | 441<br>1     | 81<br>3                       | 819<br>59<br>957     |                        | 710<br>34<br>855 |                                  | 603<br>24                     | 3871<br>80<br>4588  | 3023<br>13<br>3763  | 2390<br>96<br>3092              | 2025<br>62          |                          | 1234<br>65                 | 160<br>6            | 1679<br>92             | 266                 | 3989            | 115           | 3181<br>222<br>3877 | 703<br>28<br>878  | 28                | 288              | 710<br>22<br>866  |                   | 404<br>4          | 1<br>159<br>6<br>198 |
| Q9B - Did you sleep in t  | his plac             | e/the         | se pla              | ices         | beca                          | use y                | ou h                   | ad no            | acc                              | ess t                         | o cam               | pus h               | ousin                           | g bet               | ween                     | acade                      | emic                | terms                  | ?                   |                 |               |                     |                   |                   |                  |                   |                   |                   | $\dashv$             |
| Yes<br>No<br>Prefer not to answer<br>Total  | 55<br>43<br>8<br>106 | 20<br>4       | 16<br>11<br>2<br>29 | 9            | 0                             | 1<br>5<br>1          | 2<br>1<br>0<br>3       | 7<br>2<br>0<br>9 | 0                                | 9<br>6<br>2<br>17             | 21<br>24<br>2<br>47 | 21<br>27<br>2<br>50 | 23<br>17<br>3<br>43             | 25<br>25<br>3<br>53 | 33<br>26<br>1<br>60      | 7<br>2<br>2<br>11          | 2<br>1<br>2<br>5    | 10<br>4<br>0<br>14     | 18<br>13<br>2<br>33 |                 | 0<br>0<br>0   | 17<br>13<br>3<br>33 | 7<br>3<br>0<br>10 | 9<br>9<br>2<br>20 | 1<br>1<br>0<br>2 | 7<br>6<br>1<br>14 | 9<br>5<br>2<br>16 | 5<br>6<br>0<br>11 | 0<br>0<br>0          |

## Items 10-11 (Healthcare Access):

| Item  Q10 - In the past 12 mo Always true | nths, I v   | vas ab<br>Female gender | le to            |       | g ss Harican Indian/Alaska Native | e hea<br>98<br>Asian/Asian-American | 80 <b>up</b> Black/African-American | % as a Hispanic/Latinx |              | ses Two or more races/ethnicities | apiyw<br>1eede<br>2314 | Pirst-generation  | Eligible for need-based funding | 1030      | Students with disability | Students with dependent(s) | 10 Former foster youth | 9609<br>Attending fully online | 2-year colleges    | 4-year colleges | North Central | North Puget Sound  | & Northeast     | Northwest 376   | 681 Peninsula   | South Central   | South Puget Sound |     | Southwest |
|---|-------------|-------------------------|------------------|-------|-----------------------------------|-------------------------------------|-------------------------------------|------------------------|--------------|-----------------------------------|------------------------|-------------------|---------------------------------|-----------|--------------------------|----------------------------|------------------------|--------------------------------|--------------------|-----------------|---------------|--------------------|-----------------|-----------------|-----------------|-----------------|-------------------|-----|-----------|
| Sometimes true                            | 2961        | 1720                    | 706              |       |                                   | 247                                 | 136                                 | 246                    | 15           | 263                               | 1610                   | 1245              | 1131                            | 1095      | 1273                     | 485                        | 80                     | 643                            | 1336               |                 | 29            | 1181               | 252             | 341             | 99              | 287             | 506               | _   | _         |
| Never true                                | 489         | 258                     | 154              | 35    | 3                                 | 57                                  | 41                                  | 81                     | 7            | 33                                | 191                    | 239               | 199                             | 129       | 170                      | 112                        | 18                     | 112                            | 256                | 233             | 7             | 225                | 47              | 47              | 13              | 45              | 75                |     |           |
| Does not apply                            | 631         | 336                     | 215              | 15    | 7                                 | 113                                 | 53                                  | 89                     | 3            | 35                                | 209                    | 219               | 189                             | 93        | 98                       | 91                         | 10                     | 117                            | 339                | 292             | 12            | 282                | 43              | 54              | 24              | 55              | 102               | 52  | 6         |
| Prefer not to answer                      | 215         | 96                      | 62               | 8     | 2                                 | 37                                  | 21                                  | 13                     | 6            | 17                                | 54                     | 47                | 52                              | 35        | 41                       | 28                         | 4                      | 56                             | 140                | 75              | 1             | 109                | 21              | 17              | 9               | 16              | 34                | 3   | 2         |
| Total                                     | 8679        | 5085                    | 2389             | 514   | 100                               | 940                                 | 454                                 | 827                    | 64           | 722                               | 4378                   | 3510              | 2896                            | 2382      | 2810                     | 1500                       | 213                    | 2024                           | 4244               | 4435            | 124           | 3626               | 802             | 835             | 334             | 808             | 1428              | 428 | 181       |
|   |             |                         |                  |       |                                   |                                     |                                     |                        |              |                                   |                        |                   |                                 |           |                          |                            |                        |                                |                    |                 |               |                    |                 |                 |                 |                 |                   |     |           |
| Q10B - What prevented                     | you fro     | m acc                   | essin            | g the | hea                               | lth ca                              | re se                               | rvice                  | s yo         | u ne                              | eded                   | (checl            | all ti                          | nat ap    | ply):                    |                            |                        |                                |                    |                 |               |                    |                 |                 |                 |                 |                   |     |           |
| I don't have health                       |             |                         |                  |       |                                   |                                     |                                     |                        |              |                                   |                        |                   |                                 |           |                          |                            |                        |                                |                    |                 |               |                    |                 |                 |                 |                 |                   |     |           |
| insurance                                 | 459         | 235                     | 165              | 32    | 7                                 | 40                                  | 44                                  | 91                     | 6            | 29                                | 190                    | 249               | 216                             | 123       | 144                      | 88                         | 21                     | 126                            | 257                | 202             | 6             | 219                | 38              | 34              | 9               | 48              | 78                | 11  | 11        |
| I have health                             |             | 200                     |                  |       |                                   |                                     |                                     |                        | Ŭ            |                                   | .,,                    |                   |                                 | .20       |                          |                            |                        |                                |                    |                 |               |                    | -               |                 |                 |                 |                   | l   |           |
| insurance but it still                    |             |                         |                  |       |                                   |                                     |                                     |                        |              |                                   |                        |                   |                                 |           |                          |                            |                        |                                |                    |                 |               |                    |                 |                 |                 |                 |                   |     |           |
| costs too much                            | 1253        | 757                     | 295              | 123   | 14                                | 118                                 | 62                                  | 104                    | 4            | 112                               | 684                    | 547               | 495                             | 475       | 579                      | 236                        | 39                     | 297                            | 551                | 702             | 9             | 518                | 102             | 156             | 46              | 109             | 192               | 66  | 32        |
| I wasn't able to find a                   |             | ,                       |                  |       |                                   |                                     |                                     |                        |              |                                   |                        | · · · ·           | .,,                             |           |                          | 200                        |                        |                                |                    | , 52            |               |                    |                 |                 |                 |                 |                   |     |           |
| care provider                             | 1120        | 653                     | 235              | 164   | 11                                | 72                                  | 40                                  | 72                     | 3            | 113                               | 686                    | 459               | 438                             | 523       | 616                      | 191                        | 29                     | 244                            | 431                | 689             | 6             | 436                | 99              | 160             | 29              | 109             | 190               | 52  | 26        |
| I was lacking                             |             |                         |                  |       | - "                               |                                     |                                     |                        |              |                                   |                        |                   |                                 |           |                          |                            |                        |                                |                    |                 |               |                    |                 |                 |                 |                 |                   |     |           |
| information                               | 717         | 376                     | 195              | 88    | 4                                 | 67                                  | 40                                  | 62                     | 5            | 59                                | 381                    | 284               | 260                             | 312       | 323                      | 77                         | 23                     | 132                            | 262                | 455             | 6             | 285                | 70              | 99              | 11              | 69              | 122               | 34  | 9         |
| Other (please specify)                    | 719         | 422                     | 161              | 93    |                                   | 40                                  | 30                                  | 53                     | 2            | 72                                | 428                    | 327               | 305                             | 277       | 363                      | 162                        |                        | 166                            | 349                | 370             | 8             | 275                | 64              | 80              |                 | 56              |                   |     | _         |
| Prefer not to answer                      | 363         | 200                     | 89               | 30    | 1                                 | 45                                  | 18                                  | 28                     | 5            | 30                                | 156                    | 121               | 117                             | 110       | 101                      | 47                         | 6                      | 64                             | 201                | 162             | 5             | 149                | 33              | 35              | 11              | 34              | 73                | _   | _         |
| Total                                     | 4631        | 2643                    | 1140             |       | 47                                | 382                                 | 234                                 | 410                    | 25           | 415                               | 2525                   | 1987              | 1831                            | 1820      | 2126                     | 801                        | 143                    | 1029                           | 2051               | 2580            | 40            | 1882               | 406             | 564             | 143             | 425             | 781               |     |           |
|   |             |                         |                  |       |                                   |                                     |                                     |                        |              |                                   |                        |                   |                                 |           |                          |                            |                        |                                |                    |                 |               |                    |                 |                 |                 |                 |                   |     |           |
| Q11 - In the past 12 mo                   | nths, I w   | as ab                   | le to a          | acces | ss th                             | e men                               | ital /                              | beha                   | vio          | al he                             | alth s                 | servic            | es I ne                         | eded      |                          |                            |                        |                                |                    |                 |               |                    |                 |                 |                 |                 |                   |     |           |
| Always true                               | 2958        | 1784                    | 858              | 149   | 41                                | 334                                 | 119                                 | 261                    | 24           | 239                               | 1641                   | 1195              | 904                             | 751       | 971                      | 506                        | 73                     | 710                            | 1424               | 1534            | 46            | 1202               | 300             | 264             | 107             | 301             | 473               | 134 | 84        |
| Sometimes true                            | 2191        | 1354                    | 467              | 222   | -                                 | 164                                 | 84                                  | 197                    | 13           | 212                               | 1241                   | 900               | 788                             | 929       | 1050                     | 326                        |                        | 483                            | 973                |                 |               | 875                | 197             | 256             |                 | 196             |                   | _   | _         |
| Never true                                | 1041        | 639                     | 230              | _     |                                   | 109                                 | 61                                  | 129                    | 5            | 101                               | 504                    | 486               |                                 | 381       | 460                      | 204                        | 40                     | 242                            | 521                |                 | 11            | 445                | 94              | 112             |                 | 101             | 171               | _   | _         |
| Does not apply                            | 2010        | 1118                    | 719              | _     | _                                 | 273                                 |                                     | 206                    |              | 139                               | 873                    | 831               | 446<br>637                      | 246       | 228                      | 401                        | 31                     | 481                            | 1038               |                 |               | 870                | 172             |                 | 95              | 168             |                   |     |           |
| Prefer not to answer                      | 390         | 190                     | 115              | 11    | 3                                 | 60                                  | 30                                  | 34                     | 6            | 31                                | 119                    | 98                | 121                             | 75        | 101                      | 63                         | 7                      | 108                            | 249                | 141             | 3             | 196                | 31              | 31              | 17              | 36              | 59                | _   | _         |
| Total                                     | 8590        | 5085                    | 2389             | 514   | 100                               | 940                                 | 454                                 | 827                    | 64           | 722                               | 4378                   | 3510              | 2896                            | 2382      | 2810                     | 1500                       | 213                    | 2024                           | 4205               |                 | 124           | 3588               | 794             | 820             | 331             | 802             | 1415              |     | _         |
|   |             |                         |                  |       |                                   |                                     |                                     |                        |              |                                   |                        |                   |                                 |           |                          |                            |                        |                                |                    |                 |               |                    |                 |                 |                 |                 |                   |     |           |
| Q11B - What prevented                     | you fro     | m acc                   | essing           | g the | mer                               | ıtal /                              | beha                                | viora                  | l he         | alth                              | servic                 | es yo             | u nee                           | ded (d    | heck                     | all th                     | at ap                  | ply):                          |                    |                 |               |                    |                 |                 |                 |                 |                   |     |           |
| I don't have health                       |             |                         |                  |       |                                   |                                     |                                     |                        |              |                                   |                        |                   |                                 |           |                          |                            |                        |                                |                    |                 |               |                    |                 |                 |                 |                 |                   |     |           |
| insurance and it costs                    |             |                         |                  |       |                                   |                                     |                                     |                        |              |                                   |                        |                   |                                 |           |                          |                            |                        |                                |                    |                 |               |                    |                 |                 |                 |                 |                   |     |           |
| too much                                  | 323         | 197                     | 89               | 24    | 3                                 | 30                                  | 25                                  | 59                     | 1            | 23                                | 150                    | 176               | 157                             | 108       | 120                      | 64                         | 16                     | 89                             | 190                | 133             | 4             | 151                | 29              | 23              | 4               | 38              | 55                | 9   | 6         |
| I have health                             | 323         | .,,,                    | 0,               | 24    |                                   | 50                                  | 2.5                                 | 3,7                    |              | 2.5                               | .50                    | .,, 0             | .57                             | .00       | .20                      | 04                         | 10                     | 37                             | .,,0               | 133             | 7             | .51                | 27              | 23              |                 | 50              | 55                |     | "         |
| insurance but it still                    |             |                         |                  |       |                                   |                                     |                                     |                        |              |                                   |                        |                   |                                 |           |                          |                            |                        |                                |                    |                 |               |                    |                 |                 |                 |                 |                   |     |           |
| costs too much                            | 993         | 634                     | 192              | 113   | 11                                | 84                                  | 29                                  | 90                     | 2            | 109                               | 571                    | 433               | 387                             | 459       | 509                      | 162                        | 26                     | 235                            | 437                | 556             | 8             | 434                | 77              | 121             | 31              | 87              | 151               | 48  | 20        |
| I wasn't able to find a                   |             |                         |                  |       |                                   | '                                   |                                     |                        | _            |                                   |                        | .55               |                                 |           |                          |                            |                        |                                |                    | -55             | J             |                    |                 |                 | ,               |                 |                   |     | -"        |
| care provider                             | 1162        | 720                     | 221              | 158   | 18                                | 73                                  | 38                                  | 78                     | 4            | 133                               | 708                    | 472               | 477                             | 572       | 685                      | 210                        | 43                     | 255                            | 485                | 677             | 8             | 465                | 105             | 173             | 39              | 100             | 186               | 46  | 24        |
| I had difficulty finding                  |             | . 25                    |                  |       | .5                                |                                     | - 50                                |                        | ·            | .50                               | . 55                   |                   |                                 |           |                          |                            |                        |                                | .00                | 2               | J             |                    |                 | 5               |                 | .00             |                   |     | -         |
| an available                              |             |                         |                  |       |                                   |                                     |                                     |                        |              |                                   |                        |                   |                                 |           |                          |                            |                        |                                |                    |                 |               |                    |                 |                 |                 |                 |                   |     |           |
| appointment                               | 1364        | 819                     | 282              | 182   | 14                                | 80                                  | 31                                  | 108                    | 5            | 145                               | 849                    | 568               | 526                             | 669       | 795                      | 229                        | 47                     | 284                            | 544                | 820             | 2             | 535                | 126             | 184             | 42              | 140             | 208               | 81  | 32        |
|   |             |                         |                  |       |                                   |                                     |                                     |                        |              |                                   |                        |                   |                                 |           |                          |                            |                        |                                |                    |                 |               |                    |                 |                 |                 |                 |                   |     |           |
| I wasn't sure where to                    | 1106        | 724                     | 254              | 133   | 13                                | 117                                 | 63                                  | 119                    | 5            | 119                               | 628                    | 461               | 450                             | 524       | 523                      | 129                        | 29                     | 250                            | 504                | 682             | 15            | 510                | 112             | 139             | 34              | 107             | 180               | 60  | 19        |
| I wasn't sure where to                    | lian        |                         |                  |       |                                   |                                     |                                     |                        |              |                                   |                        |                   |                                 |           | -20                      |                            |                        |                                |                    | 202             |               |                    | - 12            |                 |                 |                 |                   |     |           |
| go  | 1186<br>406 |                         | 89               | 51    | 7                                 | 19                                  | 18                                  | 36                     | 1            | 51                                | 229                    | 182               | 180                             | 172       | 235                      | 84                         | 13                     | 101                            | 198                | 208             | 1             | 139                | 36              | 50              | 23              | 32              | 88                | 18  | 13        |
| go<br>Other (please specify)              | 406         | 246                     | 89<br>70         | _     | 7                                 | 19<br>42                            | 18<br>22                            | 36<br>32               | 1            | 51<br>17                          | 229<br>103             | 182<br>98         | 180<br>79                       | 172<br>73 | 235<br>81                | 84<br>37                   | 13<br>7                | 101<br>49                      | 198<br>148         |                 | 1             | 139<br>117         | 36<br>19        | 50<br>29        |                 | 32<br>26        | 88<br>51          | _   | _         |
| go  |             |                         | 89<br>70<br>1197 | _     | 7                                 | 19<br>42<br>445                     | 18<br>22<br>226                     | 36<br>32<br>522        | 1<br>5<br>23 | 51<br>17<br>597                   | 229<br>103<br>3238     | 182<br>98<br>2390 | 180<br>79<br>2256               | 73        | 235<br>81<br>2948        | 84<br>37<br>915            | 13<br>7<br>181         | 101<br>49<br>1263              | 198<br>148<br>2506 | 121             | 1<br>5<br>43  | 139<br>117<br>2351 | 36<br>19<br>504 | 50<br>29<br>719 | 23<br>10<br>183 | 32<br>26<br>530 | 88<br>51<br>919   | 9   | 3         |

## Items 12-13, 22 (Technology Access, Childcare Access):

| Item                      | Overall      | Female gender | Male gender | Other gender | American Indian/Alaska Native | Asian/Asian-American | Black/African-American | Hispanic/Latinx | Pacific Islander/Native Hawaiian | Two or more races/ethnicities | White      | First-generation | Eligible for need-based funding | LGBTQI+    | Students with disability | Students with dependent(s) | Former foster youth | Attending fully online | 2-year colleges | 4-year colleges | North Central | North Puget Sound | Northeast  | Northwest | Peninsula | South Central | South Puget Sound | Southeast | Southwest |
|---------------------------|--------------|---------------|-------------|--------------|-------------------------------|----------------------|------------------------|-----------------|----------------------------------|-------------------------------|------------|------------------|---------------------------------|------------|--------------------------|----------------------------|---------------------|------------------------|-----------------|-----------------|---------------|-------------------|------------|-----------|-----------|---------------|-------------------|-----------|-----------|
| Q12 - In the last 30 day  | s, have      | you h         | ad reg      | gular        | acce                          | ss to                | a su                   | itable          | con                              | nput                          | er to      | use fo           | r you                           | r cou      | sewo                     | rk?                        |                     |                        |                 |                 |               |                   |            |           |           |               |                   |           |           |
|                           |              |               |             |              |                               |                      |                        |                 |                                  |                               |            |                  |                                 |            |                          |                            |                     |                        |                 |                 |               |                   |            |           |           |               |                   |           |           |
| Yes                       | 7952         | 4755          | 2249        | _            | 88                            | 883                  | 381                    | 758             | 61                               |                               | 4184       | 3259             |                                 |            | 2639                     | 1333                       |                     | 1842                   | 3774            | 4178            |               | 3302              | 736        |           | 299       | 748           | 1300              | 407       | 170       |
| No                        | 375          | 242           | 88          | _            | 12                            | 30                   | 57                     | 42              | 1                                | 32                            | 141        | 196              | 160                             | 87         | 138                      | 128                        | 24                  | 128                    | 256             | 119             | 6             | 154               | 37         | 28        |           | 39            | 74                | 10        | 6         |
| Does not apply            | 91           | 58            | 25          | _            | 0                             | 9                    | 9                      | 21              | 1                                | 3                             | 35         | 46               | 20                              | 9          | 17                       | 24                         | 3                   | 27                     | 70              | 21              | 1             | 39                | 7          | 10        | _         | 6             | 13                | 3         | 0         |
| Prefer not to answer      | 84           | 30            | 27          | _            | 0                             | 18                   | 7                      | 6               |                                  | 722                           | 18         | 9                | 15                              | 8          | 16                       | 15                         | 242                 | 27                     | 55              | 29              | 2             | 50                | 5          | 8         | _         | 707           | 12                | /24       | 477       |
| Total                     | 8502         | 5085          | 2389        | 514          | 100                           | 940                  | 454                    | 827             | 64                               | 722                           | 4378       | 3510             | 2896                            | 2382       | 2810                     | 1500                       | 213                 | 2024                   | 4155            | 4347            | 124           | 3545              | 785        | 812       | 329       | 797           | 1399              | 421       | 177       |
| Q13 - In the last 30 day  | e have       | vou h         | ad eur      | fficial      | nt in                         | torno                | * 200                  | occ t           |                                  | mnla                          | to vo      | Ir col           | ircow                           | ark2       |                          |                            |                     |                        |                 |                 |               |                   |            |           |           |               |                   |           |           |
| Q13 - III the tast 30 day | s, llave     | you na        | au su       | IIICIE       |                               | terne                | Lace                   | .635 (          | -                                | IIIpte                        | te you     | ar cot           | II SEW                          | JIK:       |                          |                            |                     |                        |                 |                 |               |                   |            |           |           |               |                   |           |           |
| Yes                       | 7457         | 4460          | 2138        | 444          | 81                            | 832                  | 348                    | 728             | 57                               | 631                           | 3934       | 3045             | 2527                            | 2109       | 2405                     | 1277                       | 164                 | 1739                   | 3552            | 3905            | 103           | 3156              | 688        | 712       | 289       | 682           | 1227              | 339       | 161       |
| No                        | 848          | 526           | 200         | _            | 15                            | 76                   | 90                     | 79              | 6                                | 79                            | 383        | 408              | 326                             | 245        | 360                      | 189                        | 44                  | 226                    | 468             | 380             | 16            | 294               | 81         | 84        |           | 106           | 138               | 78        | 15        |
| Does not apply            | 92           | 57            | 22          | _            | 2                             | 12                   | 9                      | 12              | 0                                | 4                             | 37         | 39               | 21                              | 12         | 18                       | 21                         | 4                   | 26                     | 69              | 23              | 2             | 34                | 9          | 10        | _         | 4             | 19                | 2         | 0         |
| Prefer not to answer      | 105          | 42            | 29          | _            | 2                             | 20                   | 7                      | 8               | 1                                | 8                             | 24         | 18               | 22                              | 16         | 27                       | 13                         | 1                   | 33                     | 66              | 39              | 3             | 61                | 7          | 6         | _         | 5             | 15                | 2         | 1         |
| Total                     | 8502         | 5085          | 2389        | _            | 100                           | 940                  | 454                    | 827             | 64                               | 722                           | 4378       | 3510             | 2896                            | 2382       | 2810                     | 1500                       | 213                 | 2024                   | 4155            | 4347            | 124           | 3545              | 785        | 812       | 329       | 797           | 1399              | 421       | 177       |
|                           |              |               |             |              |                               |                      |                        |                 |                                  |                               |            |                  |                                 |            |                          |                            |                     |                        |                 |                 |               |                   |            |           |           |               |                   |           |           |
|                           |              |               |             |              |                               |                      |                        |                 |                                  |                               |            |                  |                                 |            |                          |                            |                     |                        |                 |                 |               |                   |            |           |           |               |                   |           |           |
| Q22 - Are you the pare    | nt, prima    | ary ca        | regiv       | er, or       | gua                           | rdian                | (leg                   | al or i         | nfor                             | mal)                          | of an      | y dep            | ender                           | ıts?       |                          |                            |                     |                        |                 |                 |               |                   |            |           |           |               |                   |           |           |
|                           |              |               |             |              |                               |                      |                        |                 |                                  |                               |            |                  |                                 |            |                          |                            |                     |                        |                 |                 |               |                   |            |           |           |               |                   |           |           |
| Yes                       | 1500         | 1129          | 331         | _            | 33                            | 139                  | 149                    | 188             | 22                               | 103                           | 755        | 905              | 709                             | 213        | 504                      | 1500                       | 78                  | 657                    | 1025            | 475             | 23            | 539               | 171        | 65        | _         | 164           | 342               | 18        | 41        |
| No                        | 6542         | 3931          | 2048        | _            | 66                            | 797                  | 303                    | 630             | 42                               | 619                           | 3618       | 2584             | 2161                            | 2161       | 2298                     | 0                          | 133                 | 1342                   | 2881            | 3661            | 95            | 2785              | 578        |           | 206       | 602           | 975               | 381       | 126       |
| Total                     | 8042         | 5060          | 2379        | 513          | 99                            | 936                  | 452                    | 818             | 64                               | 722                           | 4373       | 3489             | 2870                            | 2374       | 2802                     | 1500                       | 211                 | 1999                   | 3906            | 4136            | 118           | 3324              | 749        | 783       | 309       | 766           | 1317              | 399       | 167       |
|                           |              |               |             |              |                               |                      |                        |                 |                                  |                               |            |                  |                                 |            |                          |                            |                     |                        |                 |                 |               |                   |            |           |           |               |                   |           |           |
| Q22B - Do you need, us    | e, or pla    | an to I       | use ch      | nild c       | are t                         | his a                | cade                   | mic y           | ear?                             |                               |            |                  |                                 |            |                          |                            |                     |                        |                 |                 |               |                   |            |           |           |               |                   |           |           |
| Vas                       | 450          | 260           | 77          | 42           | 7                             | 26                   |                        | 61              | 2                                | /2                            | 216        | 270              | 250                             | 61         | 120                      | /52                        | 20                  | 10/                    | 202             | 450             | -             | 170               |            | 10        | 27        |               | 10/               | _         | 40        |
| Yes                       | 452          | 360           | 77          |              | 26                            | 36                   | 52                     |                 | 3                                | 43                            | 216        | 270              | 250                             | 64         | 138                      | 452                        | 30                  | 184                    | 302             | 150             | 6             | 170               | 50         | 18        |           | 50            | 104               | 6         | 12        |
| No<br>Total               | 1044<br>1496 | 767<br>1127   | 252<br>329  | _            | 26<br>33                      | 102<br>138           | 97                     | 126<br>187      | 19<br>22                         | 103                           | 538<br>754 | 632<br>902       | 456<br>706                      | 148<br>212 | 366<br>504               | 1044<br>1496               | 48<br>78            | <b>471</b> 655         | <b>721</b> 1023 | 323<br>473      | 17<br>23      | <b>367</b> 537    | 121<br>171 | 46        | 76<br>103 | 114           | 238<br>342        | 12<br>18  | 28<br>40  |
| Total                     | 1490         | 1127          | 329         | 31           | 33                            | 130                  | 149                    | 10/             |                                  | 103                           | /54        | 902              | 700                             | 212        | 504                      | 1490                       | /0                  | 055                    | 1023            | 4/3             | 23            | 55/               | 1/ 1       | 64        | 103       | 164           | 342               | 10        | 40        |
| Q22C - To what extent     | do vou :     | ograa         | with 1      | the fr       | allow                         | ing e                | tater                  | ment.           | Lea                              | n affi                        | ord to     | nav              | for ch                          | ild car    | -                        |                            |                     |                        |                 |                 |               |                   |            |           |           |               |                   |           |           |
| QZZC - TO WHAT EXTERN     | ao you a     | Sice          | WILLII I    | Life IC      |                               | mig 5                | tatel                  | ent.            | · ca                             | ı aıl                         | oru tu     | pay              | or cii                          | nu ca      | ·.                       |                            |                     |                        |                 |                 |               |                   |            |           |           |               |                   |           |           |
| Strongly disagree         | 194          | 157           | 30          | 6            | 4                             | 10                   | 24                     | 24              | 2                                | 26                            | 92         | 124              | 132                             | 29         | 76                       | 194                        | 18                  | 91                     | 146             | 48              | 4             | 68                | 25         | 6         | 10        | 23            | 47                | 2         | 6         |
| Disagree                  | 106          | 85            | 19          | _            | 1                             | 4                    | 12                     | 18              | 1                                | 11                            | 51         | 69               | 58                              | 11         | 26                       | 106                        | 5                   | 38                     | 68              | 38              | 1             | 28                | 12         | 6         |           | 16            | 26                | 2         | 4         |
| Undecided                 | 59           | 43            | 11          | _            | 2                             | 9                    | 9                      | 7               | 0                                | 0                             | 25         | 28               | 24                              | 8          | 16                       | 59                         | 3                   | 20                     | 34              | 25              | 0             | 26                | 2          | 2         | 5         | 5             | 16                | 2         | 1         |
| Agree                     | 65           | 56            | 9           | _            | 0                             | 11                   | 5                      | 6               | 0                                | 2                             | 37         | 36               | 25                              | 8          | 13                       | 65                         | 2                   | 27                     | 35              | 30              | 1             | 32                | 9          | 4         | 4         | 5             | 7                 | 0         | 1         |
| Strongly agree            | 27           | 18            | 8           | 1            | 0                             | 2                    | 2                      |                 | 0                                | 4                             | 11         | 13               | 11                              | 8          | 7                        | 27                         | 2                   | 7                      | 18              | 9               | 0             | 16                | 2          | 0         |           | 1             | 8                 | 0         | 0         |
| Total                     | 451          | 359           | 77          | 12           | 7                             | 36                   | 52                     | 60              | 3                                | 43                            | 216        | 270              | 250                             | 64         | 138                      | 451                        | 30                  | 183                    | 301             | 150             | 6             | 170               | 50         | 18        | 26        | 50            | 104               | 6         | 12        |
|                           |              |               |             |              |                               |                      |                        |                 |                                  |                               |            |                  |                                 |            |                          |                            |                     |                        |                 |                 |               |                   |            |           |           |               |                   |           |           |

## Items 14-15 (Resource Utilization):

| Item  | Overall          | Female gender   | Male gender     | Other gender  | American Indian/Alaska Native | Asian/Asian-American | . Black/African-American | Hispanic/Latinx | Pacific Islander/Native Hawaiian | Two or more races/ethnicities | White           | First-generation | Eligible for need-based funding | LGBTQI+        | Students with disability | Students with dependent(s) | Former foster youth | Attending fully online | 2-year colleges | 4-year colleges | North Central | North Puget Sound  | Northeast  | Northwest        | Peninsula     | South Central     | South Puget Sound | Southeast       | Southwest       |
|---|------------------|-----------------|-----------------|---------------|-------------------------------|----------------------|--------------------------|-----------------|----------------------------------|-------------------------------|-----------------|------------------|---------------------------------|----------------|--------------------------|----------------------------|---------------------|------------------------|-----------------|-----------------|---------------|--------------------|------------|------------------|---------------|-------------------|-------------------|-----------------|-----------------|
| Q14 - In the past 6 mon   | tns, wni         | cn of           | tne fo          | ollow         | ing c                         | omm                  | unit                     | y and           | pub                              | uc re                         | esour           | es na            | ve yo                           | u use          | a (cne                   | eck al                     | l tha               | appl                   | y):             |                 |               |                    |            |                  |               |                   |                   |                 |                 |
| Tax refunds (including<br>EITC)<br>Basic Food / SNAP                          | 834              | 525             | 233             | 43            | 14                            | 74                   | 35                       | 77              | 4                                | 78                            | 474             | 413              | 397                             | 267            | 347                      | 249                        | 25                  | 224                    | 376             | 458             | 8             | 304                | 94         | 77               | 30            | 87                | 143               | 54              | 23              |
| (food benefits)   | 1220             | 823             | 264             | 92            | 30                            | 68                   | 101                      | 162             | 16                               | 109                           | 615             | 750              | 740                             | 339            | 549                      | 461                        | 85                  | 432                    | 819             | 401             | 23            | 377                | 138        | 77               | 90            | 160               | 264               | 40              | 35              |
| Medicaid or public  |                  |                 |                 |               |                               |                      |                          |                 |                                  |                               |                 |                  |                                 |                |                          |                            |                     |                        |                 |                 |               |                    |            |                  |               |                   |                   |                 |                 |
| health insurance  | 1639             | 1091            | 371             | 125           | 36                            | 133                  | 91                       | 166             | 12                               | 156                           | 890             | 931              | 992                             | 528            | 792                      | 467                        | 94                  | 493                    | 915             | 724             | 24            | 601                | 190        | 121              | 94            | 165               | 317               | 49              | 56              |
| Any utility assistance<br>programs (e.g. help<br>paying for heat or<br>water) | 381              | 256             | 81              | 29            | 17                            | 20                   | 34                       | 43              | 3                                | 45                            | 184             | 227              | 243                             | 112            | 189                      | 165                        | 30                  | 142                    | 225             | 156             | 6             | 148                | 34         | 25               | 18            | 44                | 72                | 13              | 13              |
| Any community<br>housing assistance<br>programs                               | 251              | 170             | 55              | 20            | 9                             | 10                   | 34                       | 27              | 4                                | 24                            | 122             | 149              | 154                             | 68             | 137                      | 120                        | 22                  | 99                     | 185             | 66              | 6             | 100                | 22         | 20               | 23            | 24                | 45                | 7               | 3               |
| Any community<br>transportation   |                  | 454             |                 |               |                               | 25                   | 4.5                      | -               |                                  |                               |                 |                  |                                 |                |                          |                            |                     |                        |                 |                 |               |                    | 07         |                  |               |                   |                   | 45              |                 |
| assistance programs<br>Veterans benefits                                      | 281<br>413       | 161<br>179      | 72<br>196       |               | 7<br>9                        | 25<br>23             | 16<br>28                 | 23<br>34        | 3<br>7                           | 20<br>44                      | 160<br>232      | 131<br>214       | 129<br>167                      | 131<br>110     | 141<br>203               | 47<br>130                  | 17<br>19            | 51<br>72               | 134<br>184      | 147<br>229      | 4             | 119<br>114         | 27<br>45   | 39<br>27         | 15<br>26      | 20<br>31          | 38<br>124         | 15<br>26        | 5<br>9          |
| SSDI (Social Security   |                  |                 | 27              | 45            |                               |                      | _                        |                 |                                  |                               | 405             |                  | 0.5                             |                | *0.                      |                            |                     |                        |                 | 25              |               |                    |            | اء               | 40            |                   | 25                |                 | اء              |
| Disability Income) Child care assistance                                      | 149<br>139       | 93<br>109       | 37<br>22        | 15<br>3       | 3<br>5                        | 3<br>5               | 7<br>17                  | 8<br>18         | 0                                | 14<br>14                      | 105<br>70       | 90<br>88         | 86<br>89                        | 45<br>22       | 124<br>56                | 61<br>119                  | 23<br>13            | 67<br>59               | 114<br>107      | 35<br>32        | 2             | 30<br>52           | 29<br>13   | 6                | 18<br>14      | 17<br>10          | 36<br>38          | 2               | 5<br>2          |
| SSI (Supplemental   | 139              | 109             | 22              |               | 3                             | 3                    | 17                       | 10              | U                                | 14                            | 70              | 00               | 02                              |                | 50                       | 112                        | ıs                  | 39                     | 107             | 32              |               | 32                 | 13         | v                | 14            | 10                | 36                | - '             |                 |
| Security Income)  | 85               | 45              | 27              | 9             | 2                             | 1                    | 8                        | 9               | 1                                | 9                             | 50              | 54               | 41                              | 24             | 57                       | 34                         | 16                  | 34                     | 66              | 19              | 2             | 26                 | 16         | 3                | 7             | 10                | 16                | 1               | 4               |
| Unemployment compensation or insurance  | 139              | 75              | 51              |               | 5                             | 4                    | 5                        | 15              | 2                                | 11                            | 82              | 82               |                                 |                | 71                       | 50                         |                     | 48                     | 98              |                 | 1             | 54                 | 15         | 13               | 8             | 15                | 25                | 3               | 4               |
| TANF (public cash<br>assistance, formerly                                     | 139              | /3              | 31              | ,             | 3                             | -                    | ,                        | 15              |                                  | - ''                          | 02              | 02               | 00                              | 40             | /1                       | 30                         | - "                 | 40                     | 70              | 41              | ľ             | 54                 | 15         | 13               |               | 15                | 23                | ,               | -               |
| called ADC or ADFC)   | 0                | 76              | 23              | 3             | 5                             | 1                    | 8                        | 12              | 1                                | 5                             | 63              | 75               | 60                              | 19             | 53                       | 87                         | 9                   | 52                     | 91              | 12              | 2             | 36                 | 10         | 5                | 8             | 15                | 23                | 0               | 3               |
| Other (please specify)  | 287              | 196             | 67              | 18            |                               | 19                   | 18                       | 28              | 2                                | 29                            | 160             | 154              | 144                             | 73             | 135                      | 86                         | 14                  | 100                    | 185             | 102             | 6             | 100                | 34         | 22               | 19            | 30                | 51                | 12              | 6               |
| None of the above   | 4726             | 2879            | 1398            |               | 33                            | 606                  | 219                      | 421             | 35                               | 387                           | 2556            | 1713             | 1141                            | 1335           | 1346                     |                            |                     | 1029                   | 2098            | 2628            |               |                    | 387        | 494              | 139           | 422               | 672               | 259             | 89              |
| Prefer not to answer<br>Total   | <b>378</b> 10922 | <b>197</b> 6875 | <b>111</b> 3008 | <b>18</b> 721 | 6<br>185                      | <b>72</b><br>1064    | <b>30</b><br>651         | <b>46</b> 1089  | <b>3</b><br>93                   | <b>32</b><br>977              | <b>112</b> 5875 | <b>96</b> 5167   | <b>120</b> 4563                 | <b>72</b> 3185 | <b>101</b> 4301          | <b>46</b> 2708             | <b>10</b><br>445    | <b>94</b><br>2996      | 238<br>5835     | 140<br>5190     | 5<br>164      | <b>194</b><br>4382 | 24<br>1078 | <b>31</b><br>966 | <b>14</b> 523 | <b>25</b><br>1075 | <b>71</b><br>1935 | <b>9</b><br>491 | <b>2</b><br>259 |
|   |                  |                 |                 |               |                               |                      |                          |                 |                                  |                               |                 |                  |                                 | L.,            |                          | <u> </u>                   | Ļ.,                 |                        |                 |                 | Ļ             |                    |            |                  |               |                   |                   |                 | _               |
| Q15 - In the past 6 mon   | ths, whi         | ch of           | the fo          | ollow         | ing c                         | ampı                 | ıs se                    | rvices          | or r                             | esol                          | urces           | have             | you u                           | sed fo         | r bas                    | ic nee                     | eds (d              | neck                   | all tha         | at app          | ity):         |                    |            | -                | -             |                   | -                 | 1               | $\dashv$        |
| Food resources  | 1291             | 775             | 365             | 107           | 23                            | 163                  | 82                       | 135             | 17                               | 124                           | 623             | 581              | 574                             | 456            | 506                      | 211                        | 53                  | 179                    | 497             | 794             | 18            | 432                | 152        | 160              | 33            | 149               | 203               | 106             | 32              |
| Housing resources   | 581              | 315             | 177             | 65            | 9                             | 92                   | 37                       | 49              | 6                                | 52                            |                 | 231              | 245                             |                | 225                      | 65                         | 19                  | 61                     | 160             | 421             | 6             |                    | 35         | 99               | 6             | 62                | 70                | 68              | 6               |
| Health care   | 667              | 402             | 157             | 80            |                               | 98                   | 22                       | 39              | 5                                | 66                            |                 | 225              | 225                             | 275            | 266                      | 67                         | 13                  | 64                     | 124             | 543             | 3             | 290                | 41         | 109              | 7             | 53                | 56                | 97              | 10              |
| Mental/behavioral   |                  |                 |                 |               |                               |                      |                          |                 |                                  |                               |                 |                  |                                 |                |                          |                            |                     |                        |                 |                 |               |                    |            |                  |               |                   |                   |                 |                 |
| health services   | 609              | 359             | 146             |               |                               | 57                   | 23<br>12                 | 48              | 3                                | 62<br>5                       | 358             | 242              |                                 | 295            | 349                      | 72<br>67                   |                     | 73<br>21               | 187             | 422             | 4             | 239                | 54<br>7    | 76               | 19            | 66                | 75                | 54              | 21              |
| Childcare<br>Navigation/case  | 77               | 59              | 14              | 2             | 1                             | 8                    | 12                       | 12              | 1                                | 5                             | 30              | 43               | 42                              | 10             | 20                       | 6/                         | 7                   | 21                     | 55              | 22              | 2             | 34                 | /          | 1                | 8             | 6                 | 14                | 4               | 1               |
| management  | 157              | 80              | 49              | 23            | 1                             | 22                   | 14                       | 15              | 1                                | 15                            | 75              | 76               | 79                              | 56             | 85                       | 33                         | 11                  | 31                     | 77              | 80              | 1             | 56                 | 11         | 17               | 8             | 19                | 30                | 8               | 5               |
| Other (please specify)  | 186              | 112             | 49              | _             |                               | 9                    | 19                       | 28              | 1                                | 21                            | 87              | 100              | 95                              | 52             | 99                       | 58                         |                     | 61                     | 138             | 48              | 4             | 83                 | 15         | 11               | 16            | 16                | 33                | 4               | 4               |
| None of the above   | 5601             | 3484            | 1628            | 282           |                               | 614                  | 287                      | 559             | 41                               | 481                           | 3016            |                  |                                 |                | 1720                     |                            |                     | 1595                   | 2964            | 2637            | 89            |                    |            | 487              | 234           | 509               | 977               | 201             | 108             |
| Prefer not to answer  | 269              | 136             | 84              | 6             | 2                             | 52                   | 18                       | 30              | 4                                | 23                            | 78              | 60               | 80                              | 52             | 71                       | 34                         | 6                   | 66                     | 167             | 102             | 5             | 143                | 13         | 19               | 12            | 20                | 51                | 2               | 3               |
| Total   | 9438             | 5722            | 2669            | 667           | 120                           | 1115                 | 514                      | 915             | 79                               | 849                           | 4909            | 3962             | 3361                            | 2884           | 3341                     | 1666                       | 261                 | 2151                   | 4369            | 5069            | 132           | 3868               | 859        | 979              | 343           | 900               | 1509              | 544             | 190             |
|   |                  |                 |                 |               |                               |                      |                          |                 |                                  |                               |                 |                  |                                 |                |                          |                            |                     |                        |                 |                 |               |                    |            |                  |               |                   |                   |                 |                 |

# **Response Counts: Demographic Items**

| Item  | Count  | Percent |
|---|--------|---------|
| COLLEGE SELECTION - What college or university do you a | ttend? |         |
|   |        |         |
| Bellevue College  | 415    | 4.25%   |
| Bellingham Technical College                            | 34     | 0.35%   |
| Big Bend Community College                              | 135    | 1.38%   |
| Cascadia College  | 151    | 1.55%   |
| Central Washington University                           | 566    | 5.79%   |
| Columbia Basin College                                  | 177    | 1.81%   |
| Eastern Washington University                           | 453    | 4.64%   |
| Everett Community College                               | 75     | 0.77%   |
| Grays Harbor College                                    | 86     | 0.88%   |
| Green River College                                     | 184    | 1.88%   |
| Highline College  | 122    | 1.25%   |
| Lake Washington Institute of Technology                 | 218    | 2.23%   |
| Lower Columbia College                                  | 66     | 0.68%   |
| North Seattle College                                   | 238    | 2.44%   |
| Olympic College   | 115    | 1.18%   |
| Peninsula College                                       | 166    | 1.70%   |
| Pierce College  | 467    | 4.78%   |
| Renton Technical College                                | 64     | 0.65%   |
| Seattle Central College                                 | 374    | 3.83%   |
| Seattle University                                      | 188    | 1.92%   |
| Shoreline Community College                             | 95     | 0.97%   |
| South Puget Sound Community College                     | 291    | 2.98%   |
| South Seattle College                                   | 158    | 1.62%   |
| Spokane Community College                               | 194    | 1.99%   |
| Spokane Falls Community College                         | 197    | 2.02%   |
| Tacoma Community College                                | 323    | 3.31%   |
| The Evergreen State College                             | 161    | 1.65%   |
| University of Washington - Bothell                      | 504    | 5.16%   |
| University of Washington - Seattle                      | 1342   | 13.73%  |
| University of Washington - Tacoma                       | 371    | 3.80%   |
| Walla Walla Community College                           | 93     | 0.95%   |
| Washington State University - Everett                   | 8      | 0.08%   |
| Washington State University - Global                    | 120    | 1.23%   |
| Washington State University - Pullman                   | 475    | 4.86%   |
| Washington State University - Spokane                   | 56     | 0.57%   |
| Washington State University - Tri-Cities                | 74     | 0.76%   |
| Washington State University - Vancouver                 | 134    | 1.37%   |
| Western Washington University                           | 652    | 6.67%   |
| Whatcom Community College                               | 229    | 2.34%   |
| Total   | 9771   |         |

| Item  | Count      | Percent     |
|---|------------|-------------|
| Q18 - How do you usually describe your race and/or ethnicity?             |            |             |
|   |            |             |
| White   | 4378       | 54.72%      |
| African, African American, or Black                                       | 454        | 5.67%       |
| Hispanic or Latinx  | 827        | 10.34%      |
| American Indian or Alaska Native or INdigenous                            | 100        | 1.25%       |
| Middle Eastern or North African or Arab or Arab American                  | 80         | 1.00%       |
| Southeast Asian   | 255        | 3.19%       |
| Pacific Islander or Native Hawiian  | 64         | 0.80%       |
| Asian or Asian-American   | 940        | 11.75%      |
| Two or more race/ethnicies  | 722        | 9.02%       |
| Other (please specify)  | 181        | 2.26%       |
| Total   | 8001       |             |
|   |            |             |
| Q19 - With which gender do you most identify?                             |            |             |
|   | •          |             |
| Woman   | 5085       | 63.23%      |
| Man   | 2389       | 29.71%      |
| Non-binary  | 467        | 5.81%       |
| Not listed  | 101        | 1.26%       |
| Total   | 8042       |             |
|   |            |             |
| Q20 - Do you identify as a member of the LGBTQI+ community?               |            |             |
|   |            |             |
| Yes   | 2382       | 29.80%      |
| No  | 5610       | 70.20%      |
| Total   | 7992       |             |
|   |            |             |
| Q21 - Are you living with a physical, mental/emotional, and/or learning   | disability | y?          |
|   |            |             |
| Yes   | 2810       | 35.04%      |
| No  | 5209       | 64.96%      |
| Total   | 8019       |             |
|   |            |             |
| Q22 - Are you the parent, primary caregiver, or guardian (legal or inform | nal) of an | у           |
| dependents?   |            |             |
| Voc   | 4500       | 10.050/     |
| Yes   | 1500       | 18.65%      |
| No  | 6542       | 81.35%      |
| Total   | 8042       |             |
|   |            |             |
| Q23 - Have you ever served, or are you currently serving, in the U.S. Arm | ed Force   | s, Military |
| Reserves, or National Guard?  |            |             |
| Voc   | 255        | / 200/      |
| Yes   | 355        | 4.39%       |
| No Total  | 7724       | 95.61%      |
| Total   | 8079       |             |

| Item   | Count     | Percent  |
|--|-----------|----------|
| Q24 - Have you ever been in foster care?   |           |          |
|  |           |          |
| Yes  | 213       | 2.64%    |
| No   | 7866      | 97.36%   |
| Total  | 8079      |          |
|  |           |          |
| Q24B - Were you in foster care after your 1st birthday?                          |           |          |
|  |           | <b>.</b> |
| Yes  | 166       | 77.93%   |
| No   | 47        | 22.07%   |
| Total  | 213       |          |
|  |           |          |
| Q24C - Did you "age out" of foster care?   |           |          |
|  |           | T        |
| Yes  | 48        | 28.92%   |
| No   | 118       | 71.08%   |
| Total  | 166       |          |
|  |           |          |
| Q25 - Which of the following best describes your academic program?               |           |          |
|  | 1         | T        |
| Pre-college or basic education classes   | 416       | 5.18%    |
| Certificate  | 271       | 3.37%    |
| Apprenticeship   | 23        | 0.29%    |
| College general education requirements   | 484       | 6.02%    |
| Associate degree   | 2134      | 26.56%   |
| Bachelor's degree  | 3280      | 40.82%   |
| Graduate degree  | 802       | 9.98%    |
| Doctoral or professional degree  | 361       | 4.49%    |
| I am not pursuing a degree or certificate  | 265       | 3.30%    |
| Total  | 8036      |          |
|  |           |          |
| Q26 - What is the highest level of education completed by any of your guardians? | parents a | nd/or    |
|  |           |          |
| 8th grade or lower   | 330       | 4.11%    |
| Between 9th and 12th grade (but no high school diploma)                          | 291       | 3.63%    |
| High school diploma  | 1132      | 14.10%   |
| GED  | 170       | 2.12%    |
| Some college (but no college degree)   | 973       | 12.12%   |
| College certificate or diploma   | 469       | 5.84%    |
| Associate's degree   | 611       | 7.61%    |
| Bachelor's degree  | 1995      | 24.85%   |
| Graduate degree  | 1708      | 21.28%   |
| I don't know   | 348       | 4.34%    |
| Total  | 8027      |          |

| Item  | Count              | Percent   |
|---|--------------------|-----------|
| Q27 - As of today, are you attending college full-time or part-ti                               | me?                |           |
|   |                    |           |
| Full-time (at least 12 credits)   | 6075               | 76.06%    |
| Part-time (less than 12 credits)  | 1912               | 23.94%    |
| Total   | 7987               |           |
|   |                    |           |
| Q28 - Are you attending classes fully online?   |                    |           |
|   |                    |           |
| Yes   | 2024               | 25.19%    |
| No  | 6012               | 74.81%    |
| Total   | 8036               |           |
|   |                    |           |
| Q29 - Are you currently receiving income-based financial aid fo                                 | r vour education   | (for      |
| example: Pell Grant, Washington College Grant, need-based sci                                   |                    | •         |
|   |                    |           |
| Yes   | 2896               | 36.06%    |
| No  | 4436               | 55.24%    |
| Don't know  | 698                | 8.69%     |
| Total   | 8030               |           |
|   |                    |           |
| Q30 - What is your current employment status?   |                    |           |
|   | 1                  | <b>.</b>  |
| Employed full-time  | 1206               | 15.04%    |
| Employed part-time  | 2445               | 30.48%    |
| Working multiple part-time jobs   | 419                | 5.22%     |
| Unemployed and currently seeking employment   | 1378               | 17.18%    |
| Unemployed and not currently seeking employment   | 2043               | 25.47%    |
| Other (please specify)  | 530                | 6.61%     |
| Total   | 8021               |           |
|   |                    |           |
| Q30B - Do you receive university funding for a graduate assistated funding for your employment? | intship or other u | niversity |
| ranama for your emproyment.   |                    |           |
|   |                    |           |
| Yes   | 139                | 26.68%    |
| No  | 382                | 73.32%    |
| Total   | 521                |           |