




## **Contents**

- 1. What is Seattle Promise?
- 2. Student Characteristics
- 3. Student Retention
- 4. Fall 2021 Enrollment








Peer Support Academic Support




Wrap-Around Services

**Equity Scholarship** 

Career & Internship Assistance





## **ALL High School Graduates from Seattle Public Schools**

Regardless of GPA, income or country of birth





# B

#### **Seattle Promise Milestones**

# **Structured for Student Success**

#### **Program Milestones**

create a structured path for students to transition from high school and progress to college graduation.



#### APPLY

- Complete Seattle Promise application
- Complete admissions application and choose:
  - North Seattle College
  - Seattle Central College
  - South Seattle College
- Complete financial aid applications—FAFSA/WASFA and college financial aid



#### **PREPARE**

- Participate in Readiness Academy
- Graduate from Seattle public high school
- 6 Participate in Summer Bridge



#### **START**

- Start as a first year Promise scholar
  - · Meet quarterly with advisor
  - · Maintain satisfactory academic progress
- Complete financial aid applications and class registration for second year
- Start as a second year Promise scholar
  - Meet quarterly with advisor
  - Maintain satisfactory academic progress



#### **GRADUATE**

10 Graduate and begin your career or bachelor's degree program

#### **Student Milestone Achievement**

2019-2020

**50%** of eligible seniors apply

**73%** of students submit a FAFSA or WASFA

**59%** of students enroll for fall 2020

2020-2021

**50%** of eligible seniors apply

More than **90%** of students submit a FAFSA or WASFA


TBA: % students enroll for fall 2021





## **Student Characteristics**

ENROLLED FALL 2018	ENROLLED FALL 2019 ENROLLED FALL 202	
Approx. 230	Approx. 380 Approx. 845	
Median Age: 19	Median Age: 20	Median Age: 19
Students of Color: 75%	Students of Color: 72%	Students of Color: 62%
First-generation College Student: 46%	First-generation College Student: 43%	First-generation College Student: 37%
Annual Family Income: <25K: 30% 25-75K: 38% 75-125K: 19% >\$125K: 14%	Annual Family Income: <25K: 24% 25-75K: 42% 75-125K: 18% >\$125K: 16%	Annual Family Income: <25K: 25% 25-75K: 34% 75-125K: 28% >\$125K: 21%



# **Equitably Supporting Students**

- Equity Scholarship for students with the highest financial need
- Prioritization of outreach and retention supports
- Regular retention and persistence check-ups, with an eye on achievement for our students of color
- Regular analysis of completer characteristics

#### **Retention Results**

Seattle Promise retention rates **outperform** general Seattle Colleges retention rates for fall-to-winter, fall-to-spring, and fall-to-fall measures.

Fall-to-winter	2019-20	2020-21	Fall-to-spring	2019-20	2020-21
Seattle Promise	86%	80%	Seattle Promise	75%	69%
Seattle Colleges	73%	77%	Seattle Colleges	58%	62%

https://www.sbctc.edu/colleges-staff/collegeaccess/research-data/first-time-entering-student-outcomes-dashboard.aspx





## **Early Completion Results**

Seattle Promise participants are completing at higher rates than other students in our state and nation.

Completion Rate	2-year	3-year	6-year
Seattle Promise	25%	37%	N/A
Seattle Colleges	18%	19%	-
Washington	20%	28%	34%
National average	13%	-	29%

https://www.sbctc.edu/colleges-staff/collegeaccess/research-data/first-time-entering-student-outcomes-dashboard.aspx







## **Student Enrollment: Projected and Actual**

	2018	2019	2020	2021
Students enrolled (district-wide)	229	399	840	1,100+
Projected enrollment	N/A	390	701	870

## **Strategies and Tactics to Scale**

### 1. Holistic Program Design

- Intentional student-to-staff ratios
  - 1:300 High School Outreach Support
  - 1:100 College Retention Support
- Progressive student milestones

## 2. Cross-organizational partnerships







### **Questions?**

seattlecolleges.edu/promise