

STEM Education Innovation Alliance

Science, Climate & Environment Day February 14, 2018

COLUMBIA CREST A-STEM ACADEMY Ashford, Washington | Eatonville School District

Presentation Slides –

Upcycling, Terracycling and Red Worms: How to Be a "Green" Sustainable School

Engineering with Upcycled Materials

Kayden Dewey Automatic Cat Food Feeder Columbia Crest A+STEM Academy

The Journey to my Invention:

Robot built at Summer Camp Invention

• Tear Apart Pieces from a VCR to assemble the body of a robot

Airplane built at Home

- Paper Towel Roll used as the body
- Toilet Paper Roll underside of wings
- Cut out Cardboard from a Cereal Box for the top side of the wing
- Applesauce Squeeze Pouch Cap for the Propellor

 \rightarrow This has led to designing and building an Automatic Cat Food Feeder

The container is an Ice Cream Bucket





The majority of the materials were found at my house









STEM Education Innovation Alliance

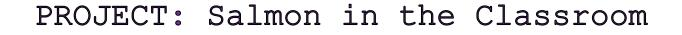
Science, Climate & Environment Day February 14, 2018

BORDEAUX ELEMENTARY SCHOOL Shelton, Washington | Shelton School District

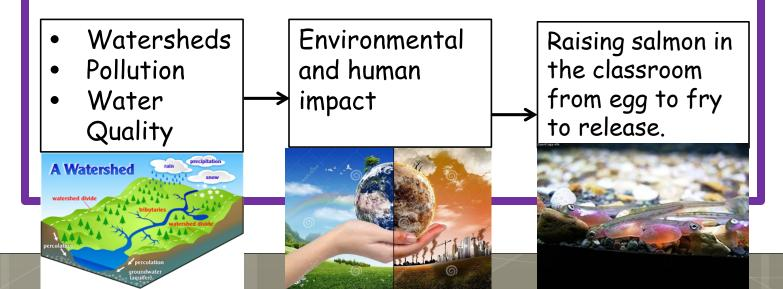
Presentation Slides –

Environmental Factors Affecting Salmon

Environmental Factors Effecting Salmon



WHAT DID WE LEARN FROM THIS PROJECT:



Classroom Investigations

Building Background Knowledge ELA/SCI/SS

Integrated Learning

• ELA







• Science Experiments:

 How do natural materials support healthy water & healthy habitats?



 Performance Task: Demonstration of Learning

Performance Essay: Write an essay educating other students on the importance of clean water for salmon.



Field Experiences • Kids Day at OysterFest

ShellfishWatershedsWater quality

AgricultureElectrical safetyRecycling

Water safetyPuget SoundPet waste



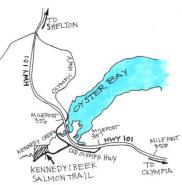




Community Partners: Washington Sea Grant & Skookum Rotary

Field Investigations Kennedy Creek

Observations: Salmon life cycle Chum spawning Courting behaviors





4th Grad^e Fi^eld 0.6servati⁰n

journal



K^enn^edy (r^{eek} Sa\m^on Trai\

Name:



 Community Partners: South Puget Sound Salmon Enhancement group

Salmon Release!

Sweet Water Creek - Belfair

- <u>Observations:</u>
- Healthy riparian zone
 Food Web activity
 Released our fry!





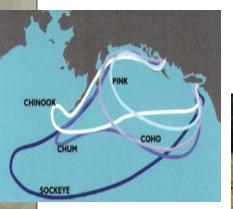
Climate Change

- Air and water temperature is increasing
 Industry
 - Human Growth

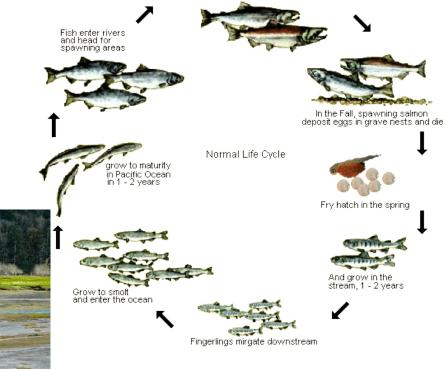


Climate Change Impact on Life Cycle

- Increased temperature **effects** salmon's lifecycle
 - Metabolism
 - Shift in Migration







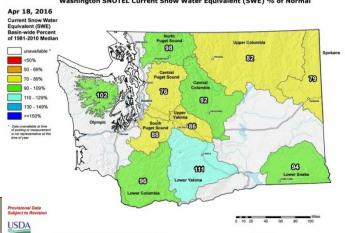
Climate Change Impact on Habitat Summer/Winter • Temperature is increasing (cause)

• Increased temperature effects habitat

- Less snow pack = lower water/stream levels in the summer months
- More rain and flooding = higher water/stream levels in the winter months







Impact on Salmon

Declining salmon population
Loss of important food source
Impact cultural Native traditions



Salmon Release in Belfair





STEM Education Innovation Alliance

Science, Climate & Environment Day February 14, 2018

EVERGREEN MIDDLE SCHOOL Everett, Washington | Everett School District

– Presentation Slides –

Energy Matters: Applying NGSS to Energy Conservation in Schools





Energy Matters: Applying NGSS to Energy Conservation in Schools





Goals and Partners














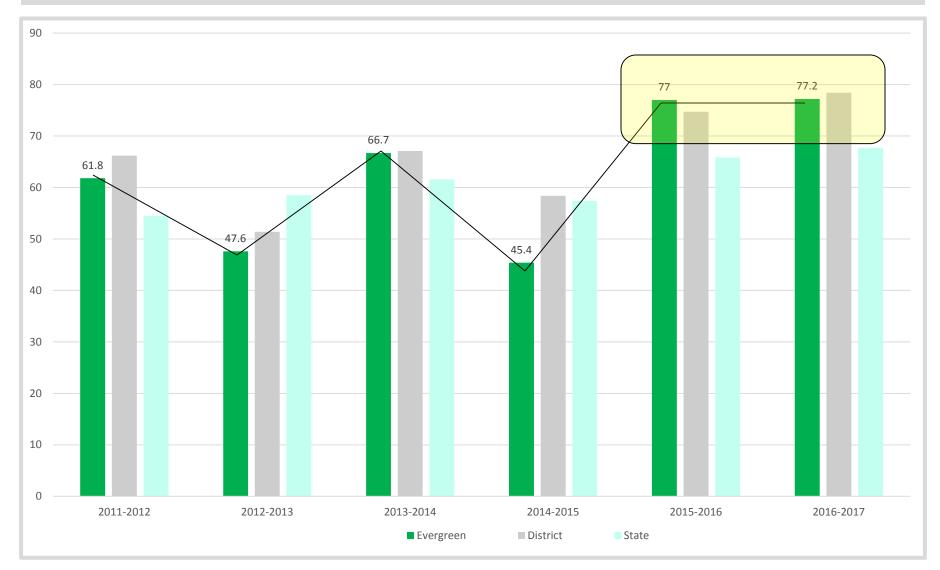




Science and Engineering Practices

Asking questions and defining problems Developing and using models Planning and carrying out investigations Analyzing and interpreting data Using mathematics and computational thinking Constructing explanations and designing solutions Engaging in argument from evidence Obtaining, evaluating, and communicating information

Evergreen's MSP Scores Science Application

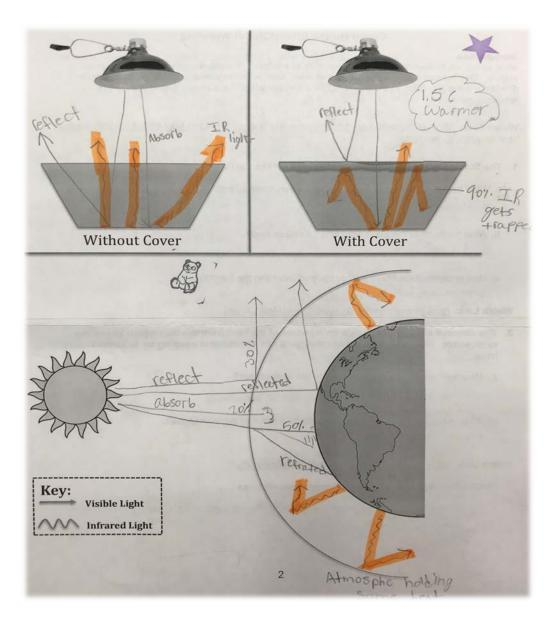


Where does Washington's energy come from?



Modeling Global Warming

How can we model the greenhouse effect in the classroom?




Ice Cores and Global Warming




Ice Sheets and Global Warming





Arctic Sea Ice 2017





Building Models WEVERETT PUBLIC SCHOOLS





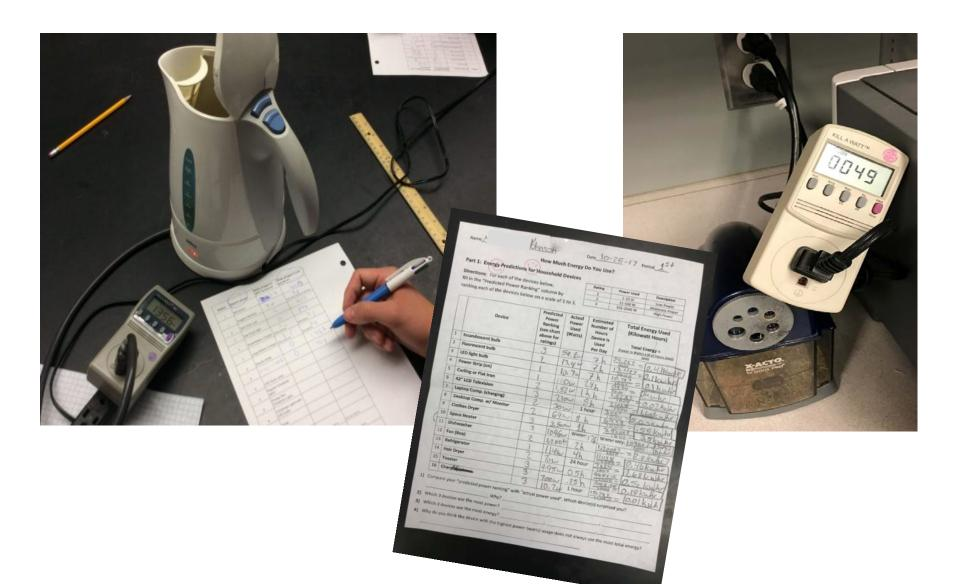
Collecting Seasonal Data with Models







Using "Kill-A-Watt" Meters



Energy Dashboard

washington

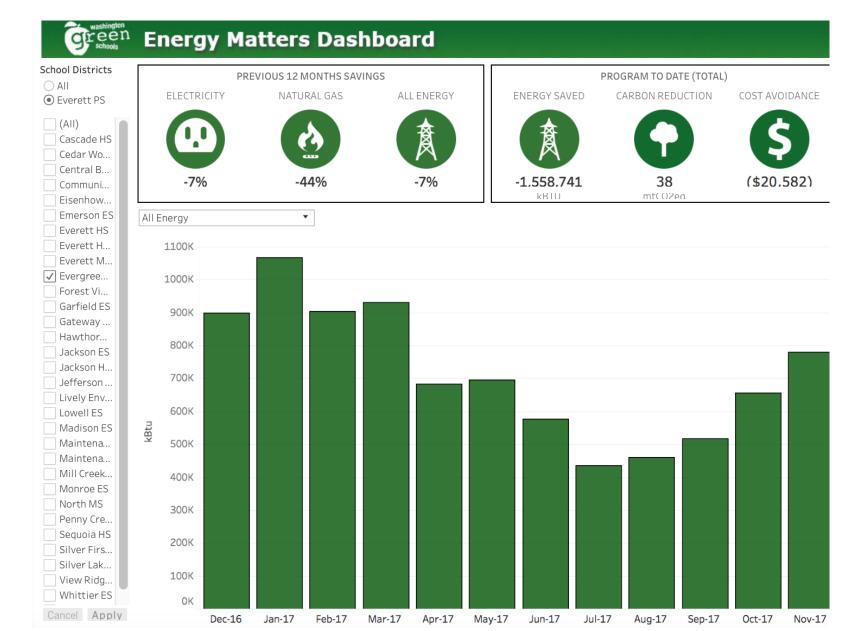
schools

een




Energy Use Savings Summary Overview Savings Detail green **Energy Matters Dashboard** School Districts Savings Shown: 9/2016 - 11/2017 % Total Savings • Baseline Period: 9/2015 - 8/2016 ⊖ All • Everett PS Central Bus F.. ENERGY COST Maintenance ... ✓ (AII) AVOIDANCE SAVINGS Emerson ES ✓ Cascade HS Garfield ES ✓ Cedar Wo... -3% (\$51,264)Maintenance .. ✓ Central B... Everett Mem.. Communi... Community R., Eisenhow... Silver Firs ES Emerson ES Cascade HS ✓ Everett HS Jackson HS a .. Everett H... Mill Creek ES V Everett M... Hawthorne ES Evergree... TREES HOMES Cedar Wood ES Forest Vi... ools PLANTED POWERED Silver Lake ES Evergreen is the 4th -24 -14 highest out of 32 schools in Everett **ENERGY USE** reek ES ENERGY STAR ✓ Maintena... INDEX ✓ Maintena... Lively t Mill Creek... 57 Woodside E ✓ Monroe ES 71 North MS ✓ North MS ENERGY COST Forest View ES Penny Cre... INDEX Evergreen MS ✓ Sequoia HS Jefferson ES Silver Firs... \$1.05 Eisenhower ... Silver Lak... Sequoia HS View Ridg... -30 -20 -10 0 10 20 30 ✓ Whittier ES Cancel Apply %

Natural Gas Use

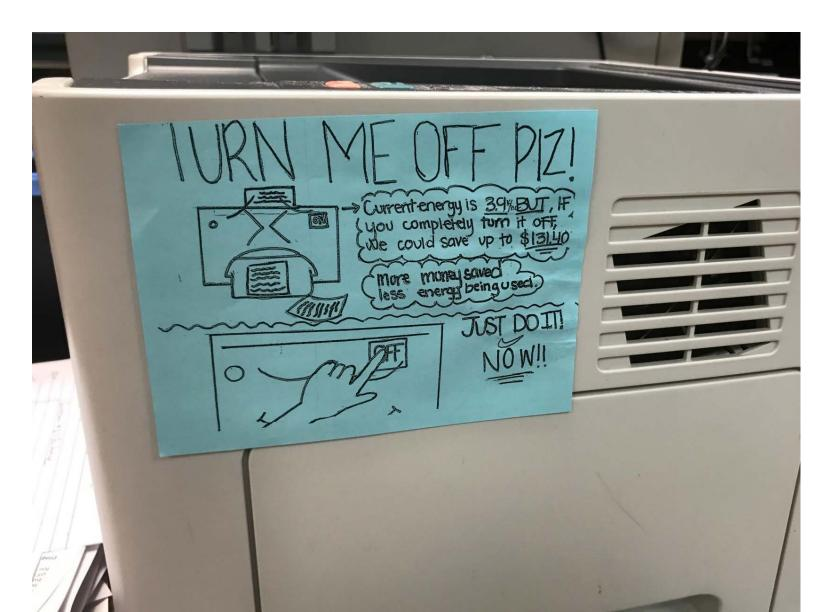


How much is 50 metric tons of CO₂?





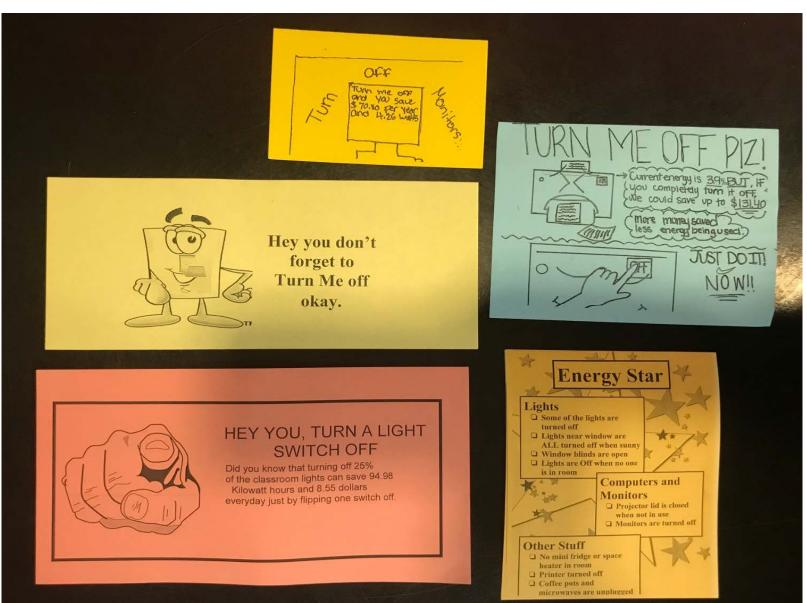
Energy Campaign WEVERETT PUBLIC SCHOOLS





Reminders








Energy Symposium





Energy Symposium





Energy Symposium







Thank you! from the Energy Matters Team

EVERETT PUBLIC SCHOOLS





STEM Education Innovation Alliance

Science, Climate & Environment Day February 14, 2018

TAHOLAH HIGH SCHOOL Taholah, Washington | Taholah School District

– Presentation Slides –
 Hypoxia

Taholah School CTE Programs

- Hypoxia (Dissolved Oxygen in Ocean)
- Algae Blooms
- Acidification
- Dead Zone



What causes Hypoxia?

- Wind and Current Changes.
- Upwelling from the Quinault Canyon. Non Oxygenated water in the deep parts of the canyon being pushed to the top. (Always moving) By the winds controlling the currents:
- Usually towards late July into September we see the change:
- Weather change (no wind) along with up welling being slowed down and non oxygenated water not making it to the top. The unoxygenated water staying low, moving into the shallow water. This provides no oxygen killing species that are in its way. Shell Fish, Fish, wolf eels, sole (Flounders) Perch ect.:
- Also Algae Blooms:
- When we have the big blooms in the ocean and the algae dies, It takes up oxygen as well. Sometimes this happens during the slowed up-welling:
- An Acidification Study has also linked Acidification to Hypoxia:

Quinault Nation Tribe

- Over 20,000 acres of land.
- 2,000 miles of fresh Water streams.
- 300 Nautical miles of Ocean.
- Quinault Tribe: From the Ocean to the Foot Hills of the Olympic Mountains

Why Career and Technical Education

- Hands on Visual
- Self Esteem Building
- Helping Each Other to Learn
- Real Life Experiences
- Working Side by Side with Professionals
- Working with our Community and Elders
- Understanding the Importance of all Classes
- Outside as well as in the Classroom

What Tools do we use

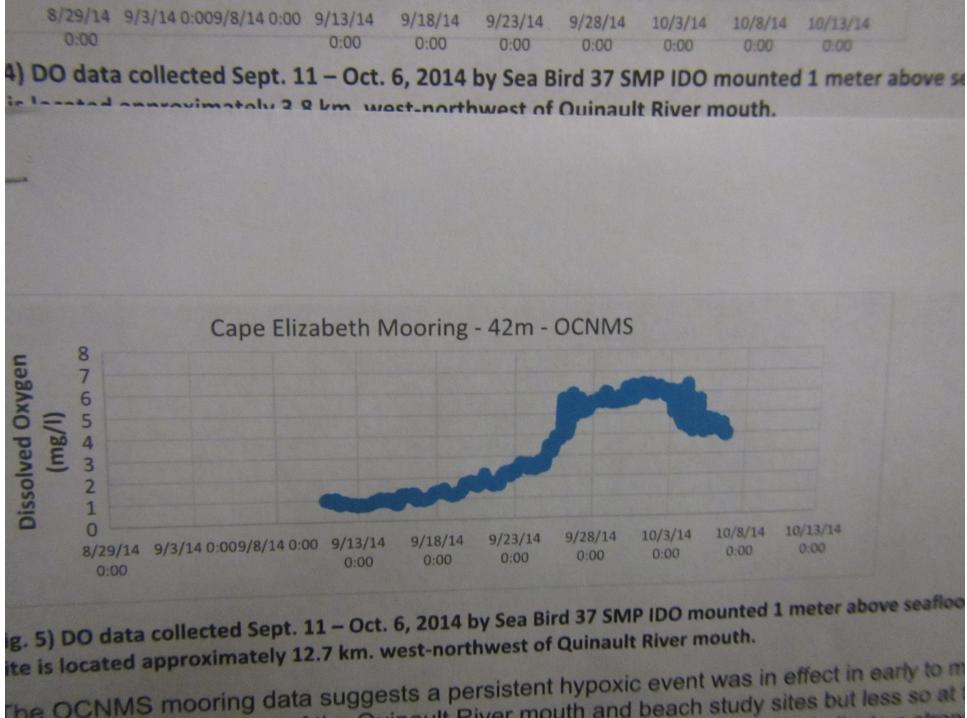
- YSI To monitor Water Temp., Salinity, Dissolved Oxygen
- 8 test sites
- Neoprenes
- Write in the rain notebooks, Pencils
- Excel Spread Sheets and Graphing
- PH Testing kits
- Water Tester Incubator: Test for E.coli and Fenkil matter
- HOBO Sensors: Water Temps.
- Our findings shared with the Quinault Nation and National Science Foundation:


















Groups we work with:

- U of Washington: Megan Bang
- U of Oregon, Janet Hodder
- W.W. University, N.W. Indian College: Jude Apple
- U. of Connecticut: Kevin Joy
- NOAA-Nicole Harris
- Quinault Nation Marine Scientist: Joe Schumacker
- Nature Conservative Groups
- NASA-Weather and Climate, and Others









STEM Education Innovation Alliance

Science, Climate & Environment Day February 14, 2018

SUMNER HIGH SCHOOL Sumner, Washington | Sumner School District

– Presentation Slides –

The Biological Hazards and Toxicity of Chloride Road Deicers to Ceriodaphnia Dubia

The Biological Hazards and Toxicity of Chloride Road Deicers to Ceriodaphnia Dubia

Makenzie Campbell & Kate Harris Sumner High School

Introduction

- Chloride deicers are spread on roadways every single day across the nation
- Kaushal et Al "streams" study
- Different concentrations of chloride deicers can be tested on a species of water flea
- . The significance of Dubia



Problem Statement & Hypothesis



Problem Statement:

What will the toxicity of different concentrations of sodium chloride deicers be to Ceriodaphnia Dubia, tested in the contexts of RDW as well as highway runoff?

Hypothesis:

If the concentrations of 100 mg/L, 316 mg/L, 1000 mg/L, 3155 mg/L, and 10000mg/L are tested, then the lethal concentration that kills 50% of the population will be between 3155 mg/L and 10000 mg/L.

Methods

- Separate the groups: Control, 100mg/l, 316mg/l, 1,000mg/l, 3,155mg/l, and 10,000mg/l
- Weight and fill respective amounts of deicing salts into beakers with RDW
- After solution has been created, pour 25 mL into each beaker
- . Place ten Dubia into each beaker
- . Place in incubator and wait for 48 hours
- After 48 hours, calculate mortality rate and collect results
- . Repeat experiment with highway runoff

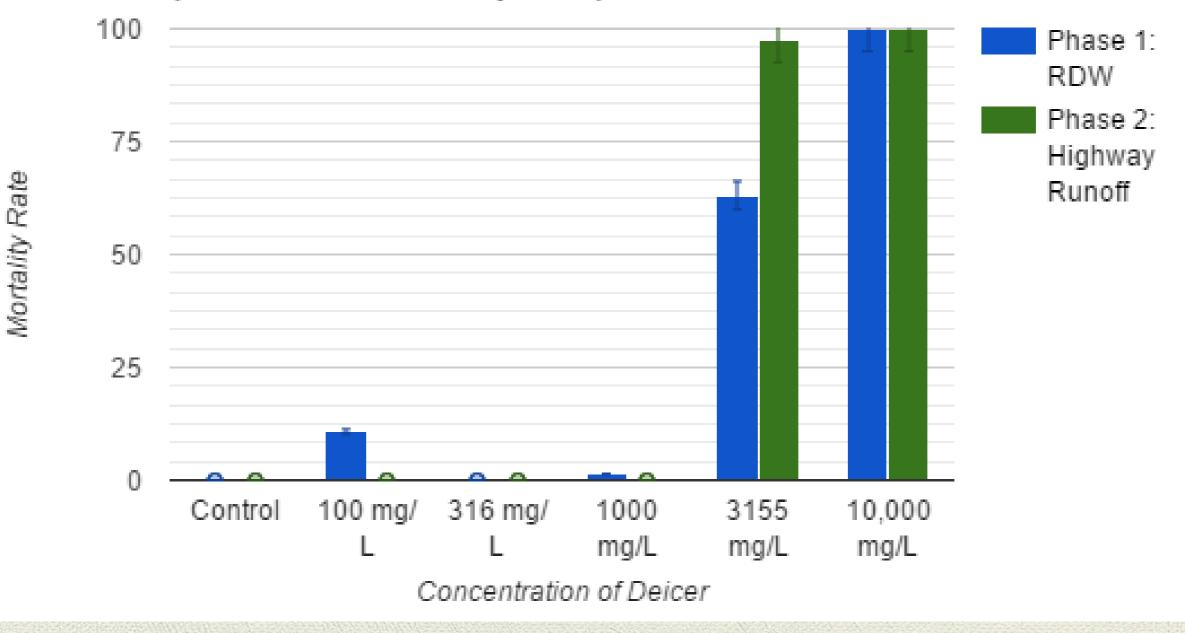




Table 3: Average Percent Mortality of Ceriodaphnia Dubia(Phase 1 & 2 Compared)

Concentration	Phase 1: RDW	Phase 2: Highway Runoff	
Control		0	0
100 mg/L		10.8	0
316 mg/L		0	0
1000 mg/L		1.38	0
3155 mg/L		63.1	97.4
10,000 mg/L		100	100

Average Percent Mortality of Ceriodaphnia (Phases 1 & 2 Compared)



Conclusions

- Hypothesis not supported (LC50 was approx.
- 2,115mg/L instead of the estimated 3,155 10,000mg/L
- At 3,155mg/L concentration there was a 63.1% mortality in the RDW sample, but a 97.4% in the HR
 - . Synergism
- . Impact on the food chain
- . Environment Canada
- . Further research? Hydraulic fluids or engine oils

Impacts of Climate Change

- Polar ice caps are melting
- Coral reefs are being bleached and dying
- Heat waves and natural disasters
- It is more difficult to grow crops in areas that no longer have enough precipitation resulting in food insecurity
- Warmer environments trap smog, particulate air pollution



Connection to climate change

- Chemicals that are being used by humans are having a direct negative impact on aquatic organisms.
- This is another way that climate change is having a negative impact on our environment.

Human Impact

- As humans try to adjust to the effects of climate change, we are making it even worse.
 - . De-icers
 - . Increase in water usage
 - . Watering lawns
 - . Recreation

- . Pollution in recreational waters
- . Heating and cooling
 - . Wood Burning fireplace

Value in Education

- We need to be open to doing more research about finding ways to handle the effects of climate change that are less harmful to the environment.
 - Example: Natural ways to ensure that the roads are safe and protected as opposed to using chemical de-icing salts.

Connection to education

- Support STEM education and connections with community partners
- . Students become engaged in this work
- Students develop a passion from a young age
- . They will be inspired to create change for future generations





Thank you



STEM Education Innovation Alliance

Science, Climate & Environment Day February 14, 2018

COLTON HIGH SCHOOL

Colton, Washington | Colton School District

Presentation Slides –

Soil Health Benefits of Cover Crops and Grazing Cover Crops

Red Barn Farms, Colton WA



Our farm in Colton, WA, settled by my grandparents in 1901. I'm the 5th generation of Meyer family living in our home and farming our land.

CrossSlot is one type of no-till drill



A no-till drill seeds into the previous year's harvested crop without disturbing the soil

Typical crops grown on our farm



Winter wheat ready to harvest

Spring wheat growing through winter wheat stubble Garbanzos being harvested, about 1 bean per pod

Our Cover Crop Field



Our 18-species cover crop was selected to provide good cattle feed and improve soil fertility. It will be added as the 4th crop in the overall rotation.



No-till farming places seed & nutrients in one pass into last year's crop residue and roots, without disturbing the soil. The new plant grows up through the slot.

Benefits of No-Till



Eliminates erosion because crop residue and root structure keep soil in the field

Residue and cover crops keep ground covered year round and protected from wind storms

Reduction of Diesel & Greenhouse Gas Emissions

Home Page NRCS - CROPLAND ENERGY TOOL										
GREENHOUSE GAS EMISSION CHANGES FROM FIELD INPUTS										
Landowner: Field Location			F	ield Area: Field ID:			Date: Latitude: Longitude:	1/1/2017		
Energy Input	Units	Value	CO ₂	N ₂ O	CH_4	Total CO ₂	SO ₂	NO _x		
			[1b]	[lb]	[1b]	[1b]	[1b]	[lb]		
Liquid										
Diesel	Gal	14300.0	319,989.7	6.94	39.73	322,973.9	4.08	257.40		

Based on the Cropland Energy Estimate Tool developed by USDA NRCS, and used to analyze my uncle's farm. Results: Our farm uses 14,000 less gallons of diesel and emissions are reduced by 322,000 pounds each year compared to a high-disturbance farm in our region.

Carbon Sequestered In Direct Seed Fields



Based on research conducted by Applied Ecological Services and Native Energy, a direct seed field can sequester 1.4 tons of CO2/acre/year. That equals 3500 tons or 7 million pounds of CO2 sequestered on my uncle's 2500 acre farm.





Electric fence had to be installed around the entire field, by installing the fence posts, running 3 – 5 wires, and installing the support stakes. The fencing crew was my family and cousins.

Cattle were excited to enter the cover crop field that averaged about 4 feet tall when they started grazing. They gained an average of 3 pounds per day.

Cattle grazing in late summer, cattle drinking from the mobile solar-powered watering system, radishes have long tap roots to bring nutrients back to the topsoil



Healthy soil facts

healthy soil has amazing water-retention capacity. Note: The solution of the

Source: Kansas State Extension Agronomy e-Updates, Number 357, July 6, 2012



United States Department of Agriculture Want more soil secrets? Check out www.nrcs.usda.gov



United States Department of Agriculture

USDA is an equal opportunity provider and employer.

One teaspoon of healthy soil contains



100 million-1 billion individual bacteria

Source: Soil Biology Primer page c-1 (Elaine Ingham, Andrew R. Moldenke, Clive Edwards)

> Want more soil secrets? Check out www.nrcs.usda.gov

USDA is an equal opportunity provider and employer.

Project Conclusions


- 1) Double the amount of cattle to graze
- 2) Spring wheat crop's average net income is \$39/acre and grazing cattle net income is \$20/acre
- 3) Soil health benefit to planting a cover crop
- 4) Further document the increase of organic matter and carbon sequestration and reduction of greenhouse gas emissions and use of fossil fuels

Thank you for this opportunity Jackson Meyer

Future Farmers of America Colton, WA









STEM Education Innovation Alliance

Science, Climate & Environment Day February 14, 2018

TESLA STEM HIGH SCHOOL

Redmond, Washington | Lake Washington School District

Presentation Slides –

Operation Sustain



Operation Sustain

Teacher advisor names: Mike Town and Melissa Wrenchey

Name of team: Operation Sustain

Student names: Rayan Krishnan, Anne Lee, Parth Nain, Isaac Perrin, Fred Qin, Suchi Sridhar

School name: Tesla STEM High School

School city and state: Redmond, Washington

Principal name: Cindy Duenas



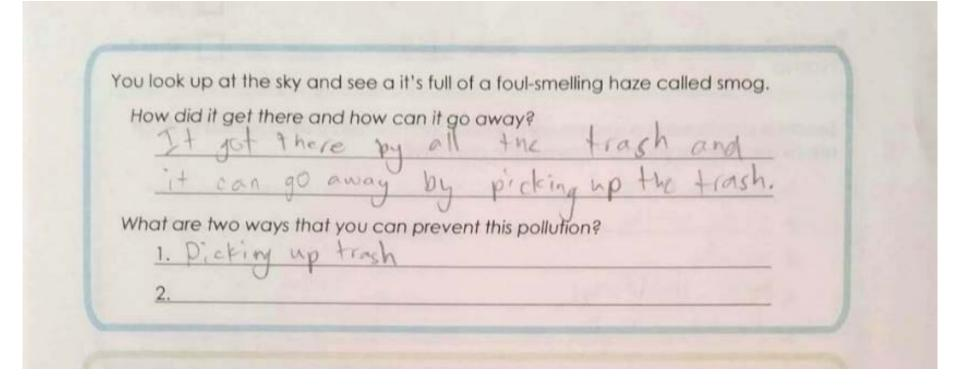


166 5. Police station What is the source of electricity & how is it made? Bacteria in polluted water breathe electrons be turned in electricity. which can Which of these energy sources are considered renewable?

What is electricity? What makes electricity? If you know some sources, name them. Electricity is a power or an energy to power up things to work. Electricity is made up of a <u>Bernicettorish</u> electrons that zoom through and the air or different places.

5. (houses) hotals What is the source of electricity & how is it made? It comes from wines. Which of these energy sources are considered renewable?

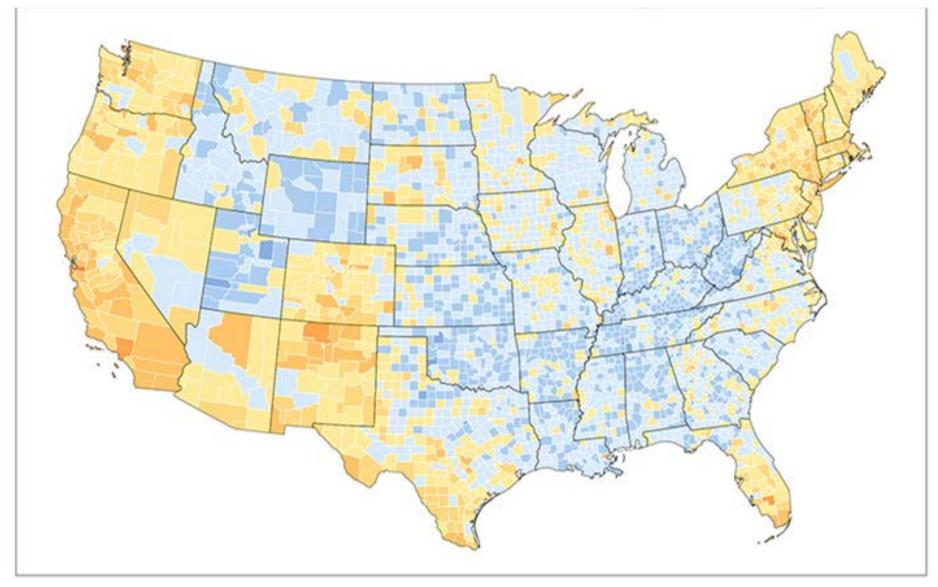
You look up at the sky and see a it's full of a foul-smelling haze called smog. How did it get there and how can it go away? ullotion, stup Perlloting What are two ways that you can prevent this pollution? equesthings on the Flour




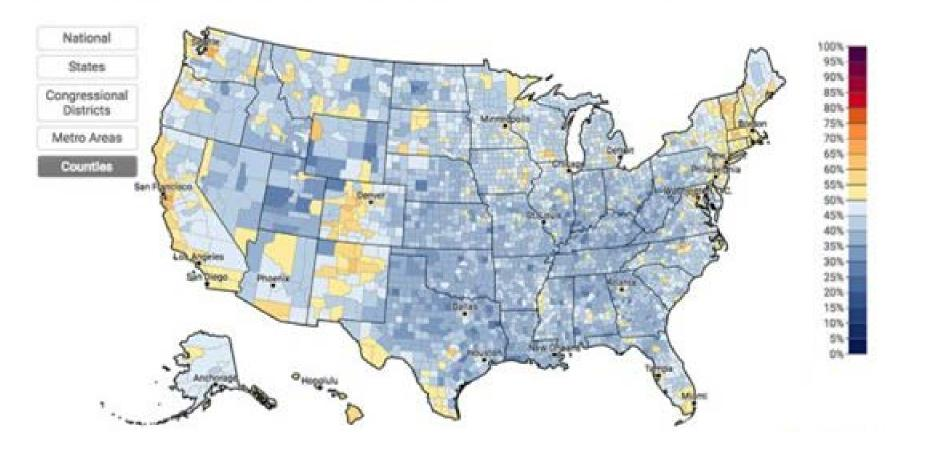
You look up at the sky and see a it's full of a foul-smelling haze called smog. How did it get there and how can it go away? the wind car push it there and push it away What are two ways that you can prevent this pollution? 1. block the wind

is there a benefit to having more people living in anartments rather than houses?

BEFORE QUIZ Day 1 Date 0/30/17 Teacher Day 4 Name claire Seattle is destroyed in a surprise earthquake and you are hired to rebuild it! What are the 5 most important parts you want to include in your design? 3 A 5. What is the source of electricity & how is it made? Which of these energy sources are considered renewable? natural gas nuclear wind solar coal Your class is taking a trip to Olympia. What are three different types of transportation could you use? Which one do you think you should use? We should use







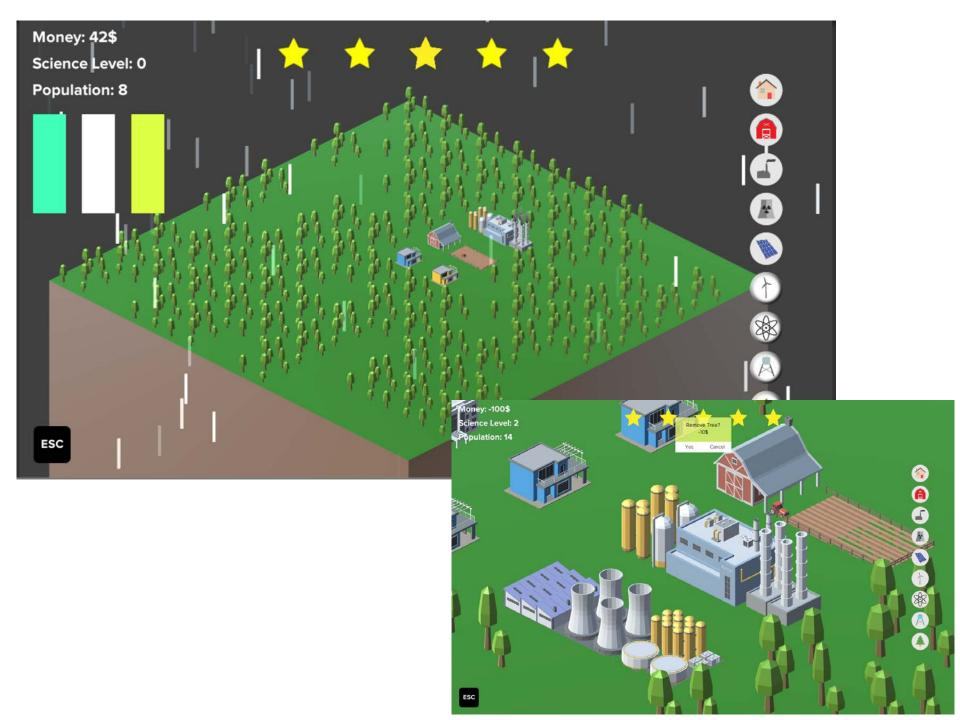
×	Project Snowfl	flake 2.0 - Microsoft Visual Studio							
File	e Edit View	Project Build Debug Team Nsight Tools Test Analyze Window Help							
	😋 - 💿 🏠 -	- 🖆 💾 🚰 🦃 - ペー・ Debug 🕞 Any CPU 🚽 🕨 Attach to Unity - 🎜 🚽 陆 輝 🔳 🤋	E 📕 위 에 개 🚽						
Sen	instatiateHolder	rs.cs weatherManager.cs editCoalPanel.cs editHousePanel.cs editFarmPanel.cs	testingHover.cs 😕 🗙 CreateHouse.cs num	Holder.cs vehicleMove.cs starScript.cs removeTre					
Server Explorer	🖉 Project Snow	wflake 2.0	👻 🔩 testingHover						
- P		numnoider.auunouse = raise;							
ore									
		239 housePrefab = Instantiate(numHolder.houses[numHolder.houseChanger], new Vector3(transform.position.x, 254, transform.position.z), new Quaternion(0, 0, 0, 0)) as							
Toolbox		<pre>smallRoadPrefab = Instantiate(numHolder.roadSmallPrefabRaw, new Vector)</pre>	r3(transform.position.x, 254, transform.posit	ion.z), new Quaternion(0, 0, 0, 0)) as GameObject;					
- B		<pre>smallRoadPrefab.transform.SetParent(housePrefab.transform);</pre>							
×		<pre>if (numHolder.carCounter >= numHolder.gasCars.Length) {</pre>							
		numHolder.carCounter = 0;							
		//Debug.Log(numHolder.carCounter);							
	245	<pre>car = Instantiate(numHolder.gasCars[numHolder.carCounter], trans</pre>							
		hasVehicle = true;							
	248	numHolder.carCounter = numHolder.carCounter + 1;							
		car.transform.SetParent(housePrefab.transform);							
	250	numHolder.houseChanger++;							
		if (numHolder.houseChanger == 9) {		Gizmos * (Q*All					
		numHolder.houseChanger = 0;		/					
		}							
		//housePrefab.transform.rotation = new Quaternion(0, -180, 0, 0)							
		housePrefab.name = gameObject.name;							
		Destroy(gameObject);							
		numHolder.money -= 20;							
		<pre>scriptHolder.GetComponent<labelmanager>().updateValues();</labelmanager></pre>							
		<pre>numHolder.addBuilding = false;</pre>		4 + 1 (14) 1					
			Land and the second sec						
			The state of the state of the state of the state						
			· 19月1日-19月1日-19月1日、19月1日-19月	AT A P H A HA THE					
		int i;		THE ARE ARE AND AND TO STATE					
		int j;		「「推過「聽得」便得「打掉」「自然」」」					

▼ € GameScene ValueHolder ScriptHolder ▶ World Holder ▶ House_1_1 (2) ▶ House_1_1 (3) ▶ House_1_1 (4) ▶ Science_Final_1

🕮 Hierarchy Create *

		numHolder.addBuilding = false;	
			12.1
		// add roads to the array	9.2
		int i;	
		int j;	
		<pre>int.TryParse(gameObject.name.Substring(6, 1), out i);</pre>	1
		<pre>int.TryParse(gameObject.name.Substring(8, 1), out j);</pre>	4 4
		numHolder.roads[3 * i][10 - j - 1] = true;	
		numHolder.roads[3 * i + 1][20 - 2*j - 2] = true;	
		numHolder.roads[3 * i + 1][20 - 2*j - 1] = true;	
		numHolder.roads[3 * $i + 2$][10 - $j - 1$] = true;	
		//Debug.Log("trued the roads");	
		<pre>car.GetComponent<vehiclemove>().setIJ(i, j, housePrefab);</vehiclemove></pre>	
		} else if (numHolder.addFarm && tag == "hold" && gameObject.name.Sub	
		int farmTileRow;	
		<pre>int.TryParse(gameObject.name.Substring(6, 1), out farmTileRow);</pre>	
		<pre>string farmSharedTile = "holder" + (farmTileRow + 1) + "_" + gam</pre>	
		<pre>if (GameObject.Find(farmSharedTile).tag == "hold") {</pre>	
		numHolder.addFarm = false;	
		<pre>farmPrefab = Instantiate(numHolder.farms[0], new Vector3(trail</pre>	
		bigRoadPrefab = Instantiate(numHolder.roadBigPrefabRaw, new 🔪	
		bigRoadPrefab.transform.SetParent(farmPrefab.transform);	
		<pre>farmPrefab.name = gameObject.name;</pre>	
	284	Destroy(gameObject);	
10	0 % 🚽 🗸		

Project Create * Q Symbols ▶ 🜍 co2_bad ▶ 🜍 co2_good ▶ 🜍 energy ▶ 🜍 food 🕨 😽 money ▶ 🜍 moneyDown ▶ 🜍 science singleTree E Scenes 🔻 🔚 Scripts ▶ 🚔 checkObjectScipts ▶ 🚞 EditManagers G CameraMovement CreateHouse instatiateHolders 🕼 labelManager 🕞 numHolder 00 00 00 🕞 onHover removeTreePanel 🕞 starScript symbolDestroy 🕝 vehicleMove 🚱 weatherManager 🕞 windmillRotate



EDUCATION STANDARDS

GRADE 4

Next Generation Science Standards

4-ESS3-1. - Earth and Human Activity: Obtain and combine information to describe that energy and fuels are derived from natural resources and their uses affect the environment.

4-ESS3-2. - Earth and Human Activity: Generate and compare multiple solutions to reduce the impacts of natural Earth processes on humans.

3-5-ETS1-1. - Engineering Design: Define a simple design problem reflecting a need or a want that includes specified criteria for success and constraints on materials, time, or cost.

3-5-ETS1-2. - Engineering Design: Generate and compare multiple possible solutions to a problem based on how well each is likely to meet the criteria and constraints of the problem.

Common Core State standards

Data Gathering and Analysis: Interacting with a simulation/model to answer questions and make predictions

Innovate: Use models and simulations to explore systems, identify trends and forecast possibilities.

Operate Systems: Develop skills to use technology effectively.














THE GAME

Algorithms

This section is useful for understand how the algorithms in the game works so you may answer questions, but should not be revealed to students.

WATER: Look at the blue bar called 'Water' to see the status. Water is gotten and used by houses and farms which have aquifers and require water. Every 12 seconds or 1 'day', farms will take a large portion of the collected water. Students can be more efficient with water by click on the gear wheel and using the sliders to set the amount of water the houses and farms use.

FOOD: Food is indicated by the orange bar. Food is gotten in stages. Farms need to move up one stage to grow and once they are ready to be harvested, they will automatically give food to the collection and move back to the first stage. As a general rule of thumb, if there are more than 4 houses per form, the students will see their population is always hungry.

ENERGY: Energy is shown by the yellow bar. Students start out with a science level of 1 and must use the coal to get energy first. Electricity is instantaneous meaning if it's produced in a second, it has to be used in that same second (as opposed to food which is stored and used). Generally, no more than 5 houses per coal plant. When students get higher science levels, they will get access to other energy sources which are Nuclear, Wind and Solar. Nuclear does not produce emissions but it is expensive and takes a large sum of money every day. Wind consistently produces a lot of energy. Solar only produces electricity in the day and is relatively inefficient if unupgraded. When students upgrade solar, they will get a batter that allows for storage and more electricity will also be produced from greater efficiency.

SCIENCE: Science is indicated in the top left corner. Science is attained with the Science institutions. Science can only be earned when the city has a positive amount of money and a population greater than 0. Just like in real life, science will cost the city money. More science institutions will improve the rate at which science is attained.

THE GAME

Concepts

 Pollution can be reduced either through planting more trees or through preventing carbon emissions from being created it the first place.

 Taxes are a method for getting money for the city. High taxes can get more money for a city but they might make citizens unhappy and similarly, low taxes may make the citizens happier but it would be difficult to make money for the city.

 Solar panels are relatively weak in the beginning and are useless in the dark but from innovation in science, solar panels can produce more electricity and store it in batteries for times of darkness.


 Citizens can make the choice to use public transport or electric cars to reduce the city's carbon emissions.

Building dense cities with apartments over houses is beneficial for cost and energy.

With pollution, it is very difficult to get a keep a high population or make a significant amount of money.

Nuclear energy may produce lots of energy without creating pollution, but it does cost a lot of money to maintain.





FOUR DAY LESSON PLAN

Day 1

This section provides an fully defined lesson play for using the Operation Sustain simulation in four, one hour lessons.

Objective - Take the initial quiz to see improvement and become acquainted with how the game works.

 Print the quiz (see resources section) and provide it to students. Most students will be frustrated and won't know the answers to questions so reas sure them that the quiz is not graded and that it's acceptable to write "I don't know" for the before quiz. Most students will finish in about 15 minutes.

 Next, assist students in powering up and signing in to laptops to begin using the simulation. Teach the students how to use the simulation using the instructions above.

 If there are not enough laptops for each students, have students pair up or form groups of three for each laptops. Many students will want to do this even if they have their own laptop.

 \circ Ensure they have the game code ('0000000') and click on the 'Classic Mode.

Students will most-likely have questions. Use the Frequently Asked Questions section below to answer such questions.





FOUR DAY LESSON PLAN

Day 4

This section provides an fully defined lesson play for using the Operation Sustain simulation in four, one hour lessons.

Objective - Answer any final questions and quiz students to see improvement.

 \circ For the first thirty minutes, have students play the game in any format they want.

 Ask students to make sure they ask questions if there is any topic they are uncertain about before the quiz.

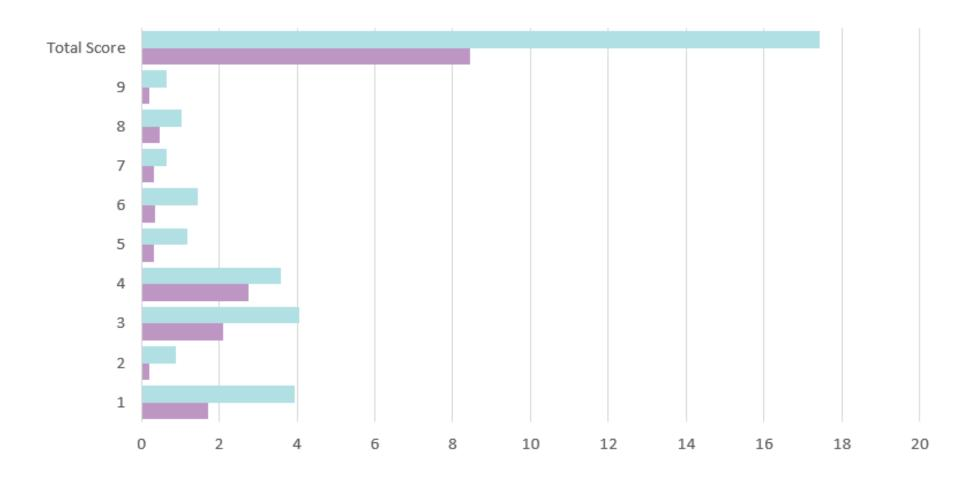
Provide students with the quiz and have them answer to the best of their ability.

 \circ If there is extra time in class, show them how they can download the game at home.

Go to the website: https://www.osustain.org/download Use the password 'LWSD' and follow the directions listed.



Operation Sustain Quiz Scores





You look up at the sky and see a it's full of a foul-smelling haze called smog. How did it get there and how can it go away? her +7 OW an an What are two ways that you can prevent this pollution? wind Jand water SOV ne powered the 1. Use P energi Conse ene Je

What is the source of electricity & how is it made? A nuclear, or coal plant or a windmill or solar parel. They are made using natural resources such as wind or san.

Your class is taking a trip to Olympia. What are three different types of transportation could you use? Which one do you think you should use? 1. Car 2. bus 3. electric car We should use bus because even if it might are more people riding on it.





STEM Education Innovation Alliance

Science, Climate & Environment Day February 14, 2018

TESLA STEM HIGH SCHOOL

Redmond, Washington | Lake Washington School District

– Presentation Slides – Schools Under 2C



Tesla STEM High School

Schools Under 2C - MISSION

Increase awareness about the **impacts and solutions** of climate change through the **education of students**. We pledge to meet the standards stated in the Paris Climate Accord by **reducing greenhouse gas emissions** in **schools all around the world.**

PARIS CLIMATE ACCORD

2015 - November 30th to December 11th - 195 countries met at COP21 (21st Conference of Parties)

- Countries with individual goals/plans
- Threshold global temperature: 2°C (3.6°F)




Climate Change Education at Tesla STEM

AP Environmental Science

Content and science based with a global perspective Environmental Engineering and Sustainable Design & UW Global Warming Application Based and Solution Oriented

** The classes are based around current events and their implications on the environment and solutions to the climate problem



OUR ORGANIZATION...



Components - Leadership

Mentor: Mr. Town

Leadership: President, Vice President

Communication

Internal Organization and Transparency

Media

Newscasts, Social Media, and Publicity

Graphics

Publicity, Toolkits, Branding

Technology

Website and App development

Outreach

Reaching to Schools, Partnerships, Green Team Coordination **Compliance**

Data analysis and Calculations

Event Coordination

Organizing events



In-Class Presentations



In-Class Presentations



GreenHouse Gas Reduction Plan



Compliance Plan: COMPOSTING/RECYCLING

- Coordinated with King County Green Schools
- Implemented Composting
- Taught students sorting
- Daily Measurements







Compliance Plan: LIGHTING

- Used McKinstry PowerDashboard
- 1.2 lbs CO₂ per kWh
- Teacher meetings and Audits
- Periodic updates and check-ins
- 100% teacher participation




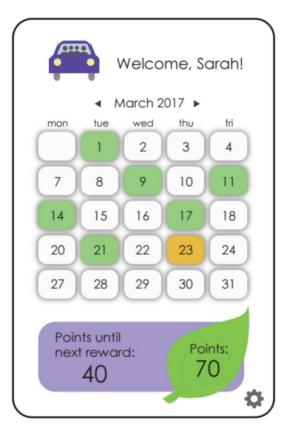




Compliance Plan: TRANSPORTATION

- Goal is to reduce car use
- Partnership with City of Redmond
- Demo and Testers
- Release: Spring 2018





Successes - SPREAD OF IMPACT

• Over 50 schools!

Map

Satellite

(101)

Ocean City

Google

• International Impact

Port Angeles

Olympic

National Park

Olympic National Forest

Elma

Aberdeen

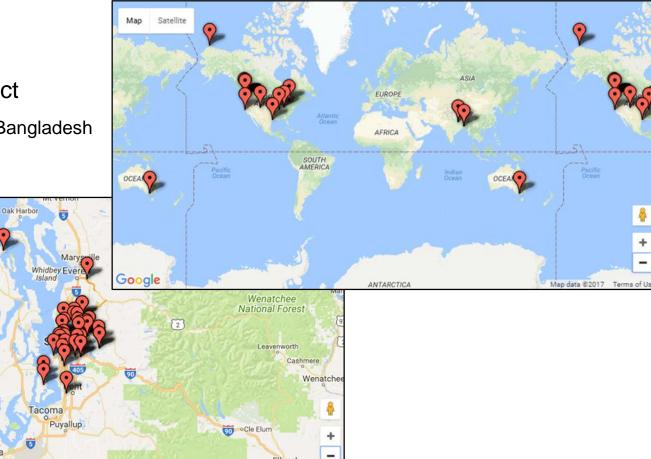
• India, Austrailia, Bangladesh

(101) Sequim

101

Shelton

Olympia



Ellensburg

Successes - PRESIDENTIAL ENVIRONMENTAL YOUTH AWARD



Successes - MEDIA ATTENTION AND RECOGNITION



Pacific County Youth Alliance Strengthening Youth through the Power of Community

COMMUNITY SPOTLIGHT

DECEMBER 8TH

Students Present at Ilwaco High School **Steps to Go Green**

by Bree Shinkle

On December 1st, three presented to fellow high school

amount, specific levels dependent students from Schools Under 2C on the county. As of June 2017, the United States withdrew from the

Lead Your School in Taking Climate Action!



Business

STEM High School designs 'Schools Under 2C°' program

∃ Menu Q

Wednesday, May 17, 2017 12:41pm | NEWS f 🖸 🔂 🔂 🖨 🖸

ISSUE 8



Jeff Philip (back middle in beige shirt) of the Environmental Protection Agency Region 10 stands with Tesla STEM High students while they are honored for their "Schools Under 2C" project on this spring. STEM instructors are also pictured at the ceremony at the Redmond school. Courtesy of Jon Knorr

Tesla STEM's Schools Under 2C program exceeds expectations



Successes - LOCAL PARTNERSHIPS



FURTHER ACTIONS

- Organizing a Green Team Kick Off
 - More school participation
- Mobile Application
- Monitor schools reductions
 - Outreach team to go back to each school regularly
 - Compliance team to bring global reductions into the spectrum
- Working with networks (SA, YESC)
- Expand our impact!



THANK YOU

This classroom pledges to reduce its carbon emissions to help restrict global warming to under 2° C.



"Educating the world 1° at a time"

Educating the world l° at a time

Pledge

Tesla STEM High School pledges to participate in an effort to reduce our carbon emissions to meet the United Nations goal of maintaining global warming under 2 degrees Celsius.

SCHOOLS UNDER 2°C

Staff and students will meet America's Paris Accord commitment of a 28% carbon reduction by reducing our school's carbon footprint by 1 ton per month.