

Title	Southwest Washington Regional Perspectives
Staff lead	Maddy Thompson
Position	Director of Policy and Government Relations
Email	maddyt@wsac.wa.gov
Phone	360.753.7635
Synopsis	The action of local leaders through regional partnerships is essential for Washington to meet its educational attainment goals. Southwest Washington's regional economy presents unique opportunities and challenges. At today's meeting, Council members will learn about the Southwest Washington regional economy; explore educational pathways and partnerships to meet local needs; discuss challenges and opportunities with local leaders; and consider how state-level policies could help support these efforts.
Guiding questions	How can education/training opportunities and career pathways connect students— both traditional age and returning adults—to jobs? What are examples of existing regional partnerships in place to improve the educational attainment and economic vitality of the region?
Possible Council Action	 Information/Discussion Approve/Adopt Other
Documents and Attachments	 Brief/Report PowerPoint Third-party materials Other

Active Minds Changing Lives



The Age of Uncertainty maybe... maybe not

June 15, 2017

James McCafferty Center for Economic and Business Research Western Washington University

ADVENTUROUS

INVITING

COLLABORATIVE



About Us

What we do:

- Respond to data and analysis needs
- Answer specific questions
- Create an information platform that drives productive discussions within a community

Who we work (partner) with:

- businesses
- non-profits
- government/quasi-governmental entities

In the end...

we create analyses that inform, engage and encourage innovation



About Data

Do not seek answers from data....

Seek better questions

Ponder how all the things we will talk about today impact households, families and employers.

ADVENTUROUS

INVITING

COLLABORATIVE



How is that Economy?

- It depends....
 - On what lens you use (data points)
 - Use of data at all (anecdotes)
 - How well you accept structural change
 - Versus cyclical change (reversion to mean)

INVITING



Economic Outlook (January 2017)

Washington (2017)

- GDP growth: Roughly 0.5% above the US
- Employment (nonfarm): Also about 0.5 percent above the US
- Etc.

<u>Aerospace</u>

- Airbus opening \$600 m facility in Mobile, AL but positive outlook for Boeing in 2017
 - XM Bank and Trade Policies are obvious concerns
 - Keep an eye on this sector

<u>Growth</u>

• Seattle MSA to continue being above State in most indices

INVITING



The X factors



- Macro economic factors
- Regional economic factors
- Housing market
- Trade regulations
- Tax policies (Federal and State)
- Immigration policies
- Etc
- Etc
- Twitter

.... Uncertainty

ADVENTUROUS



About that Economy...

- We will continue to muddle along
 - A lot like beige curtains
- Metro/Non-Metro will be a strong defining factor
 - High growth vs low/no/negative growth
- Wages/Earnings and cost of living
 - Redefine "quality of life" ??
- Housing Issues
 - Supply, pricing, rent increases
- Trade policy
 - Uncertainty
- Aerospace employment continues to decl
 - real and share
- Bigger winners / losers at all levels



INVITING

COLLABORATIVE

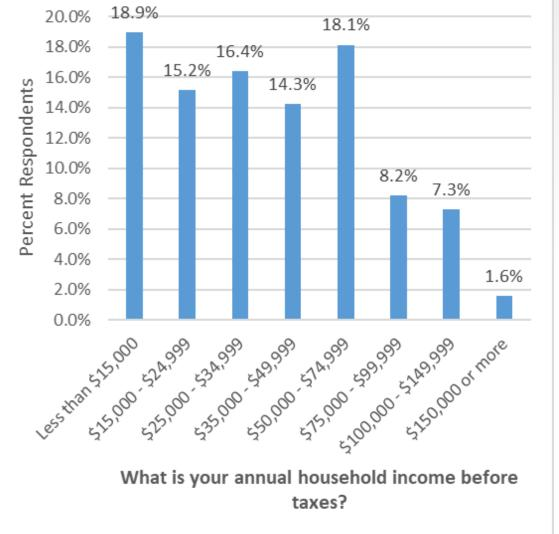


Bigger Winners and Losers

- 46% of households report they would have to borrow money to respond to a \$400 emergency
- Loan delinquencies are rising
- Household income is rising but is below where it was pre-recession
- Housing market is strong or is it?



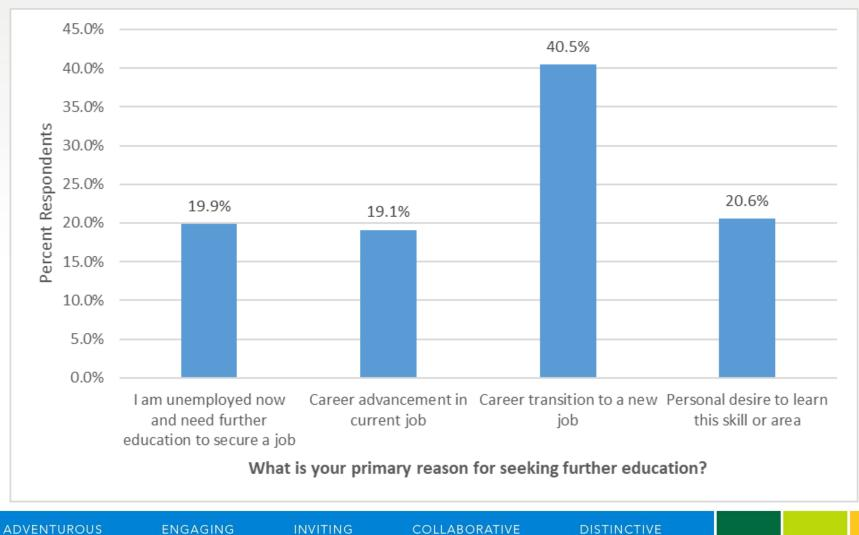
On Household Income



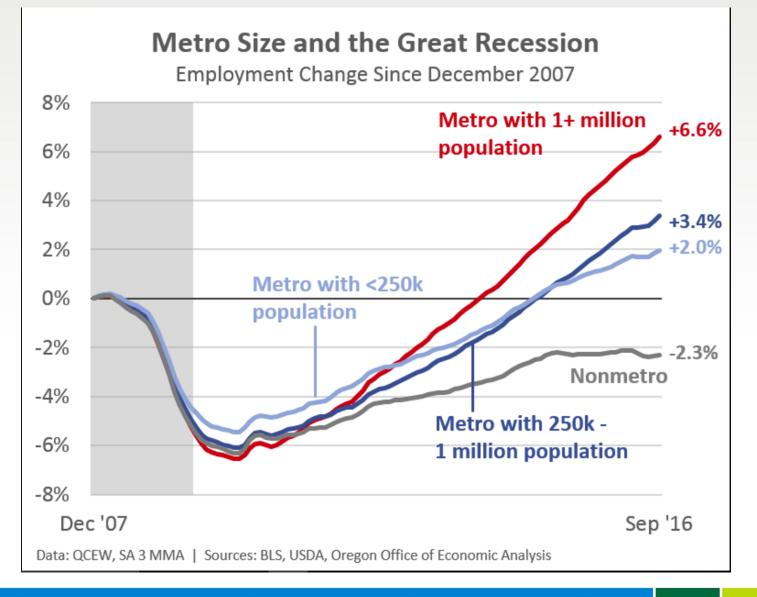
Section 8 maximum income for Clark County: \$37,350



People See Education as a Path Forward





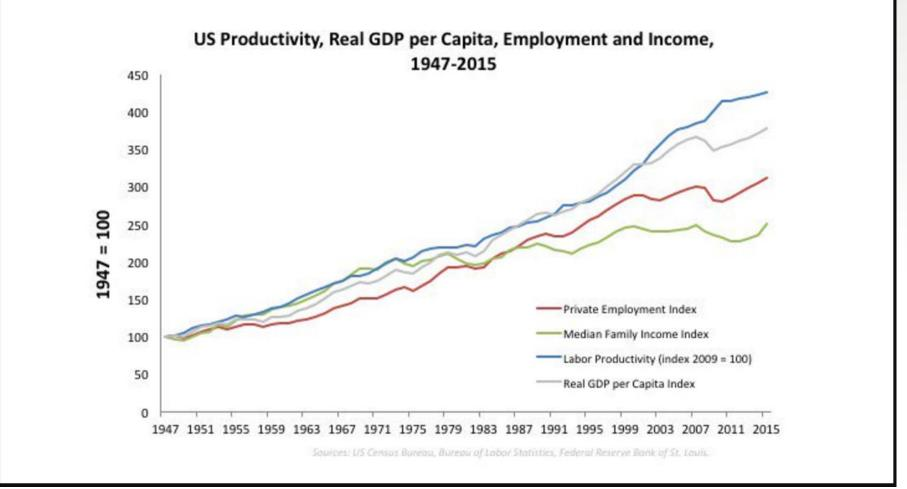


ADVENTUROUS

INVITING

COLLABORATIVE





Active Minds Changing Lives

ADVENTUROUS

INVITING

COLLABORATIVE

ADVENTUROUS

SOUTHWEST WASHINGTON

Looking specifically at





Regional Context

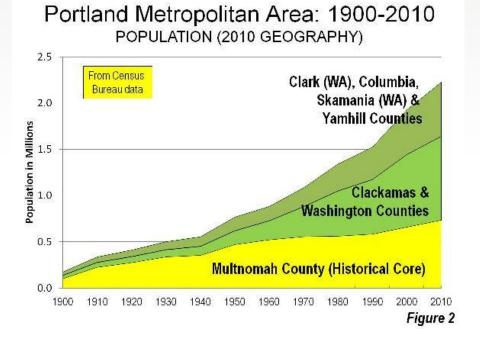
- The SW WDA is comprised of 3 counties
 - Clark
 - Cowlitz
 - Wahkiakum
- Clark county...
 - 5th most populous in Washington
 - Part of the Portland MSA
 - More than 1/3 of the workers here commute to Portland (~50,000)
 - About 11,000 commute from Portland to here

ADVENTUROUS



Portland MSA

- 23rd largest in the United States
- Population of 2,226,009 (2010 Census)
 - 1,789,580 live in
 Oregon (46.7% of the state's population)
 - 436,429 live in
 Washington (6.7% of state's population)





Regional Context

- Retail leakage is significant
 - Causes less revenue for local governments
 - Creates less retail investment
- Major industry sectors
 - Healthcare and social assistance (23,600 jobs in 2015)
 - Professional & business services (18,100)
 - Retail trade (17,200 jobs)
 - Leisure and hospitality (14,000 jobs)
 - Manufacturing (13,100 jobs)



General Outlook

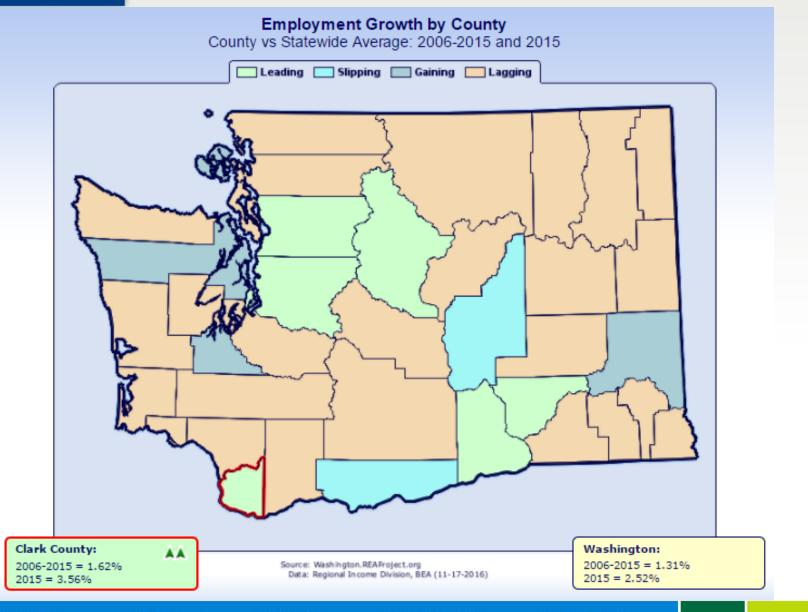
- Labor market is growing
 - Up 4% in 2015
 - Manufacturing not seeing this type of growth
- Relocations from Oregon are happening
 - Banfield Pet Hospitals came in Spring 2016
 - 600+ high wage jobs
- Development is happening
 - Planned development along waterfront
 - Apartments, condos, hotels, restaurants and retail



Relative Perspective

County	Nonfarm jobs August 2016	Job growth Y/Y	Unemployment rate
U.S.	144,747,000 (SA)	1.7%	4.9% (SA)
State	3,234,200 (SA)	3.0%	5.7% (SA)
Clark	156,300	4.4%	6.5%
Cowlitz	39,000	1.0%	7.6%
Wahkiakum	750	1.4%	8.4%







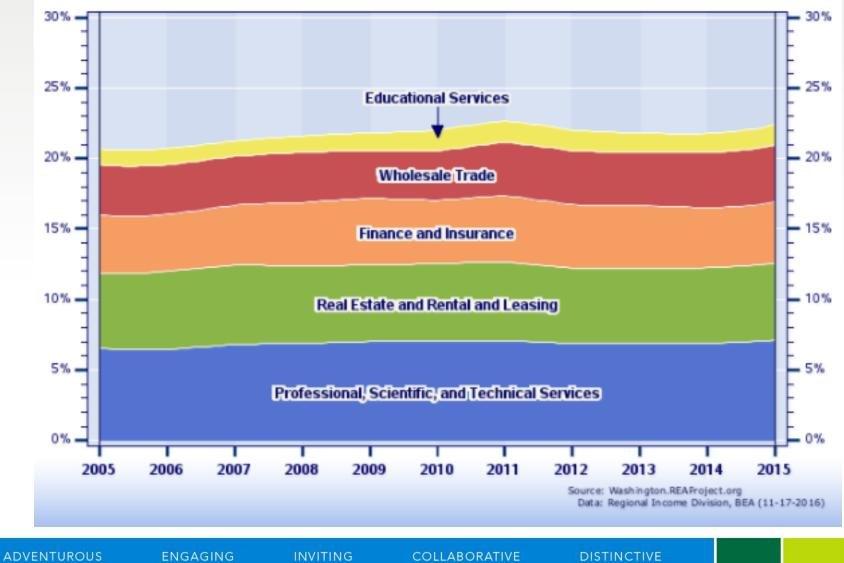


COLLABORATIVE

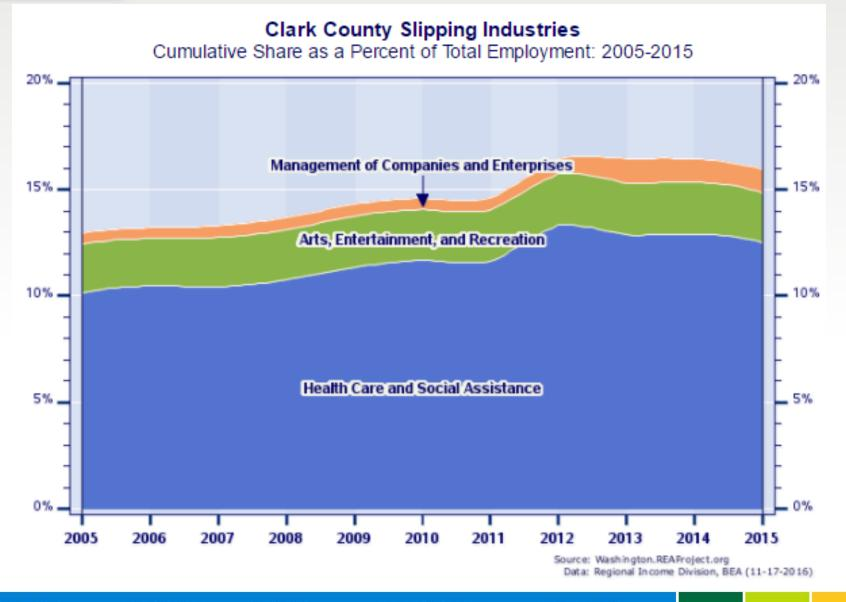


Clark County Leading Industries

Cumulative Share as a Percent of Total Employment: 2005-2015



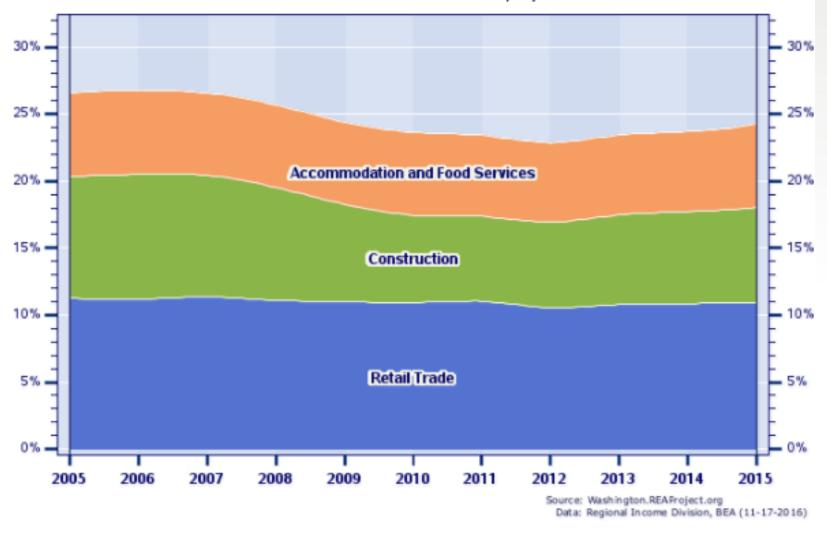




ADVENTUROUS



Clark County Gaining Industries Cumulative Share as a Percent of Total Employment: 2005-2015



ADVENTUROUS

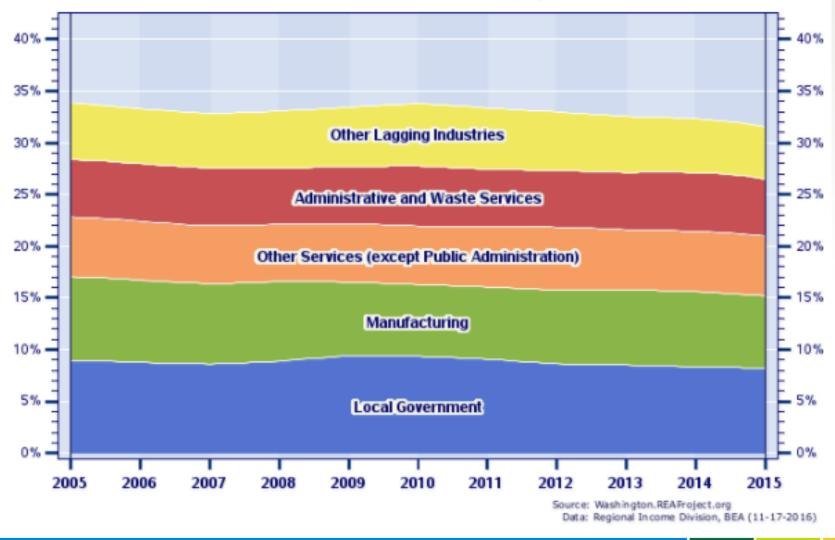
INVITING

COLLABORATIVE



Clark County Lagging Industries

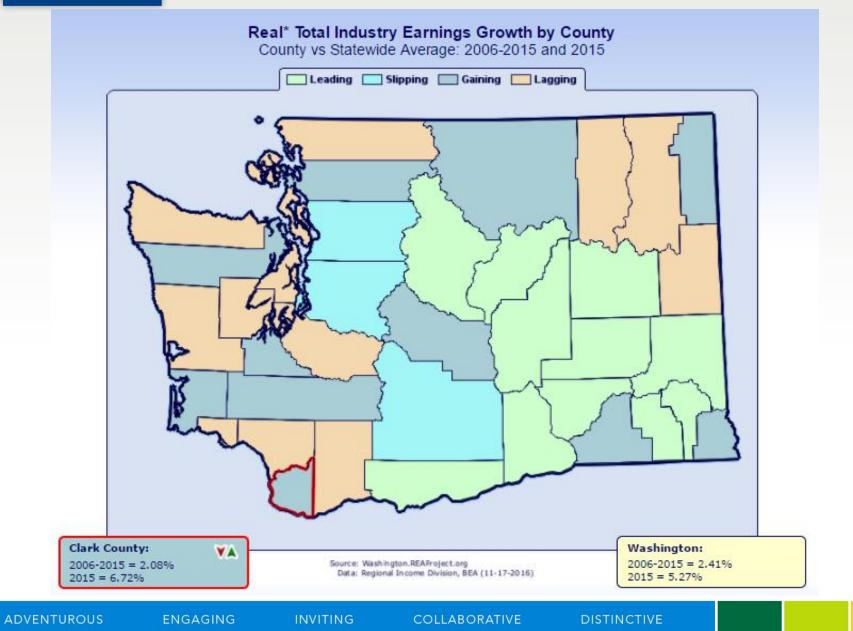
Cumulative Share as a Percent of Total Employment: 2005-2015



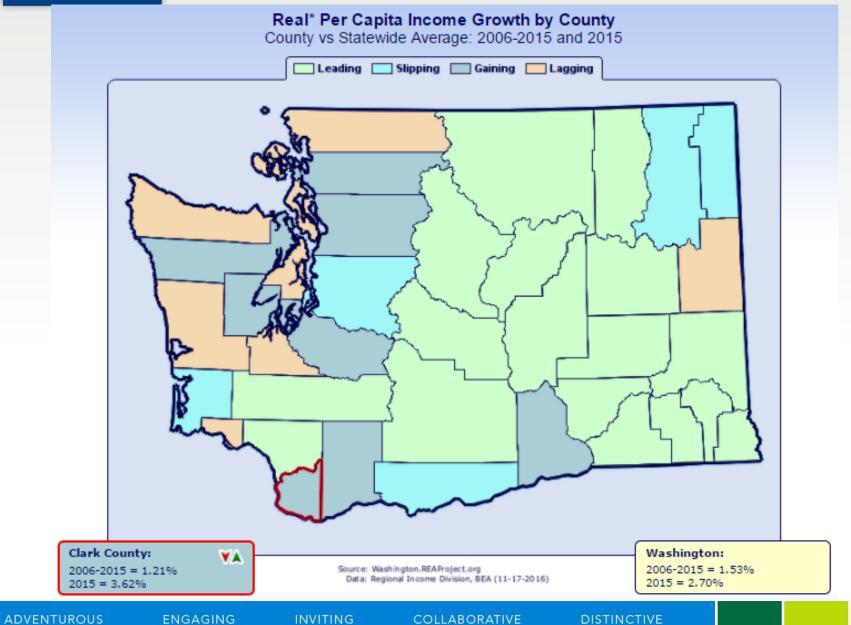
ADVENTUROUS

INVITING



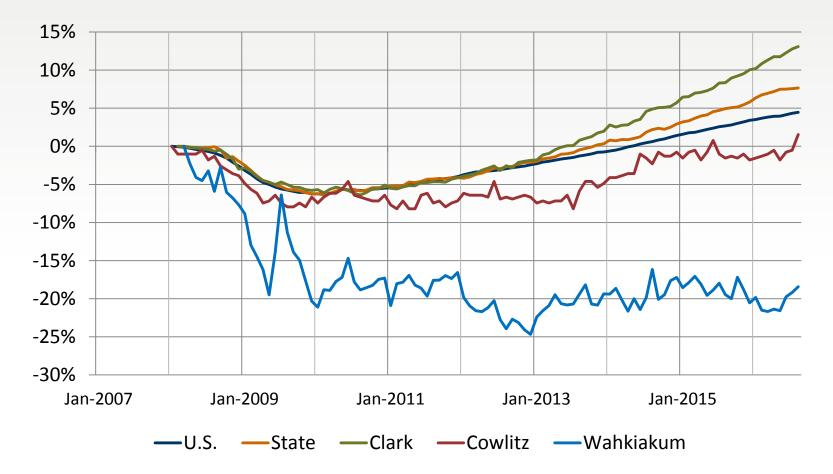








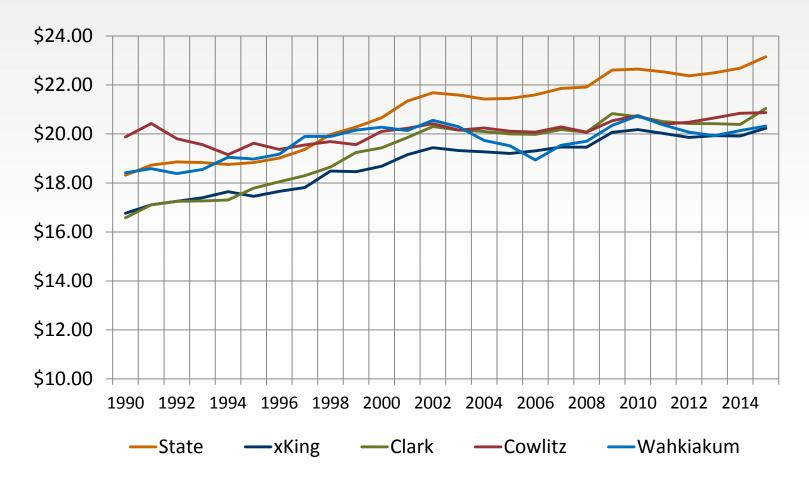
Percent change in jobs from before the recession



Source: Employment Security Department/LMPA; Bureau of Labor Statistics



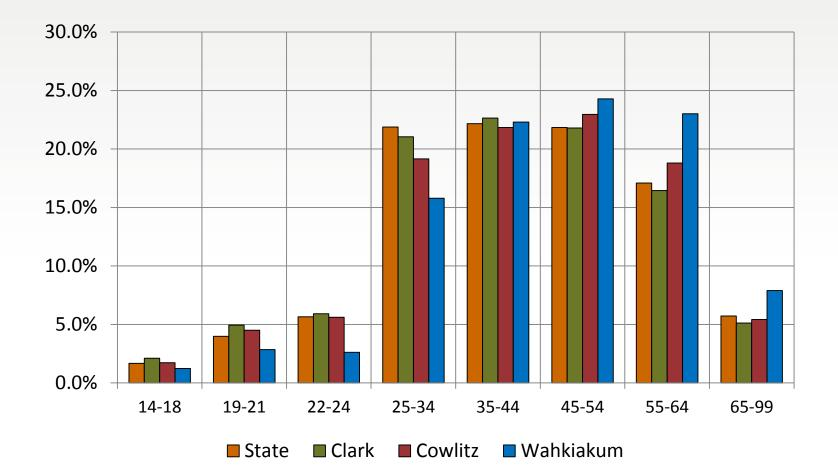
Median hourly wage



Source: Employment Security Department/LMPA, Wage File



Age of workforce, 2015

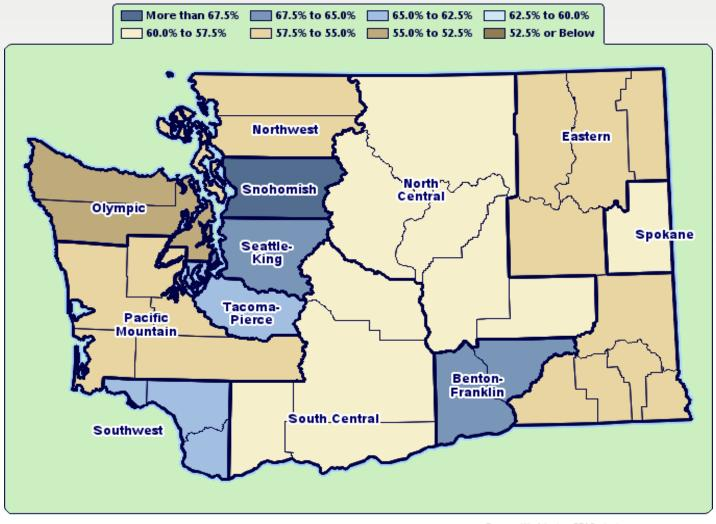


Source: Local Employment Dynamics (LED)

|--|



Earned Income as a Percent of Total Income



Source: Washington.REAProject.org Data: Regional Income Division, BEA (11-17-2016)

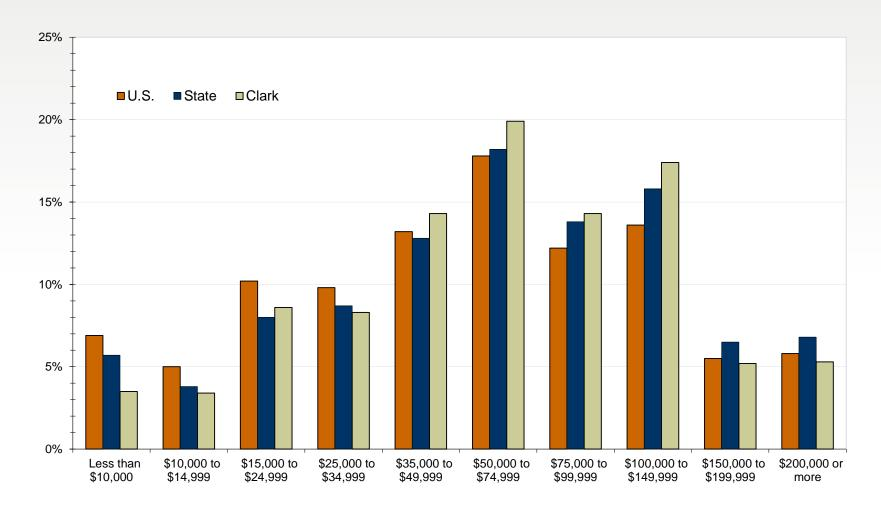
ADVENTUROUS

INVITING

COLLABORATIVE



Percentage of Households by Income Range, 2015



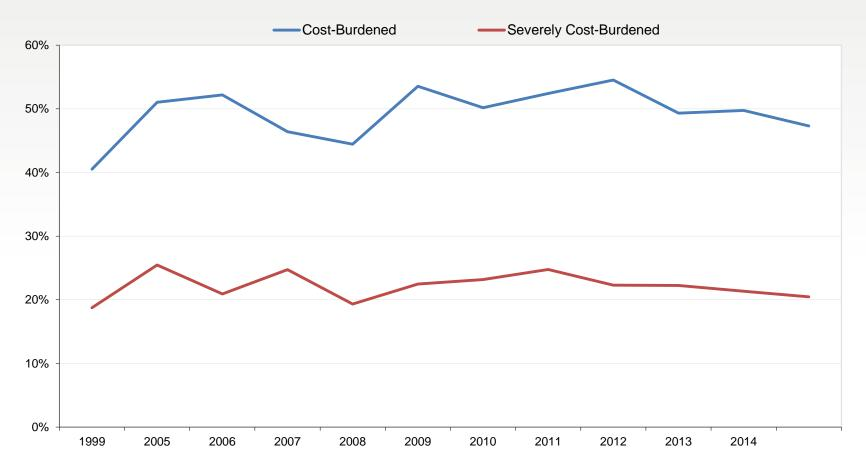
ADVENTUROUS

INVITING

COLLABORATIVE



Cost-Burdened Rental Households



ADVENTUROUS

INVITING

COLLABORATIVE



Thinking about

STRUCTURAL / CYCLICAL CHANGE & UNBUNDLING EMPLOYMENT

ADVENTUROUS

INVITING

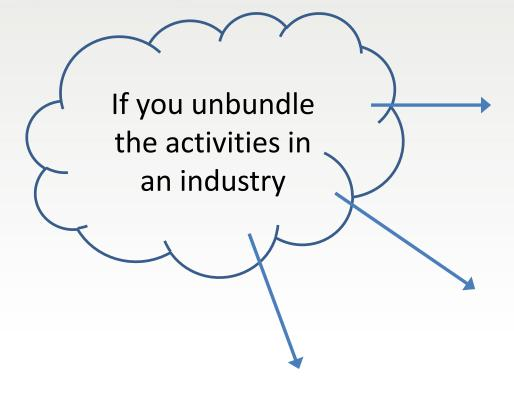
COLLABORATIVE



Structural Changes

- We have exited / are exiting the "recovery" and are starting to enter expansion
 - But things are not the same
 - Structural change versus reversion to the mean
- Technology currently favors cities
- Trade and innovation favor certain firms and individuals (the gains to trade and innovation are not distributed equally)
 - Some say income inequality is a defining topic...?
- Productivity and efficiency > outsourcing
 - Manufacturing is growing but jobs are not in alignment





The opportunity to use automation in specific areas become more clear **A Theory**

The value of different jobs becomes visible

Tasks (jobs) can be relocated to where they make the most sense... and supply chains evolve

"The World is Flat" ?



If you unbundle the activities in an industry

The value of different jobs becomes visible

Tasks (jobs) can be relocated to where they make the most sense... and supply chains evolve

The opportunity to use automation in specific areas become more clear

- Some low value jobs are lost due to automation & some get reconfigured and go overseas
 - Things feel tenuous to many workers
- High value jobs may be collocated to take advantage of knowledge spillovers
 - Increasing inequality in economic activity (by place and \$)
- Supply chains become much more complex fitting in between the various (unbundled) segments



Key Points

- Continued growth (slow but faster than US)
 - May look different in non metro
- Significant factors to watch
 - Local
 - Regional
 - National
 - International
 - Everything?
- Question how much of the uncertainty is "priced in"
- The nature of work and compensation will accelerate in its change

Active Minds Changing Lives



The Age of Uncertainty maybe... maybe not

June 15, 2017

James McCafferty Center for Economic and Business Research Western Washington University

ADVENTUROUS

INVITING

COLLABORATIVE

SW Washington STEM Network

Supporting & Promoting STEM Education throughout SW WA