

Title	Reaching Washington's Educational Attainment Goals
Staff Lead	Rachelle Sharpe
Position	Deputy Executive Director
Email	rachelles@wsac.wa.gov
Phone	360.753.7872
Synopsis	In the 2019-21 Strategic Action Plan, the Student Achievement Council will highlight initiatives, programs, and investments that can help Washington reach our educational attainment goals. In the May meeting, Council members will review the state's current level of progress, and identify the primary challenge areas that must be addressed.
Guiding Questions	What primary challenges must the state address to reach our educational attainment goals?
Possible Council Action	<ul><li>☐ Information/Discussion</li><li>☐ Approve/Adopt</li><li>☐ Other</li></ul>
Documents and Attachments	<ul> <li>□ Brief/Report</li> <li>☑ PowerPoint</li> <li>□ Third-party materials</li> <li>□ Other</li> </ul>





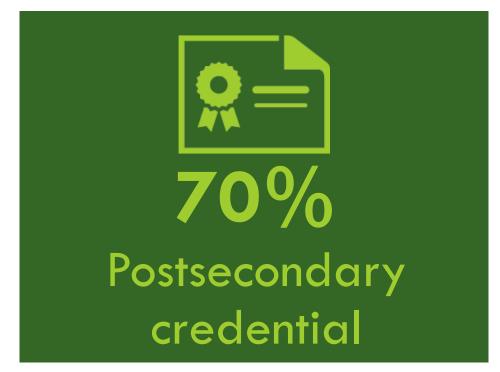


# Reaching the Roadmap Goals – 2019-21 Strategic Action Plan

Rachelle Sharpe, Deputy Executive Director







90%

**52%** 

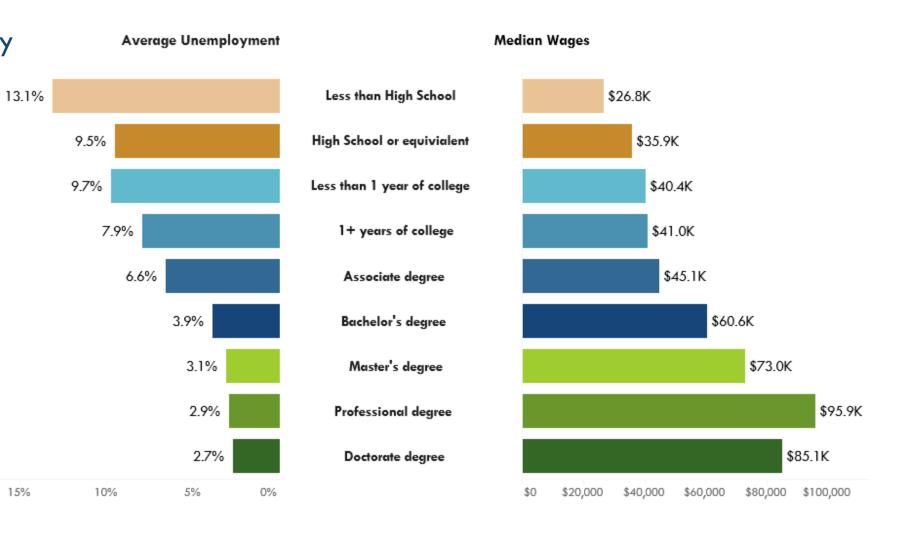
Washington population ages 25-44

### **BOLD STRATEGIES ARE NEEDED**

 Employers need a highly skilled workforce to remain competitive.

 Our residents are not earning the needed credentials – and there are gaps at every educational level

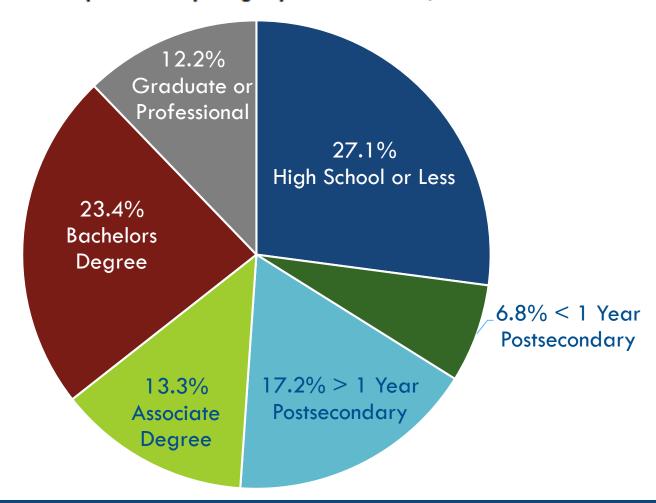
 Employers find talent elsewhere and our residents are not competitive for livingwage jobs



### **BOLD STRATEGIES ARE NEEDED**

- Employers need a highly skilled workforce to remain competitive.
- Our residents are not earning the needed credentials – and there are gaps at every educational level
- Employers find talent elsewhere and our residents are not competitive for livingwage jobs

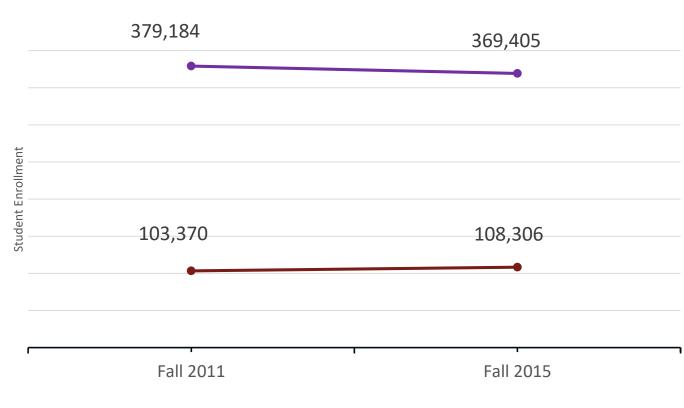
#### Total Projected Job Openings by Education Level, 2020-2025



### **BOLD STRATEGIES ARE NEEDED**

- Employers need a highly skilled workforce to remain competitive.
- Our residents are not earning the needed credentials – and there are gaps at every educational level
- Employers find talent elsewhere and our residents are not competitive for livingwage jobs

Postsecondary Enrollment and Awards



Roadmap Dashboard: www.wsac.wa.gov/roadmap/overview

Postsecondary Enrollment Postsecondary Awards

## COUNCIL STRATEGIC ACTION PLAN 2019-21



Washington Student Achievement Council

#### Address system barriers for underserved students

 Provide support for underrepresented students throughout their academic career

## **Key Challenge Areas**

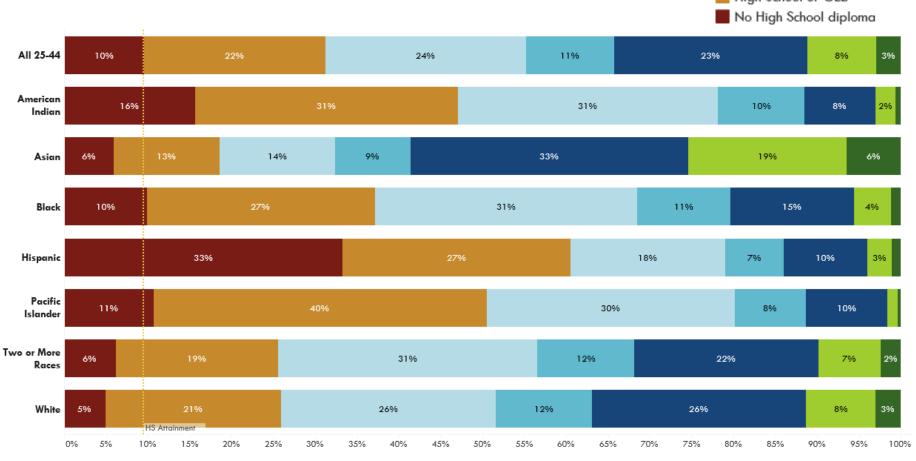
Close Opportunity Gaps



#### STARK GAPS REMAIN FOR POPULATIONS OF COLOR

Doctor/Professional
Master's
Bachelor's
Associate
Some college
High School or GED
No High School diplom

- Factors influencing the opportunity gaps are many and complex
- Gaps are exacerbated among low-income populations
- Statewide efforts can address equity disparity, including supporting collective efforts in a community



## **Key Challenge Areas**

- Address system barriers for underserved students
- Provide support for underrepresented students throughout their academic career

Close Opportunity Gaps Support Regional Leaders

- Address regional workforce shortages
- Engage and support communities



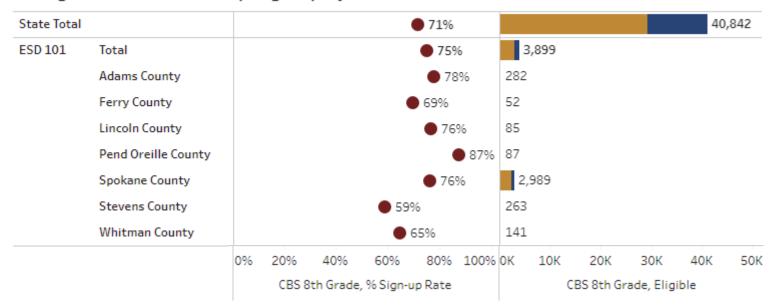
#### NORTHEASTERN WA ATTAINMENT LEVELS VARY

State Total		4%	6%	21%	23%	10%	24%	12%
ESD 101	Total	2%	5%	24%	28%	12%	19%	10%
	Whitman County	1%	3%	11%	16%	9%	31%	29%
	Lincoln County	1%	4%	36%	20%	13%	16%	9%
	Spokane County	2%	5%	24%	29%	12%	19%	9%
	Stevens County	2%	6%	36%	25%	13%	12%	6%
	Ferry County	2%	13%	30%	22%	13%	14%	6%
	Adams County	26%	8%	28%	17%	7%	9%	4%
	Pend Oreille County	2%	10%	30%	30%	11%	13%	4%

- Attainment in the region is slightly above the state average for associates degree holders.
- Median earnings increase in Spokane County by educational level from \$28,000 for high school graduates to \$46,000 for Bachelor's degree holders.

## LOCAL OUTREACH IS STRONG, YET STUDENTS MISSING THE OPPORTUNITY

#### College Bound Scholarship Sign-up by End of 8th Grade Year



- 717 students missed the opportunity to sign-up for College Bound in Spokane County.
- Students could have received nearly \$6 million in aid attending community colleges or almost \$13 million at a public four-year campuses.

## Key Challenge Areas

- Address system barriers for underserved students
- Provide support for underrepresented students throughout their academic career

Close Opportunity Gaps

Support Regional Leaders

- Address regional workforce shortages
- Engage and support communities

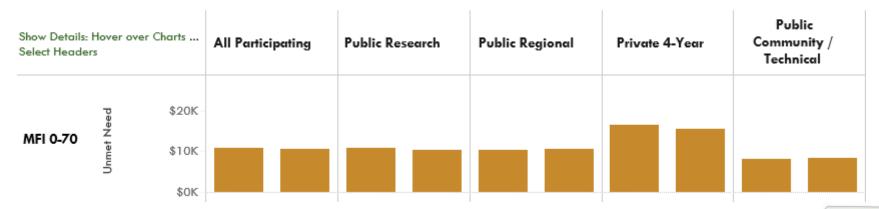
Affordable High Quality Pathways

- Provide multiple high quality pathways
- Improve accelerated learning options
- Address financing gaps

#### AFFORDABILITY GAPS REMAIN FOR LOW AND MIDDLE INCOME STUDENTS

#### Average Unmet Need for Full-Time, Full Year, Resident Undergraduates by MFI and Sector

Unmet need = need amount minus total financial aid award excluding loans and work.



- Students face financial constraints as the primary deterrent to completion.
- Dual credit programs are associated with high school completion and improves affordability.



## **Key Challenge Areas**

- Address system barriers for underserved students
- Provide support for underrepresented students throughout their academic career

Close Opportunity Gaps Support Regional Leaders

- Address regional workforce shortages
- Engage and support communities

Reconnect
Adult
Learners

Affordable High Quality Pathways

- Provide multiple high quality pathways
- Improve accelerated learning options
- Address financing gaps

- Recruit and support adult learners
- Target former students

#### 2017 SAP: DEVELOP A STATEWIDE ADULT REENGAGEMENT FRAMEWORK

There is no statewide system to build awareness among adults and support their reconnection to training opportunities.

1.7 million not enrolled

390,000 have some college

**270,000** one year of credit



#### System

- Stale credits
- Credit acceptance
- Aid timeframe limits
- Access to records

#### Individual

- Family & work obligations
- Remediation
- Veterans transitions
- Negative experiences

